

# Compliance with infection prevention practice and associated Factors among health Professionals in public hospitals of Kembata Tembaro Zone, South Ethiopia

# By Tesfalidet Markos Hadero (BSC)

ThesisSubmitted to Jimma University Institute of Health Faculty of Public

Health, Department of Health Policy and Management for the Partial Fulfillment
for the Requirement for Master of Public Health in Health Service Management

(MPH-HSM)

June ,2019

Jimma University

# Compliance with infection prevention practice and associated factors among health Professionals in public hospitals of KembataTembaro Zone, south Ethiopia

# Advisors:-

- 1. ShimelesOlolo (MPH, Associate professor)
- 2. MulunehGetachew (MPH)

June, 2019

Jimma, Ethiopia

#### **Abstract**

Background Infection in hospitals and other healthcare settings is a problem for health services around the world and main public health problemwhich causes major health risks that leads to morbidity, mortality and cost. The possibility of transmitting infections in health care setting is higher if essential infection prevention control practices are not accomplished. Despite a significant improvement in facility of health institutions and in the number and kind of health task forces in Ethiopia particularly in the last two decades, reports showed that there is still high burden of Hospital acquired infections on the other hand, except for some few studies on compliance very limited evidences are available with regard to the level of compliance of professionals with infection prevention practice and associated factors in the country in general and in the study area in particular.

**Objective**: To assess compliance with infection prevention practice among health professionals and associated factors in public hospitals in KembataTembaro Zone, SNNP Regional state.

Methods: Institution based cross-sectional study was conducted from march 10 -April 20/2019 in all public hospitals of KembataTembaro Zone, SNNP Regional state, a total of 399 health care professionals were taken from respective hospitals byproportional allocation to size of number of professional hospitals. The data collection procedure was employed using quantitative and qualitative method. In quantitative method interviewer administered structured questionnaire was used, whereas for qualitative part FGD guide was used. Data entry was made using the Epidata 3.1 software. Then the data were exported to SPSS statistical package version 20 for analysis. Bivariate logistic analysis was carried out to identify variables that are associated with compliance of health professionals towards infection prevention practice. Those variables in bivariate logistic analysis whose p value is less than 0.25 are included in multiple logistic regressions. Adjusted odds ratios (AOR) with corresponding 95% confidence interval (CI) were used to quantify the strength of association and p-value  $\leq 0.05$  was used to declare statistical significance. Ethical clearance was obtained from Jimma University Institute of Health Institutional Review Board

Result A total of 391 health professions were participated yielding the response rate of 97.9%. The findings showed that, among 391 health professions, 280(71.6%) respondents were knowledgeable on infection prevention and 57.8% are compliant towards infection prevention. The overall reported hand hygiene practice was 69.8.Report on injection and sharp segregation practice shows that346(88.5%) respondents were practicing safe injection and 306(78.6%) health professions were using safety box for sharp waste segregation. Sex, Marital status, profession, Knowledge on IP and Attending training programs on IP were found to be significantly associated with infection prevention practice at P-value <0.05.From qualitative data, high professionals turnover, heavy patient load and perceived understaffing, frustration with follow up from hospitals, and negligence of health professionals were classified as barriers. Government commitments to hospitals infection prevention, frequency and decentralized trainings on infection prevention, staff knowledge about infection prevention, support from NGOs were facilitators for safe infection prevention practice.

**Conclusion** Compliance with IPP among the health professionals is low in sharp waste segregation and PPE utilization.

**Recommendation** the study finding suggests hospitals a need for improvement in the supply of materials for IP and Sharp Waste should be segregated and disposed per standard.

Key words: infection prevention, health professionals, compliance.

# Acknowledgment

I am very grateful to my advisors Mr. Shimeles Ololo (MPH, Associate professor) and Mr. Muluneh Getachew (MPH) for their unreserved guidance and constructive suggestion throughout my work.

I would like to thank the Jimma University Faculty of Public Health as well as Department of Health Policy and Management for their unlimited supports.

My acknowledgement also goes to my beloved family especially for my brothers for their tireless support and encouragement throughout the years of my study. Last but not least, I take this opportunity to extend my thanks to all of the study participants for their willingness to participate and the respective hospital managers for their cooperation.

# **Table of Content**

Contents	Page
Abstract	1
Acknowledgment	
Table of Content	
List of tables	V
List of figures	VI
Chapter One: Introduction	1
1.1. Background	1
1.2. Statement of the problem	2
1.3 Significant of the study	5
Chapter Two: Literature Review	6
2.2. Factors associated with infection prevention practice	7
Chapter Three: Objectives	10
3.1. General objective	10
3.2. Specific objectives	10
Chapter Four: Methods and Materials	11
4.1. Study area and period	11
4.2. Study design	11
4.3. Populations	11
4.3.1. Source population	11
4.3.2. Study population	11
4.3.3 Inclusion and exclusion criteria	11
4.4. Sampling size and sampling technique	12
4.4.1. Sample size determination	12
4.4.2. Sampling technique	13
4.5. Data collection Tools and procedures	14
4.5.1. Data collection instruments	14
4.5.2. Personnel	14
4.5.3. Data collection methods	14
4.6. Variables	15
4.6.1 Dependent variables	15
4.6.2 Independent variables	15
4.7 Operational definitions	15
4.8 Data processing and analysis	16

4.9. Data quality management	17
4.10 Ethical consideration	17
4.11 Dissemination plan	17
Chapter Five: Results	18
5.1 Socio Demographic Characteristics of Respondents	18
5.2 Health Facility related variables.	19
5.3 Knowledge of health professionals on infection prevention and control	19
5.4 Major Infection Prevention and Control Practices	22
5.4.1. Hand Hygiene Practices	22
5.4.2. Personal Protective Equipment use	23
5.4.3. Safe Injection Practice	24
5.4.4 Sharp waste segregation practice	25
5.5 Observation assessment result	26
5.6 Compliance of health professionals with infection prevention practice	28
5.7. Predicators on the compliance towards infection prevention practice	29
Chapter Six: - Discussion	33
6.1. Limitation of the study	35
CHAPTER SEVEN:-CONCLUSIONS AND RECOMMENDATIONS	36
7.1. CONCLUSION	36
7.2. RECOMMENDATION	36
References	38
Annexes	40
Questionnaire	40
Focus Group Discussion Guideline	56
Observation checklist	50

# List of tables

Table 1 Socio-demographic characteristics of health professionals in public hospitals of
kembata tembaro zone, South Ethiopia, April 2019
Table 2 facility based variables on infection prevention practice of public hospitals, Kembata
Tembaro zone, SNNP regional state, Ethiopia, 2019
Table 3 Health professionals knowledge regarding infection prevention practice in public
hospitals of Kembata Tembaro Zone, South Ethiopia, April 2019 (n = 391)20
Table 4 Hand hygiene practices of health professionals in public hospitals, Kembata Tembaro
zone, SNNP regional state, Ethiopia, 2019.
Table 5 Major reasons for poor hand hygiene of health professionals in public hospitals,
Kembata Tembaro zone, SNNP regional state, Ethiopia, 2019.
Table 6: Personal protective equipment utilization of health professionals in public hospitals
of Kembata Tembaro zone SNNP, regional state, Ethiopia, 201923
Table 7: Safe injection practice of health professionals in public hospitals of Kembata
Tembaro zone SNNP, regional state, Ethiopia, 201924
Table 8: Major causes for sharp injuries among health professionals in public hospitals of
Kembata Tembaro zone SNNP, regional state, Ethiopia, 2019
Table 9 Hand hygiene and Personal protective equipment utilization of health professionals in
public hospitals of Kembata Tembaro zone SNNP, regional state, Ethiopia, 201927
Table 10: Safe injection practice of health professionals in public hospitals of Kembata
Tembaro zone SNNP, regional state, Ethiopia, 2019
Table 11 compliance among Health professionals regarding infection prevention practice in
public hospitals of Kembata Tembaro Zone, South Ethiopia, April 2019 (n = 391)28
Table 12 final predictors of compliance towards infection prevention practice among health
professionals in public hospitals of Kembata Tembaro, SNNPR, South Ethiopia April 2019
30

# List of figures

Figure 1: Conceptual framework on compliance of health professionals towards infection
prevention practices developed after reviewing different literatures on factors associated with
infection prevention practice9
Figure 2 Health professionals knowledge on infection prevention and control in public
hospitals of Kembata Tembaro Zone, southern Ethiopia April 2019
Figure 3 Sharps collection and disposal materials used among health professionals in public
hospitals of Kembata Tembaro Zone SNNP Regional State, South Ethiopia, 2019
(n=391)26
Figure 4 Health professionals compliance towards infection prevention practice in public
hospitals of Kembata Tembaro Zone, southern Ethiopia April 2019

#### List of abbreviation

AD Auto Disposable (syringe)

AIDS Acquired Immune Deficiency Syndrome

ARHB Amhara Regional Health Bureau
CASH Clean and Safe Health Facilities

CDC Center for Disease Control and Prevention

HAPCO HIV/AIDS Prevention and Control Organization

HAI Hospital Acquired Infections

HBV Hepatitis B Virus

HCAIs Health Care-Associated Infections

HCV Hepatitis C Virus

HCWs Health Care Workers

HH Hand Hygiene

HICPAC Hospital Infection Control Practices Advisory Committee

HIV Human Immunodeficiency Virus

HP Health ProfessionIC Infection control

IP Infection Prevention

IPP Infection Prevention Practice

IPC Infection Prevention and Control

MCH Maternal and Child Health

NGOs Non Governmental Organizations

PEP Post Exposure Prophylaxis

PPE Personal Protective Equipment

SPSS Statistical Package for Social Science

UP Universal Precautions

WHO World Health Organization

# **Chapter One: Introduction**

#### 1.1. Background

According to WHO, Infection Prevention can be defined as actions practiced by health professionals in healthcare facilities to decrease transmission and acquisition of infectious agents. Infection control measures are based on how an infectious agent is transmitted and include standard, contact, droplet, and airborne precautions. Transmission of infections in health care facilities can be prevented and controlled through the application of basic infection control precautions which can be grouped into standard precautions, which must be applied to all patients at all times, regardless of diagnosis or infectious status, and additional (transmission-based) precautions which are specific to modes of transmission (airborne, droplet and contact)[1]

Infection prevention largely depends on placing barriers between a susceptible host (person lacking effective natural or acquired protection) and the microorganisms. Protective barriers are physical, mechanical or chemical processes that help prevent the spread of infectious microorganisms from: Person to person (patient, healthcare client or health worker); and/or Equipment, instruments and environmental surfaces to people[2].

Infection prevention in a healthcare setting requires a comprehensive and coordinated program designed to prevent and control Healthcare-Associated Infections (HACIs). Most HACIs are preventable through simple and effective strategies[3]

HCAIs are infections that were not present or incubating at the time of admission and are received by the patient during the course of care in a hospital or any other health care facility[4]. Nosocomial (hospital-acquired) infections are an important focus of infection prevention in all countries, but in developing countries they are a major cause of preventable disease and death[5].

Many different bacteria, viruses, fungi and parasites may cause nosocomial infections. Infections may be caused by a microorganism acquired from another person in the hospital (cross-infection) or may be caused by the patient's own flora (endogenous infection). Some organisms may be acquired from an inanimate object or substances recently contaminated from another human source (environmental infection)[2]

Major factors influencing the development of nosocomial infections are: microbial agent, patient susceptibility, environmental factors and bacterial resistance. A very limited number of studies from developing countries assessed HCAI risk factors by multivariate analysis. The most frequently identified were prolonged length of stay, surgery, intravascular and urinary catheters, and sedative medication[6].

Establishing an infection prevention program with the aim of stopping the transmission of infectious agents is the only way to reduce the occurrence of hospital acquired infections and demonstrates a hospitals commitment to the well-being of patients and staff by minimizing the likelihood of hospital infection and assuring a clean and safe environment. Moreover, hospitals must ensure that the safety of employees, patients and visitors is upheld by preventing the acquisition and transmission of infections. The prevalence of infectious diseases such as tuberculosis, human immunodeficiency virus (HIV), hepatitis B (HBV) and Hepatitis C (HCV) and other infectious diseases in Ethiopia initiates the urgency for hospitals to implement a comprehensive infection prevention program which includes: effective management, staff engagement and involvement, provision of necessary equipment, supplies, monitoring and surveillance, and training. Successful implementation of an infection prevention program requires operational infection prevention action plan to be implemented at hospital level[5,8,9].

It is understood that HAIs in developing countries has been reported to be higher. This is due to lower infrastructure with limited number of staff which is aggravated by insufficient compliance with infection prevention and control activities. It is critical to adhere with standard infection prevention and control activities to avoid spread of infection among both patient and health care providers. It is also fundamental for quality care.

#### 1.2. Statement of the problem

Infection in hospitals and other healthcare settings is a problem for health services around the world and main public health problem which is getting considerable attention and the problems related to this is very serious, which causes major health risks that leads to morbidity, mortality and cost[9]. According to WHO an average of 8.7% of hospital patients had nosocomial infections. Over 1.4 million people world- wide suffer from infectious complications acquired in hospital majority of this is reported from developing regions[2]

The increased length of stay for infected patients is the greatest contributor to cost. Studies showed that the overall increase in the duration of hospitalization for patients with surgical wound infections was 8.2 days, ranging from 3 days for gynecology to 9.9 for general surgery and 19.8 for orthopedic surgery. Prolonged stay not only increases direct costs to patients or payers but also indirect costs due to lost work. The increased use of drugs, the need for isolation, and the use of additional laboratory and other diagnostic studies also contribute to costs[10]

The possibility of transmitting infections in health care setting is higher if essential IPC practices are not accomplished and the underlined factors which increase HCAIs are low knowledge and practices towards infection prevention[2].

According to WHO, Nosocomial infections happen universally and affect both developed and developing countries. Infections acquired in health care settings are among the main causes of death and increased morbidity among hospitalized patients. They are a significant burden both for the patient and for public health[2]..

The burden of health-care-associated infection in developing countries is high. Prevalence of health-care-associated infection is much higher than proportions reported from Europe and the USA. The overall health-care-associated infection density in adult intensive-care units was 47.9 per 1000 patient-daysAlthough a well-established data were not available regarding the burden of HAIs in Africa, a systematic review done in the region revealed that its magnitude would be much higher than in the developed nations[1].

In the resource constrained setting like many hospitals in Ethiopia, it is difficult to control the infection rates of patients acquiring hospital acquired infection and exposure of the health care workers to such infections. Materials, human power, trainings, policies and guidelines are needed to promote infection prevention practices. People receiving health and medical care, whether in a hospital or clinic, are at risk of becoming infected unless precautions are taken to prevent infection. Nosocomial (hospital-acquired) infections are a significant problem throughout the world and are increasing. Hospital acquired infection rates range from as low as 1% in a few countries in Europe and the Americas to more than 40% in parts of Asia, Latin America and sub-Saharan Africa [5].

Sever financial constraints, inadequate staffing, overcrowding in Hospitals, inadequate medical and medicine resources and lack of persuasion of the cost effectiveness of infection control create difficulties for the effective implementation of basic infection control program on health facilities[11]

In Africa, literature review shows that hospital-wide prevalence of HAI varies between 2.5% and 14.8%. This is due to different reasons like knowledge gap of the providers, resource limitation, negligence of the providers [12].

Study from Zambia shows that, high compliance of health professionals with infection prevention practice was associated with inclusion of Guidelines in the Curricular, high knowledge of infection prevention/ hospital acquired infections, positive attitude towards infection prevention and availability of materials for infection prevention. The study further reviewed revealed varied levels of compliance on different components of infection prevention[13]

The same is true in Ethiopia that the study conducted on this topic among HCWs in public health facilities in south west only 53.7% of the respondents found to be knowledgeable about infection prevention[14] and other study done atGondar University Comprehensive Specialized Hospital, Northwest Ethiopia shows that only 12% of health professionals were compliant with infection prevention[15].

In keeping with one of the main goals, which is to improve and maintain the quality of health care delivered to the population the health sector of Ethiopia has introduced sector —wide CASH initiative by Accreditation, Licensing, Monitoring and Capacity Building, it is also part of the Ministry's strategy for providing safe, effective and efficient quality health services. Since it is well recognized that poor infection prevention and control practices result in patient dissatisfaction, increases patient stay and overall costs including litigation., planners, evaluators, managers and Health care workers should not ignore this life threatening situation[16]

According to assessment of infection prevention and patient safety commodities in Ethiopia there is an inconsistent supply of vital IPPS commodities in health facilities in Ethiopia.[3].Despite a significant improvement in facility of health institutions and in the number and kind of health task forces in Ethiopia particularly in the last two decades reports

showed that there is still high burden of HAIs. On the other hand, except for some few studies on compliance, very limited evidences are available with regard to the level of compliance of professionals with infection prevention practice and associated factors in the country in general and in the study area in particular.

# 1.3 Significant of the study

The potential for the transmission of infections in the health care setting is high. Both those receiving and providing care in a hospital are at risk of acquiring and transmitting infections through exposure to blood, body fluids or contaminated materials. Implementing effective infection prevention and control program will help to improve the quality of hospital services in turn to implement effective infection prevention program managers as well as implementers of the program should be clear of level of compliance and its associated factors.

On top of these, unless IPP measures are in practice health care facilities can be the source of infection. In countries with limited resource, it is important to develop the health care workers knowledge and practices to IPP. Therefore, this study assessed the Compliance of health professionals to infection prevention and identified associated factors. The result of this study could be used by the hospitals' management and evaluators in planning and targeting appropriate evidence- based measures to improve practice to IPP among health professionals. So it would have a significant input in identifying and improving the pattern of IPC at the hospitals level in the study area and beyond.

# **Chapter Two: Literature Review**

Hospital acquired infections global estimates are not yet available, by integrating the data reported above from studies conducted in both developed and developing countries, it is clear that hundreds of millions of patients are affected by HAI every year around the world and that the burden of disease in low and middle income countries is much higher than in developed countries[17]. According to the available evidence, the impact of HAI implies prolonged hospital stay, long term disability and increased resistance of microorganisms to antimicrobials, massive additional financial burden for health systems, high costs for patients and their family, and unnecessary deaths Very few studies from developing countries assessed HAI impact and no report provided national estimates[11]

Study done at Bahir Dar shows that 54.2% of respondents had safe practice and 45.8% of them had unsafe practice during the assessment. Only 8.8% of respondents practice hand hygiene according to recommendations and the overall practice of PPE was 35.6%[18]

Study done in Addis Ababa on knowledge and practice of health professionals towards tuberculosis infection control indicate that 64% of health professionals follow standard guidelines, 50.2% use respiratory personal protective while only 21.3% of respondent had surgical mask for tuberculosis [19]

Study conducted on hand hygiene practice of health professionals at Ghana Korle BU teaching Hospital indicate that the practice was 15% among doctors and 16.2% among nurses and the basic facilities were limited in all service provision center [20]

Research conducted at Trinidad Tobago regional Hospitals to assess attitude, knowledge and practice of health professionals revealed that only 44% of participants had good practice to prevent Hospital acquired infections[21]The American International Health Alliance (AIHA) conducted surveys of 50 hospitals in America, 74% the surveyed hospitals reported Nosocomial Infections as an important problem. All hospitals reported functioning infection control committees which were staffed appropriately for the most part. Eighty eight percent of the institutions conducted surveillance for Nosocomial Infections and 78% of institutions performing surgery conducted wound infection surveillance. Nearly all hospitals practiced "standard precautions" related to needles and gloves. Eleven hospitals reported cases of hepatitis B or C in employees during the past two years. Infection control guidelines or

protocols for nursing were used in 82% of the reporting hospitals and formal infection control (IC) protocols were in place in 75% of the reporting hospitals. Overall, infection control had been accepted[22]

WHO suggests several basics of infection prevention and control practices. However, only a few of the national guidelines and directives provide a legally necessary framework for the [IPP] infrastructure and training needs to be implemented in healthcare institutions of their respective countries[23].

Resource limitation makes it difficult to control the infection rates and exposure of patients and health service providers to health care—associated infections. Accordingly, materials, human resources, training, policies, and guidelines are needed to promote appropriate infection prevention and patient safety practices[7].

#### 2.2. Factors associated with infection prevention practice

Study conducted in India on barriers and facilitators to infection control show that, Heavy patient work load, Perceived understaffing, Uncomfortable with PPE and frequency of IC training categorize as barriers and ample IC supplies, institution climate of prioritize IC, staff knowledge and integration of IC committee with clinical care were categorized as facilitators for IC practices[24]

Studies conducted in India to assess the knowledge of infection control practice among intensive care unit nurses show that the overall awareness was good in 37% of the nurses, average in 40% and below average in 18%. Only 5% of the nurses had excellent knowledge. More experienced nurses had good Knowledge of infection control practices. It also revealed that knowledge of nurses towards infection prevention practice was associated with experience they have nurses who have >8 years of experience had good knowledge of infection control practice only 6% of nurses who have, 5 years of experience have excellent knowledge[25].

Other study conducted in India Dow university of Health Science show that The level of knowledge about and compliance with infection control measures was poor among the study subjects. Attributable reasons could be inadequate training for infection control measures, inadequate supply of personal protective equipment. and standard use of face mask, gloves, eyewear, and protective clothing as standard infection control measures was practiced only by two subjects from total enrolled of 245 subjects[26]

Study from Nigeria state that there was no statistically significant difference in the practice of standard precaution among the male providers compared to females, age of health workers, years of experience on the job, and marital status. Awareness of National policy on injection safety was not statistically significantly associated with practice of universal precaution among healthcare providers. Similarly, recent training in infection control practices was not significantly associated with the practice of universal precaution[27]

Other interventional study in Nigeria revealed that training had an effect on infection risk reduction and a significant difference in the mean perception score of infection control between the experimental and control groups[28]

Study in south east of Ethiopia show that sex, profession, service year, availability of water for hand washing in the healthcare worker's ward or department, the presence of an infection prevention committee, availability of infection prevention guidelines, and ever having taken taking training on infection prevention were factors which were significantly associated with healthcare workers' infection prevention practice. Those healthcare workers who have served for >10 years were about 3.41 times more likely compliant with infection prevention than those whose service years <5 years [14]

In addition research conducted at Debre Markos referral hospital North West Ethiopia indicates that healthcare professionals who had good practice for infection prevention activities were found to be 57.3%. Work experience of above ten years had the highest odds of attaining infection prevention practice/activities than those who had work experience of fewer than five years [4]

The current experience of Ethiopian hospitals lends itself to a high risk of infection for all patient, patient families and hospital staff alike. The problem that exist include lack of consistent running water for use in patient care and hospital sanitation, lack of basic essential items needed for infection prevention and lack of surveillance and monitoring system for infection. Findings from the studies also revealed that the observed HAI infections are more of systemic infection than localized wound or soft tissue infection[29]

Study in Addis Ababa, capital of Ethiopia shows that health professionals infection prevention practice was significantly associated with experience, Training, Educational level and knowledge of health professional[30].

Studies in Bahirdar city administration shows that there is no significant difference in practicing infection prevention among different level health professionals [18]. Other analysis of studies from Amhara region showed that, nurses were 2.09 times more likely to practice infection control practice compared to physicians with The result showed that other professions like the health officer and Health assistants were 69% less likely to practice infection control compared to physicians with [12]

Study at MizanAman General Hospital show that Among 135 health professionals 89 (65.6%) of them had ever participated in any training program about infection prevention/ standard precaution. All of the respondents know that contaminated needle and sharp materials could transmit disease causing agents. Some of the mentioned diseases were HIV (98.5%), hepatitis (HBV) (84.4%), hepatitis (HCV) (80.0%), tetanus (clostridium tetani) (57.8%), malaria (plasmodium) (17.0%), and tuberculosis (M.tuberculosis) (2.2%)[31]

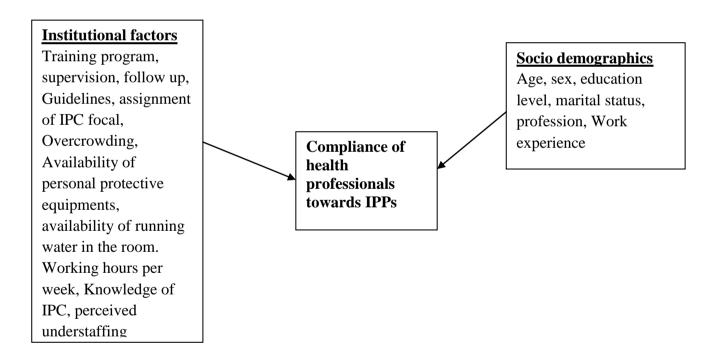


Figure 1: Conceptual framework on compliance of health professionals towards infection prevention practices developed after reviewing different literatures on factors associated with infection prevention practice.

# **Chapter Three: Objectives**

# 3.1. General objective

 To assess compliance with infection prevention practice and associated factors among health professionals in public hospitals of Kembata Tembaro Zone, SNNP Regional state in 2019

# 3.2. Specific objectives

- To assess compliance with infection prevention practices of health professionals in 2019.
- To identify factors associated with infection prevention practices by health professionals in 2019.

# **Chapter Four: Methods and Materials**

#### 4.1. Study area and period

The study was conducted in Kembata Tembaro Zone public hospitals, SNNP Regional state. From November 1-May 30/2019. Kembata Tembaro Zone is found at a distance of 315 km from Addis Ababa, capital of Ethiopia, and 105 km from Hawassa, capital of SNNP regional state. It has a total population of 920,012 who get health care service from one General hospital, three primary hospitals, 35 health centers, 160 health posts and private health facilities (three medium clinics, one primary clinic and eight pharmacy). It contains 8 districts and 2 town administrations with total of 908 health professionals of which 498 belongs to four public hospitals in the zone

#### 4.2. Study design

Facility based cross-sectional study design was employed using quantitative and qualitative data collection methods.

#### 4.3. Populations

#### 4.3.1. Source population

The source population was all health professionals who are working in the all Public hospitals (Durame General Hospital, Shinshicho primary Hospital, Mudula primary Hospital, Doyogena primary Hospital), found in Kembata Tembaro Zone, SNNP Regional State

# 4.3.2. Study population

For quantitative aspect selected health care professionals (doctors, Health officers, nurses, laboratory personnel, midwives and emergency surgery officers), who have direct contact with patients, body fluid, specimen and medical devices such as sharps including syringes, scalpels and lancet in the study area were included, for observation health professionals who are in selected service rooms during data collection was observed whereas for qualitative aspect for FGD purposefully selected health professionals.

#### 4.3.3 Inclusion and exclusion criteria

Exclusion criteria

 Health professionals who are not present due to different reasons (annual leave, sick leave, and training) during data collection period.

Inclusion

 Health care professionals (doctors, Health officers, nurses, laboratory personnel, midwives and emergency surgery officers...), who have direct contact with patients, body fluid, specimen and medical devices such as sharps including syringes, scalpels and lancet in the study area were included

#### 4.4. Sampling size and sampling technique

# 4.4.1. Sample size determination

The sample size for quantitative study was calculated using a single population proportion formula considering the following assumptions:-

-  $(Z_1$ -a/<sub>2</sub>) <sup>2</sup> = the reliability coefficient 95% (i.e. 1.96). by taking of proportion of 54% which is from study conducted at Bahir Dar regarding practice of health professionals on infection prevention control and it give maximum sample size So that , the findings would be more valid. Absolute precision (d) assumed to be 5%. Where N= 498.

$$n = (\underline{Z_1 - a/_2})^{2*} p (1-p)$$

d2

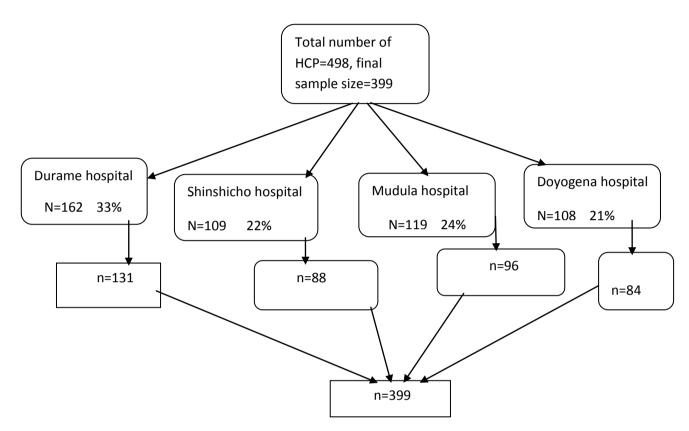
Where n= is sample size

and by adding 5% potential non-response rate, the final sample size for this study was 399.

For qualitative (FGD) aspect purposive selection was conducted considering their role in infection prevention and control program in respective hospitals and a total of four FGD were conducted for an average of 1-2 hours. Observation was conducted at all hospitals. For observation emergency, outpatient, laboratory, MCH, injection and dressing, hand hygiene was included meanwhile sharp waste segregation at the site of work in the study hospitals were focus of observation. A total of 80 procedures were observed in the hospitals.

#### 4.4.2. Sampling technique

The sample sizewas allocated using proportional allocation to size of number of professional in respective hospitals. The study subjects were selected using simple random sampling technique using computers generating random number based on the sampling frame.



For observation parte the researcher considered to include different days like Holy day, weekends, and market days to observe the procedures during one month data collection time 20 MCH procedures, 20 injections and dressings,20 hand hygiene practices, 20 personal protective equipment's practices as well as waste management of the hospitals was observed(5 procedures from each category were observed from respective hospital)

For qualitative aspect one FGD per hospital was conducted and professionals were selected purposefully from respective hospitals (Durame general Hospital=9 discussants, Shinshicho primary Hospital=11 discussants, Mudula primary Hospital=10 discussants, Doyogena primary Hospital=10 discussants).

# 4.5. Data collection Tools and procedures

#### 4.5.1. Data collection instruments

The data collection procedures were employed using quantitative and qualitative method. In quantitative method interviewer administered questionnaires which was adopted from study done in Bahir-Dar City Administration in 2014 on related topic and another literatures was used to collect data from the health professionals of the facilities [32]. Questionnaire is divided into four parts. The first part asks about socio-demographic of the respondents, second guideline and norms, third knowledge of the respondent and fourth practices to infection prevention of health professionals in the study health facilities. It was used to assess the status of infection prevention compliance and associated factors from the respondents of 399 health professionals selected randomly.

The qualitative method involves FGD and assesses factors affecting infection prevention practice of health professionals. The purpose of employing FGD was to get detail information, which might not be found during quantitative data collection. Participants were health professionals those who have better role and access to observe infection prevention practices and those directly or indirectly involved in the service provision process that were willing to share their ideas and knowledge. For qualitative aspect FGD guideline was used to facilitate the discussion on major components of infection prevention. FGD guideline was developed by principal investigator.

#### 4.5.2. Personnel

All data were collected by four health officers from health centers and one supervisor from district health office who is masters holder in general public health. Generally the process of the data collection was monitored by principal investigator.

#### 4.5.3. Data collection methods

For quantitative data Interviewer administered structured questionnaire and observation checklist were used. For qualitative aspect FGD guideline which is used to recall and guide major areas of infection prevention activates and procedures. Before proceeding into data collection data collectors were attended 2 day training about general aim of the study and role of them after that ethical procedures was followed at each step during the course of data collection and necessary resources were assured by principal investigator.

#### 4.6. Variables

#### 4.6.1 Dependent variables

Compliance of health professionals towards IPP

#### 4.6.2 Independent variables

- Sex
- Age
- Educational level
- Working hours per week
- profession
- Marital status
- Work experience
- IP training
- Availability of IP guideline
- Knowledge on IP

# **4.7 Operational definitions**

**Hand hygiene**- general term referring to any action of hand cleaning. Hand hygiene relates to the removal of visible soil and removal or killing of transient microorganisms from the hands. Hand hygiene may be accomplished using an alcohol-based hand rub or soap and running water[20]. Overall practice include five moment; before starting procedures, after procedures and contact with bodily fluids, after touching a patient, immediately after removing gloves and after touching patient's surroundings.

Compliance-refers to the extent that health care workers implement recommended strategies of standard precautions. In this study the healthcare professional's infection prevention practice was measured by ten items in which responses were made in a two option. To analyze the practice, similar procedures was followed a score of 1 was assigned for each acceptable or correct practice and 0 for unacceptable, hence the total score of infection prevention practice ranged from 0 to 10. Accordingly, healthcare workers compliance with infection prevention practice was classified into two categories: safe or compliant (if above the mean) and unsafe or not compliant Knowledge - In this study, knowledge refers to the awareness of basic concept of infection prevention:-Health professional's knowledge regarding infection prevention was measured by 10 'Yes or No' questions. A scoring system was used in which the respondents correct and incorrect answer asked for the questions was allocated "1" or "0" points respectively. Knowledge score

wassum up to give a total knowledge score for each health care professionals. The total knowledge score that was ranged from 0 to 10 was classified in to two categories of response. Knowledgeable if above the mean and not knowledgeable equal to or below the mean [14].

**Safe injection**- One that doesn't cause harm to the recipient, does not expose the provider to any avoidable risk, and does not result in waste that is dangerous to other people. **Personal Protective Equipment**- Refers to a variety of barriers used alone or in combination to protect mucous membrane airways, skin and clothing from contact with infectious agents. In this study PPE utilization according to the level of anticipated contamination when handling patient care that are visibly soiled or may have been in contact with blood or body fluids (glove, gown, mask and eye protection and covered shoe).

# 4.8 Data processing and analysis

All filled questionnaire were checked for completeness and consistency, and data entry was made using the Epidata 3.1 software. Then the data was exported to SPSS statistical package version 20 for analysis. Frequencies, proportion, and summary statistics were used to describe the study population in relation to relevant variables and presented in tables.

Bivariate logistic regression analysis was carried out to identify variables that are significantly associated with compliance with infection prevention practices of health professionals. Collinearity was diagnosed using VIF and tolerance and also Hoshmer-Lemeshow and Omnibus test was performed to test for model fitness.70% of subjects are correctly classified by the model this indicates good model fitness to data. Those variables in bivariate logistic regression analysis whose p value is less than 0.25 was included in multiple logistic regressions. Then a multivariable logistic regression analysis was performed for those candidate variables in bivariate analysis and investigates independent predictors by controlling for possible confounders. Finally, variables whose p value less than 0.05 (p<0.05) in logistic regression were considered as statistically significant association and the strength of association was expressed by interpreting the odds ratio.

For qualitative aspect data was analyzed using thematic analysis technique descriptively. Initially the record (both written and audio record) of the data was internalized by repeat reading and hearing of the record then index themes was identified and transcribed coded and thematized manually.

# 4.9. Data quality management

The questionnaire was translated into the local language of Amharic then back to English in order to look for clarity and consistency of the questions. Data collectors (health officers) and supervisors were recruited and training was given for 2 consecutive days before data collection. During the actual data collection trained supervisor will examine the collected data on daily bases. At the end of each data collection day the principal investigator will check for the completeness of filled questionnaires and whether recorded information makes sense or not.

The collected data was reviewed, checked, coded, entered and cleaned for completeness and relevance of the data by the supervisor and principal investigator each day before analysis. The distribution and the internal consistencies of the responses were checked. Incomplete responses were discarded.

#### 4.10 Ethical consideration

Ethical clearance was obtained from Institutional Review Board of Jimma University Institute of Health. An official letter of cooperation was also written to Kembata Tembaro Zonal Health Department from the Review Board. The Zonal Health Department wrote support letter to the district health offices. The district health office and the four selected hospitals were asked for an official letter to get permission. Data collectors were trained how to handle confidentiality and privacy using consent form attached to each questionnaire. Confidentiality was assured by excluding study participants name during the period of data collection. The study purpose, procedure and duration, possible risks and benefits of the study were clearly explained for study participants. Data collectors inform participants to enroll in the study if they are willing. Verbal informed consent was obtained from each respondent before data collection and then data was gathered. Any study participant willing to engage in the study and those who want to stop interview at any time was allowed to do so.

#### 4.11 Dissemination plan

The findings will be presented to the Jimma University scientific community and submitted to the department of Health Policy and Management, Faculty of Public Health.

The findings will also be communicated to the local health planners and other relevant stakeholders at zonal and Woreda level in the area to enable them take recommendations in to consideration during their planning process.

It can also be communicated to health planners and managers at regional level. Publications in peer reviewed, national or international journals will also be considered.

# **Chapter Five: Results**

#### **5.1 Socio Demographic Characteristics of Respondents**

Out of 399 sampled health professionals, 391 were participated in this study, which provided the response rate of 97.9%. More than half of respondents 204(52.2%) were male by their sex and 201 (51.4%) were age range of >=30 years old. The majority of the respondents (215, 55%) were married and 250(63.9%) were nurses by their profession. Regarding their service years 191 (48.8%) had served for less than 5 years. Three hundred six one (92.3 %) were worked above 40 hours per week and 329(84.1) of participants were first-degree holders (Table 1).

Table 1 Socio-demographic characteristics of health professionals in public hospitals of kembata Tembaro Zone, South Ethiopia, April 2019.

Serial	no Variable	Categories	Number	Percent
1	Sex	Male	204	52.2
		Female	187	47.8
2	Age	<30	190	48.6
		>=30	201	51.4
3	Marital status	Married	215	55
		Single	152	38.9
		Divorced	10	2.6
		Widowed	14	3.6
4	Profession	Nurse	251	64.2
		Doctor	82	21
		Midwife	52	13.3
		Laboratory technicians	6	1.5
5	Year of service	<5 years	171	43.7
		5-9 years	198	50.6
		10-14 years	22	5.7
6	Hours worked po	Less than 40	9	2.3
	week	40 hours	21	5.4
		Above 40	361	92.3
7	Educational leve	Diploma	71	18.2
		First degree	281	71.9
		Second degree and abo	39	10

# 5.2 Health Facility related variables.

Of total respondents, 373 (95.4%) were aware of presence of infection prevention guideline and 352(94.3%) were familiar with this guidelines. Majority of study subjects 293(74.9%) have participated in any training program about infection prevention or standard precaution in the last one year. The majority of the participants 361 (92.3%) were vaccinated for hepatitis B virus and the rest 30(7.7%) were not vaccinated. The reason for not vaccinated were, 18(60%) participants response were not aware about necessity of vaccine and 12(40%) of participants response were unavailable of vaccine of HBV in the facilities (table 2).

Table 2facility based variables on infection prevention practice of public hospitals, Kembata Tembaro zone, SNNP regional state, Ethiopia, 2019.

Variables (n=391)		Frequency	percent
Availability of IP guideline in the hospital	yes	373	95.4
Familiarity with this guideline	yes	352	94.3
Training status on the standard precaution in l	yes	293	74.9
one year			
Vaccinated for hepatitis B virus	yes	361	92.3
Reason for Not vaccinated (n=30)	Lack of awareness	18	60
	vaccine		
	Unavailability of	12	40
	anti-gene		

# 5.3 Knowledge of health professionals on infection prevention and control.

Almost all of health professionals (384, 98.2%) were heard about infection prevention and 389(99.5%) were thought that alcohol based antiseptic is as effective as soap and water if hands are not visibly dirty. While only 160(40.9%) of respondents were said that safety box should be closed /sealed when three quarters filled (table 3).

Table 3Health professionals knowledge regarding infection prevention practice in public hospitals of Kembata Tembaro Zone, South Ethiopia, April 2019 (n = 391)

Knowledge items	Answer	Number	percent
I have heard about infection prevention	Yes	384	98.2
principles	No	7	1.8
Gloves cannot provide complete protection	Yes	337	86.2
against transmission of infections	No	54	13.8
Washing hands with soap or use of an alcohol based antiseptic decreases the	Yes	386	98.7
risk of transmission of healthcare acquired infections	No	5	1.3
Use of an alcohol based antiseptic for hand hygiene is as effective as soap and	Yes	389	99.5
water if hands are not visibly dirty	No	2	0.5
Gloves should be worn if blood or body	Yes	391	100
fluid exposure is anticipated	No	0	0
Hand washing is necessary before procedures	Yes	390	99.7
are performed	No	1	0.3
Tuberculosis (TB) is carried in airborne particles that are generated from patients with active	Yes	390	99.7
pulmonary tuberculosis	No	1	0.3
There is no need to change gloves between patients as long as there is no visible	Yes	335	85.7
contamination	No	56	14.3
Do you know how to prepare 0.5% chlorine	Yes	299	76.5
solution?	No	92	23.5
Safety box should be closed/sealed when	Yes	160	40.9
three quarters filled	No	231	59.1

Overall majority of health professionals 280(71.6%) were classified as knowledgeable and the rest 111(28.4%) were not knowledgeable (fig 2)

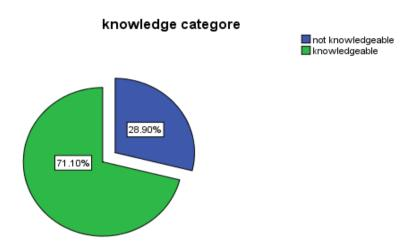


Figure 2 Health professionals knowledge on infection prevention and control in public hospitals of Kembata Tembaro Zone, southern Ethiopia April 2019.

FGD Participants from Durame general hospital identified professionals' turnover as the difficulty to infection control. This was also identified as an obstacle by the other two hospitals. Many participants reported high turnover rates, with professionals' leaving primarily to take higher paying positions. This was complicated by the fact that many new professionals' entered directly from teaching institutions, with no any preceding occupation experience with infection prevention practices.

Participates also raised encouraging issues to infection prevention practices from the hospitals side. According to participants there is a difficulty to fully practice in line with the guideline despite these difficulties hospitals were committed to infection control and have facilitated it through the creation and staffing of a large infection control team according to Ethiopian hospitals implementation guideline. This includes different professionals dedicated of full-time to infection control activities. They also focus on sharing responsibilities from the core managements of hospitals by stating that hospital has also designated several physicians as leaders in ongoing infection control and CASH initiatives. These actions have created an institutional climate that prioritizes and values infection control.

During FGD 27 years old IP focal person stated that "nowa day there is huge effort by government to equip professionals with adequate knowledge by delivering trainings at each service areas and by availing necessary supplies including different vaccines since infection prevention is one of target area in the Ethiopian hospitals transformation plan"

# **5.4 Major Infection Prevention and Control Practices**

# **5.4.1. Hand Hygiene Practices**

Among 391 health professionals, the majority329 (84.1%) reported that they are practicing hand hygiene practices before starting the procedure and, 150(38.4%) reported washing their hand after completing the procedure and contact with bodily fluids.(Table 4).

Table 4Hand hygiene practices of health professionals in public hospitals, Kembata Tembaro zone, SNNP regional state, Ethiopia, 2019.

s.no	Hand hygiene practicing time (N=391)		Frequency	percent
1	Before starting the procedure	Yes	329	84.1
		No	62	15.9
2	After completing the procedure and	Yes	150	38.4
	contact with body fluids	No	241	61.6
3	After touching the patient	Yes	120	30.7
		No	271	69.3
4	Immediately after removing gloves	Yes	114	29.2
		No	277	70.8
5	After touching a patients surrounding	Yes	120	30.7
		No	271	69.3

Among 391 respondents 273(69.8) reported that they clean their hands during direct patient contact always, 118(30.2%) didn't do that, the major reasons reported for poor hand hygiene practice was, water and soap or alcohol based hand rub is not available 77(65.8%), it is waste of time and it increase patient waiting time 40(22.5%) (table 5).

Table 5 Major reasons for poor hand hygiene of health professionals in public hospitals, Kembata Tembaro zone, SNNP regional state, Ethiopia, 2019.

S.no	Reasons for not cleaning hands always	Number	Percer
1	water and soap or alcohol based hand rub is not availa	77	65.8
2	it is waste of time and it increase patient waiting time	40	22.5

During FGD all participants agreed on positive aspect of hand hygiene and they claim that there is inconsistency of adherence to hand hygiene among health professionals and they mentioned water shortage, alcohol pads unavailability when needed, failure of follow up from institutions, time shortage and professional personal behavior as reasons. Some of the participants raised positive factors to hand hygiene like commitment from government by preparing trainings, preparing hand

washing facility using different local materials like pail and support from NGOs specifically on hand hygiene

Majority of health professionals more concerned about availability of water and soap or alcohol hand rub, 31 years old nurse said that "hand hygiene is critical for health professionals as well as for clients but there is deep-rooted water problem in our hospital I am here for the last 5 years but I didn't notice time when running water is available we try to solve the problem by collecting water by pail but that is not per standard".

# **5.4.2.** Personal Protective Equipment use

Majority of study participants, 358(91.6%) and 318(81.3%) responded that they utilize gloves and gown while they had given care for patients respectively. Two hundred eight two (72.1%) of health professionals responded that they used mask/eye protections for procedures likely to generate droplets/splash (table 6).

Table 6: Personal protective equipment utilization of health professionals in public hospitals of Kembata Tembaro zone SNNP, regional state, Ethiopia, 2019

S.no	Personal protective equipment		Frequency	percent
1	Glove use for all patients	Yes	358	91.6
		No	33	8.4
2	Gown/plastic apron wore in working	Yes	318	81.3
	place	No	73	18.7
3	Mask/eye protection use for	Yes	282	72.1
	procedures likely to generate	No	109	27.9
	droplets/splash			
4	Wear boots/covered shoe in working	Yes	81	20.7
	environment	No	310	79.3

During FGD Participants overwhelmingly reported that inadequate supply of personal protective equipment was not readily available for use. They claim that on the general wards, gowns, gloves, and masks were stored outside of the rooms and masks, and shoe covers, were available only within OR rooms., professionals often put on a mask before entering the OR. Beside their availability, participants reported that both healthcare professionals and visitors struggled with mask compliance for patients under droplet or airborne precautions, in large part because of issues surrounding comfort.

Participants made spotlight on shortage of supply for utilization of personal protective equipments but there is disagreements for these reason from some of the participants they claim that beside the shortage there is widespread negligence from professionals in the usage of personal protective equipment.

One physician from OPD department stated that "in our setup availing all useful personal protective equipments was difficult but there is a problem even on practical and handy ones like gown and gloves". He continuous his idea like "even though there is problem of supply and regulation there is well-known negligence from professionals in utilization of personal protective equipments"

#### **5.4.3. Safe Injection Practice**

Of total of 391 respondents, 346(88.5%) reported that they don't recap used needles and 22(5.6%) were stated that they removed needles from disposable syringe (table 7).

Table 7: Safe injection practice of health professionals in public hospitals of Kembata Tembaro zone SNNP, regional state, Ethiopia, 2019

S.No	Response to the question (what do you do after injection?)	frequency	percent
1	don't recap used needles	346	88.5
2	remove needles from disposable syringe	22	5.6
3	Recap used needles	21	5.4
4	Bend the needle by hand to prevent injury	2	.5

#### 5.4.3.1 Injuries related to sharp materials and their reasons

One hundred twenty three (31.5%) of health professionals faced to needle stick/sharp injury in the last one year. The report showed that Sudden movement of patient 70 (60.1%) and recapping of used needle 40(32.5%) are major causes for accidents followed by sharp collection at the site of work 7(5.6%)(table 8).

Table 8: Major causes for sharp injuries among health professionals in public hospitals of Kembata Tembaro zone SNNP, regional state, Ethiopia, 2019

s.no	Major causes for accidents/injury	Number	percent
1	Encountered sharp injury (n=391))	123	31.5%
2	Sudden movement of patient	70	60.1
3	Recapping of used needle	40	32.5
4	Sharp collection at the site of work	7	5.6
5	Others*	6	1.8

<sup>\*</sup> Health professionals who doesn't recall cause of injury

#### **5.4.4** Sharp waste segregation practice

Regarding sharp waste segregation practices, majority of respondents 306 (78.6%) used a puncture proof container/safety box followed by those who use any available container 54(13.8), 18(4.6%) use a dust bin having plastic cover, and 13(3.3%) use dust bin (Fig. 3).

Type of materials used to dicard sharp materials

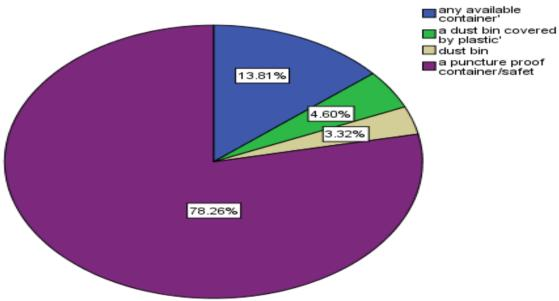


Figure 3 Sharps collection and disposal materials used among health professionals in public hospitals of Kembata Tembaro Zone SNNP Regional State, South Ethiopia, 2019 (n=391)

During FGD at one of the hospital 38 years midwife stated that" used syringes, needles and blades are all put in a local bin and it is placed in the bed side of patients that is also unsafe for the patients. In the hospital there is no safety box at all for last 3 months. After all this syringes, needles and blades are all mixed with other infectious and noninfectious wastes at single bin this indicates that there is no waste segregation at the site of its production". She extend her idea as "Concerning incident reporting, there is no registrations at all departments and there is no formally established system for reporting incidents such as needle stick injury, cuts and splash of potentially infectious body fluids"

The second respondent continued the discussion and said "generally there is problems in waste segregation, handling, transport& disposal majority of problems are pointed towards supply shortage especially safety box as you seen currently we are using a dust bin to collect sharps".

#### 5.5 Observation assessment result

Assessment of same functional departments of the hospital based on the given performance checklist for selected service area indicated that infection prevention was consistently and thoroughly practiced in operation rooms, whereas, in surgical ward, labor and delivery unit,. And in the rest of client service areas training and follow up needed on recommended infection prevention practices.

In addition to this the studied health facilities related to infection prevention practices were observed. The result showed that all health facilities had infection prevention and control guideline, IPC focal person and IP committee having members included from each department according to national standard. No documented feedback of IPC practice was seen in each department. The studied facilities also have incinerator but 2 of 4 observed hospitals had no ash pit around the incinerator. There was no log sheet/book to record events of needle sticks/ sharps injuries, and other employee exposures in those studied health facilities except laboratory rooms.

Health professionals were using water, soap and alcohol based hand rub for their hand hygiene practices. Of 80 observed procedures and hand hygiene practices, the highest rate 62 (77.5%) were observed after completing their procedures and after glove removal On the other hand, least practices were observed before starting the procedures 15 (18.7%).

During observation of the PPE utilization during procedures all (n=80) health professionals were gown in their working place and the majority of 69(86.2%) health care workers used glove in their work, furthermore, from observed health professionals utilization of mask 8(10%), eye protection 5(6.2%), and 55(68%) health professionals were utilizing covered shoes.

Table 9 Hand hygiene and Personal protective equipment utilization of health professionals in public hospitals of Kembata Tembaro zone SNNP, regional state, Ethiopia, 2019

s. No	Component of IP(n=8	B Activity observed	Number	percent	remar
1	Hand hygiene	After completing procedure	62	77.5	_
		Before starting procedure	15	18.7	
		None	3	4.8	
2	Personal protective	Wore gown	80	100	
	equipments	Wore gloves	69	86.2	
		Covered shoes	55	68	

The result of our observation also showed that all injection provided (n=20) were used new needle and syringes from pack. 4(20%) participants were practicing recapping of needles after injection and none of them try to bend the need after injection. Result from our observation also showed that only 11(55%) used needles and syringes were collected in to safety box, 7(35%) were collected in local dust bin and the rest 3(15%) were left on injection preparation table.

Table 10: Safe injection practice of health professionals in public hospitals of Kembata Tembaro zone SNNP, regional state, Ethiopia, 2019

s.no	Safe injection practices(n=20)	Number	percents
1	Uses new needle and from pack	20	100
2	Recapping of needles after injection	4	20
3	Needles collected in to safety box	11	55
4	Needles collected in to local bin	7	35
5	Needles left on injection preparation table	2	10

## **5.6** Compliance of health professionals with infection prevention practice.

Almost all of study subjects, 384(98.7%), 381(98%) and 364(93.1%) were comply to antiseptic hand rub to clean their hands, use personal protective equipments and reusable medical instruments in chlorine solution for 10 minutes respectively(table 11)

**Table 11**compliance among Health professionals regarding infection prevention practice in public hospitals of Kembata Tembaro Zone, South Ethiopia, April 2019 (n = 391)

Practice item	Correct response	Numbe	Percer
Do you apply antiseptic hand rub to clean hands?	Yes	386	98.7
Did you practice high-level disinfection where sterilization is not applicable?	Yes	383	98
Do you use all Personal Protective Equipment's (PPI to prevent the risk of acquiring and/or transmitting infection?	Yes	381	97.4
Did you segregate liquid and solid healthcare wastes	Yes	22	16.6
Do you incinerate or bury used sharp materials?	Yes	326	83.6
When do you change disinfectant chlorine solutions?	Every 24 hours(or below)	376	96.2
For how long do you soak reusable medical instruments in chlorine solution?	With in 10 minute	364	93.1
How often do you use glove (both hands)?	Always	314	80.3
Do you wear the necessary personal protective equipment (PPE) such as gloves, apron, goggles and mask, if splashes and spills of any body fluids are likely?	Yes	228	58.3
Where do you usually put sharp disposal boxes?	Hand reach area	251	64.2

From total enrolled 391 respondents 226(57.6%) were compliant and the rest 165(42.2%) were not compliant towards infection prevention practices (fig 4).

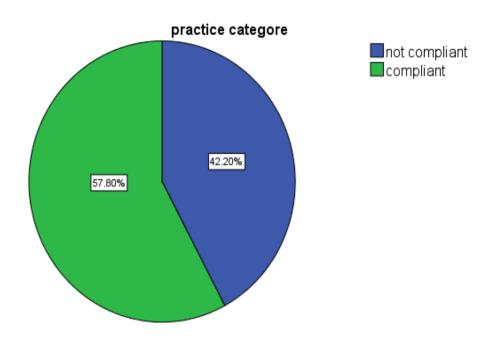


Figure 4 Health professionals compliance towards infection prevention practice in public hospitals of Kembata Tembaro Zone, southern Ethiopia April 2019.

## 5.7. Predicators on the compliance towards infection prevention practice.

To identify candidates' factors for multivariable logistic regression of Compliance of health professionals towards infection prevention practice among respondents, binary logistic regression was computed. Among factors Sex, Age, Marital status, profession, Work experience by years, Availability of guideline in the working department, Educational level, Attending training programs on IP and Knowledge on IP were candidates (p<0.25) with compliance of health professionals towards IPP in the bivariate logistic regression analysis (table 12).

Table 12 Final predictors of compliance towards infection prevention practice among health professionals in public hospitals of Kembata Tembaro, SNNPRS, South Ethiopia April 2019

Variables	categories	Infection	n preventio	COR 95% CI	AOR 95% CI	P- value
		pı	ractice			
(n=391)		Comply	Not			
			comply			
Sex	Male	151	53	1	1	
	Female	75	112	0.377(0.249-0.570)	0.384(0.231-0.637)	<0.001*
Age	<30	87	103	1	1	
	>=30	139	62	2.65(1.75-4.01)	1.388(0.656-2.939)	0.391
Marital	Single	56	96	0.237(0.154-0.365)		
Status	Ever Married	170	69	1	2.245(1.300-3.876)	0.004*
Category of	Doctor	53	29	1	1	
Professions	Nurse	130	121	0.588(0.351-0.985)	0.485(0.259-0.910)	0.025*
	Others	43	15	1.569(0.747-3.294)	1.169(0.499-2.740)	0.719
Service	Less than or	102	69	1	1	
year	equal to five years					
	Greater than five years	63	157	0.2271(.178414)	1.424(0.729-2.779)	0.301
Educational	Diploma	40	31	1	1	
	First degree	157	124	0.981(0.581-1.658)	0.568(0.284-1.136)	0.110
level	Second degree and above	29	10	2.247(0.953-5.302)	,	0.433
Availability of	No	41	69	0.308(0.195-0.488)	0.606(0.334-1.097)	0.098
guide line in	Yes	185	96	1	1	
working						
department						
Attending	No	41	83	0.219(0.139-0.345)	0.32(0.177-0.593)	<0.001*
training	Yes	185	82	1	1	
programs on						
Knowledge	Knowledgea	181	97	1	1	
IP	Not	45	68	0.355(0.226-0.556)	0.39(0.227-0.673)	<0.001*
	knowledgeal					

<sup>•</sup> Significant at P-value less than 0.05, COR: Crude odds ratio, AOR: Adjusted odds ratio

Variables which were significant in the bivariate logistic regression analysis(Sex, Age, Marital status, profession, Work experience by years, Availability of guide line in the working department, Educational level, Attending training programs on IP and Knowledge on infection prevention) whose p < 0.25 were entered and analyzed together by multivariable logistic

regression. After controlling for the effects of potentially confounding variables using multivariable logistic regression, Sex, Marital status, profession, Knowledge on IP and Attending training programs on IP were found to be significantly associated with compliance of health professionals towards IPP at P-value <0.05.

Females were 62% less likely compliant with infection prevention practices than males (AOR=0.38, 95% CI [ 0.231-0.637])

Health professionals who have married were about 2.2 times more likely to comply with infection prevention practice than those who are single. (AOR= 2.245, 95% CI [1.300-3.876])

Health professionals who were not attended training on infection prevention was 68% less likely Compliant with infection prevention practice than health professionals who were attended the infection prevention training. (AOR=0.32, 95% CI [0.177-0.593])

Health professionals were not knowledgeable on infection prevention practice was about 61% less likely Comply with infection prevention practice than health professionals who were knowledgeable. (AOR= 0.39, 95% CI [0.227-0.673])

During FGD facilitators tried to address possible barriers and facilitators of infection prevention practices in each respective hospitals during discussion. Lion share of FGD participants claim that there is no single responsible body for low performance of professionals towards IPP every stakeholder has significant and irreplaceable role on every day activities of hospital. Major stakeholders raised by discussants are Government, personal professionals 'behavior, local authorities, hospital management body's, including the whole community. Without coordinating effort from all these stakeholders it is still difficult to perform in expected way. They also raised issues related with ability of hospitals department heads inability to planning regarding IPP, feedback problems, and problem identification gaps in facility level.

Another idea proclaimed with almost half of participants is that focus from Government as well as hospitals is not given for retention of professionals especially for those who took training. Giving routine training for professionals regarding IPP is good but there must be way to monitor their daily activity and skill sharing should be there because another alarming problem according to discussants is professional turnover they repeatedly stated there is no mechanism to uphold

skilled professionals. Some of participants try to show gaps on teaching institutions by addressing professionals newly recruited from universities are not equipped with necessary skill for IPP.

One head nurse stated that "we have large number of turnover of professionals in our hospital. We lose majority of nurses within one year time and there is difficulty of getting long term benefit of trained health professionals that made things difficult"

Other physician from another hospital said that "With the recognition of major problems related to staffing, support from the highest levels of leadership and NGO is needed to implement policies and strategies that incentivize healthcare worker retention and recruitment. Hospital leadership must also prioritize the allocation of resources to rapidly build norms and infection control skills for incoming healthcare workers. Resistances to perform routine infection prevention practices comes from not only governmental and institutional factors but more concern should be given to professionals personal behavior"

Generally factors raised by FGD participants as barriers to compliant with infection prevention practice among HPs includes high professionals turnover, heavy patient load and perceived understaffing, frustration with follow up from hospitals, and negligence of health professionals.

Government commitment to hospitals infection prevention, frequency and decentralized trainings on infection prevention, staff knowledge about infection prevention, support from NGOs raised as facilitators for comply with infection prevention practice by participants.

# **Chapter Six: - Discussion**

For effective infection prevention practice, one of the major components is addressing the enabling environment appropriately. Underutilization of the skills such as hand hygiene practice, the use of personal protective equipment, safe use and disposal of sharps and hospital environment hygiene practice have a measurable effect on the hospital infection prevention practice.

In this study general knowledge of health professionals towards infection prevention was assessed and from total enrolled health professionals 71.6% were knowledgeable and this finding is lowerthan related studies in Ethiopia 87.7%, 84.2% studies done at Debra Markos and Bahir Dar respectively [5,24] but higher than many studies done at different parts of Ethiopia 63.9, 53.7%,55.4% [15,31,35]. This difference is might be due to time and implementation of Ethiopian hospitals reform.

In this study, (84.1%) of health professionals were practicing hand hygiene before starting the procedure and contact with bodily fluids, and 38.4% were washing their hand after completing the procedure. But by our observational outcome shows that 77.5% of participant were hand hygiene practice after completing the procedure and only about 18.7% of HPs were practiced hand hygiene before starting any procedure possible justification could be health professionals have knowledge on hand hygiene but there is limitation on behavioral change that is already mentioned as shortcoming of health professionals during procedures by FGD participants. This finding is different to the study done in Bahirdar city administration health institutions which shows 82.5% HPs were hand hygiene practice after completing the procedure and 52.8% participants were hand hygiene practices before starting any procedure[18]. This might be due to unavailability of water sources in study hospitals as seen in our observation finding only 32% of working rooms have water source and negligence from professionals. The overall hand hygiene practice in this study were 69.8%. This is similar with hand hygiene practice of study done in Bahirdar city administration(69.0%)[18]but it is higher than study conducted at Amhara region which shows over all hand hygiene practice were 31.6%[32]. This might be due to better opportunity to training than the previous time and starting of hospitals reform programs in our studied facilities.

In this study, the majority of respondents91.6% and 81.3% was utilized glove and gown for any patients in working place respectively, this also confirmed by observational findings were all

observed participant's worn gown and 86.2% used glove. And 72% of participants were reported utilizing mask and eye protection for procedure likely to generate droplets/splash and only 20.7% worn covered shoe in working place. Utilization of gown and glove is similar with our observation finding but during observation only 10% health professionals utilizing mask and eye protection for procedure likely to generate droplets/splash.

Concerning sharp collection and segregation practices, this study found out 78.6% respondents used safety box/puncture proof container for needle/ sharp collection 13.8% use any available container and the rest 4.6% use dust bin covered by plastic but during observation this findings are not in place. Findings from observation showed that only 55% of used needle were collected in to safety box and around 35% collected in to local bin and the rest 15% left on injection preparation table this findings are discouraging according to FMoH Ethiopia which stated that all used needles should be collected in safety box[7] and much lower than findings from studies conducted at Addis Ababa, Bahirdar, and Trinidad Tobago showed that 94%,54% and 98% of health professionals discard used needles and sharps in to safety box/puncture proof container[20,22,34]. The possible justification might be due to shortage of safety box supply and negligence of health professionals as mentioned on qualitative (FGD participants).

This study found out 92.3% HPs were vaccinated for hepatitis B virus this is encouraging and the possible justification could be due to enhanced emphasis is given for IPC and better supply of IPC material from time to time.

In this study, the proportion of healthcare professionals who appear to be comply with infection prevention practice was 57.8% which was much higher than similar studies in Arsi, Addis Ababa and Gondar which shows 36.3%, 48.6% and 12% respectively [15,16,31]. This may be explained by the fact that the vast majority healthcare professionals in the study hospitals (74.9%) attended training on infection prevention practices and 71.6% health professionals were knowledgeable on infection prevention practices but its lower than study conducted at Addis Ababa which shows 66.1% of health professionals practice safely [33]. The difference is might be due to methodological difference and facilities where studies are conducted since Addis Ababa is capital of the country Health professionals in the capital cities had better work experience and get the opportunities for various infection prevention trainings, the likelihood of having better prevention practice will be higher than Health professionals residing in the country-side.

This study also found out significant differences in the compliance towards infection prevention among health professionals who attended training on infection prevention than health professionals who are not attended the infection prevention training. The odds of compliance were likely to be three times higher in healthcare professionals who attended training on infection prevention practice this is similar with other studies[34,15]. This could be due to the fact that updating the knowledge of the health professionals about infection prevention practices could have changed the way they act.

Another factor which was significantly associated with complies with infection prevention practice of health professionals is knowledge. This study found out differences in the reported complywith infection prevention practice among different healthcare professionals in different knowledge categories such as the odds of comply with infection prevention practice among knowledgeable likely to be 2.5 times higher than health professionals who were not knowledgeable categories this is in line with finding from study conducted at south East Ethiopia [14] As a result with improved knowledge, compliance can be also improved.

## 6.1. Limitation of the study

- The study was conducted only in four hospitals and did not include heath centers and private health institutions. So the findings of the research might not explain the situation found in all other institutions.
- Social desirability and hawthorn affects (special and stressful attention of respondents to the
  observation and the questionnaire of the knowledge and practice) health professionals, this
  may affect the findings from the study. The data collectors tried to minimize this effect by
  communicating the goal of the study with respondents.

### CHAPTER SEVEN:-CONCLUSIONS AND RECOMMENDATIONS

#### 7.1. CONCLUSION

Findings from this study shows that level of compliance vary across different components of infection prevention. There is encouraging performance of health professionals and hospitals in same of activities like majority of health professionals were vaccinated against hepatitis B virus, greater part of health professionals attended training on infection prevention practices consequently they are knowledgeable where as there is poor practice on sharp waste management, that result about one third professionals experienced needle stick injury at last one year.

In addition to these the study demonstrated that compliance towards infection prevention practice of health professionals could be influenced by some factors like training or orientation on infection prevention practice, professional turnover, negligence of professionals, IP supplies, heavy patient load, perceived understaffing and hospitals follow up.

### 7.2. RECOMMENDATION

Based on the findings of the study the following recommendations were made.

#### For FMoH.

- > There should be well organized monitoring and reporting system regarding IPP.
- > There should be adequate and sustainable supply chain.

## For regional health bureau

- > There should be intensive trainings on behavioral change of health professionals towards infection prevention practice.
- ➤ Adequate distribution of supply must be ensured.
- > Effort should be exerted to retain trained and skillful professionals.

### For Hospitals and health professionals

- ➤ The hospitals should developed clinical governance and quality improvement strategy and an operation plan that addresses the key components of infection prevention.
- ➤ Infection prevention should be one of priority area for core management of the hospitals this in turn facilitates planning and budgeting.
- ➤ The identified hazardous activities in hospitals create high chance of acquiring infections for Health professionals. The first task would be to change the mind set of Health professionals from service provision at the risk of their own lives to improved self-defense during normal routines activities. Awareness raising, information flow from the Health professionals need to be improved. On job as well as off job trainings should be facilitated.
- ➤ This study highlights the need to do everything possible to look for alternatives and available resource to tackle this expanded problem of safety box shortage. After having training at different level of hospital it is necessary to equip them adequate materials.
- ➤ Sharp Waste should be segregated and disposed per standard.
- ➤ There should be organized incidents registrations and reporting system at all departments of the hospital. Every health professionals should know what to do, how to do and when to do during infections or exposure to potential source are happened.

### References

- [1] World Heath Organization Western Pacific Region- WHO WPRO, "Practical Guidelines for Infection Control in Health Care Facilities Practical Guidelines for Infection Control in Health Care Facilities," in *World health Organization*, 2017, p. 110.
- [2] World Health Organization, "Prevention of hospital-acquired infections A PRACTICAL GUIDE 2nd edition. WHO/CDS/CSR/EPH/2002.12.," p. 72, 2017.
- [3] A. Of, I. Preventionpatient, and S. Commoditiesethiopia, "assessement of infection prevention and patient safety commodities in Ethiopia," no. October, 2012.
- [4] M. Desta, T. Ayenew, N. Sitotaw, N. Tegegne, M. Dires, and M. Getie, "Knowledge, practice and associated factors of infection prevention among healthcare workers in Debre Markos referral hospital, Northwest Ethiopia," *BMC Health Serv. Res.*, vol. 18, no. 1, pp. 1–10, 2018.
- [5] L. Tietjen, D. Bossemeyer, and N. Mcintosh, Facilities with Limited Resources. 2003.
- [6] WHO, on Hand Hygiene in Health Care First Global Patient Safety Challenge Clean Care is Safer Care, vol. 30, no. 1. 2017.
- [7] federal minisitry of health Ethiopia, infection pervention and patient safety training resource package. 2012.
- [8] I. Prevention, "R EPUBLIC OF TRINIDAD AND TOBAGO MANUAL," no. June, 2011.
- [9] C. L. Siegel JD, Rhinehart E, Jackson M, "Guideline for isolation precautions: Preventing Transmission of Infectious Agents in Healthcare Settings," no. September, 2007.
- [10] G. R. Venkatesh S., Gupta S., Jain S., Srikantiah P., "Hospital Infection Prevention and Control," *Hosp. Infect. Prev. Control Guidel.*, pp. 1–65.
- [11] A. G. Dusé, "Infection control in developing countries with particular emphasis on South Africa," *South. African J. Epidemiol. Infect.*, vol. 20, no. 2, pp. 37–41, 2005.
- [12] W. W. Yallew, D. For, T. H. E. Degree, O. F. Doctor, and O. F. Phylosophy, "HOSPITAL ACQUIRED INFECTIONS AND INFECTION PREVENTION PRACTICES IN TEACHING HOSPITALS IN THE AMHARA REGIONAL STATE, ETHIOPIA ADDIS ABABA UNIVERSITY, SCHOOL OF GRADUATE STUDIES, COLLEGE OF HEALTH SCIENCES SCHOOL OF PUBLIC HEALTH HOSPITAL ACQUIRED INFECT," 2017.
- [13] K. P. Mukwato, C. M. Ngoma, and M. Maimbolwa, "Compliance With Infection Prevention Guidelines By Health Care Workers At Ronald Ross General Hospital Mufulira District," vol. 35, no. 3, 2007.
- [14] B. S. Geberemariyam, G. M. Donka, and B. Wordofa, "Assessment of knowledge and practices of healthcare workers towards infection prevention and associated factors in healthcare facilities of West Arsi District, Southeast Ethiopia: A facility-based cross-sectional study," *Arch. Public Heal.*, vol. 76, no. 1, pp. 1–11, 2018.
- [15] T. G. Haile, E. H. Engeda, and A. A. Abdo, "Compliance with Standard Precautions and Associated Factors among Healthcare Workers in Gondar University Comprehensive Specialized Hospital, Northwest Ethiopia," vol. 2017, 2017.
- [16] E. Hospital and M. Initiative, "Ethiopian Hospital Reform Implementation Guidelines Ministry of Health Ethiopian Hospital Reform Implementation Guidelines," vol. 1, no. May, 2010.
- [17] M. F. Ali, M. D. S. T. Pathology, A. Hussain, A. Maqsood, and M. Pathology, "KNOWLEDGE, ATTITUDE AND PRACTICE CONCERNING INFECTION CONTROL MEASURES AMONG DENTAL HEALTH CARE PROVIDERS," vol. 34, no. 3, pp. 452–456, 2014.

- [18] K. Gulilat, "Assessment of Knowledge, Attitude And Practice of Health Care Workers on Infection Prevention in Health Institution Bahir Dar City Administration," *Sci. J. Public Heal.*, vol. 2, no. 5, p. 384, 2014.
- [19] G. D. Gizaw, Z. A. Alemu, and K. T. Kibret, "Assessment of knowledge and practice of health workers towards tuberculosis infection control and associated factors in public health facilities of Addis Ababa, Ethiopia: A cross-sectional study," pp. 1–9, 2015.
- [20] A. E. Yawson and A. A. J. Hesse, "Hand hygiene practices and resources in a teaching hospital in Ghana," *J. Infect. Dev. Ctries.*, vol. 7, no. 4, pp. 338–347, 2016.
- [21] C. G. Unakal *et al.*, "Assessment of knowledge, attitudes, and practices towards infection prevention among healthcare workers in Trinidad and Tobago," *Int. J. Community Med. Public Heal.*, vol. 4, no. 7, p. 2240, 2017.
- [22] American International Health Alliance, "Infection Control Training Centers Assessment of Training Impact on Hospital Infection Control Practices," no. July 2004, pp. 1–16.
- [23] D. Peter, M. Meng, C. Kugler, and F. Mattner, "American Journal of Infection Control Strategies to promote infection prevention and control in acute care hospitals with the help of infection control link nurses: A systematic literature review," *AJIC Am. J. Infect. Control*, vol. 46, no. 2, pp. 207–216, 2018.
- [24] A. K. Barker, K. Brown, D. Siraj, M. Ahsan, S. Sengupta, and N. Safdar, "Barriers and facilitators to infection control at a hospital in northern India: A qualitative study," *Antimicrob. Resist. Infect. Control*, vol. 6, no. 1, pp. 1–7, 2017.
- [25] K. Sodhi, A. Shrivastava, M. Arya, and M. Kumar, "Knowledge of infection control practices among intensive care nurses in a tertiary care hospital," *J. Infect. Public Health*, vol. 6, no. 4, pp. 269–275, 2013.
- [26] A. S. Singh *et al.*, "Knowledge, Attitudes, and Practice Regarding Infection Control Measures Among Dental Students in Central India," *J. Dent. Educ.*, no. March, pp. 421–427, 2011.
- [27] "Infection Control in Northern Nigeria." Nigeria health departement, Abuja.
- [28] "Effect of Training Teaching Hospitals in Nigeria.".
- [29] S. Ali *et al.*, "Healthcare associated infection and its risk factors among patients admitted to a tertiary hospital in Ethiopia: longitudinal study," pp. 1–9, 2018.
- [30] G. Demissie Gizaw, Z. Aderaw Alemu, and K. T. Kibret, "Assessment of knowledge and practice of health workers towards tuberculosis infection control and associated factors in public health facilities of Addis Ababa, Ethiopia: A cross-sectional study," *Arch. Public Heal.*, vol. 73, no. 1, pp. 1–9, 2015.
- [31] M. G. H. Workers and M. G. H. Workers, "Knowledge, Attitude and Practice towards Infection Control Measures among Journal of Community Medicine & Knowledge, Attitude and Practice towards Infection Control Measures among," no. January, 2015.
- [32] A. Abiwey, H. Sciences, H. Economics, P. Fulfilment, and H. Care, "Standard precaution practices towards Infection Prevention and Associated Factors Among Health Professions in Public Hospitals, North Shoa, Amhara National Regional State, Ethiopia. Standard precaution practices Infection Prevention towards and Associ," 2015.
- [33] S. Biniyam, B. Sahiledengle, A. Gebresilassie, T. Getahun, and D. Hiko, "Infection Prevention Practices and Associated Factors among Healthcare Workers in Governmental Healthcare Facilities in Addis Ababa," 2018.

#### **Annexes**

### **Ouestionnaire**

Annex I: English version information sheet
Questionnaire Identification Number
My name is I am working as data collector in the research
Conducted by TesfalidetMarkos, who is conducting this research for the partial fulfillment of his
Master's Degree in Health Service Management at Jimma University. We are trying to assess
compliance with infection prevention practice among health professionals. We would like your
honest opinion pertaining to the questions especially what you had experienced in the health
institutions.

Name of advisors: Shimeles Ololo (MPH, Associate Professor), MulunehGetachew (MPH)

Name of the organization: Jimma University Faculty of Public Health and Department of Health Economics, Management and Policy

Name of the Sponsor Self.

Introduction: Information sheet and consent form is prepared for health professionals who are in hospital and volunteer to participate in research project; quantitative cross-sectional study was used to assess status of infection prevention practice.

Purpose: I am hopeful that this research was benefit all health professionals including health service managers and quality of care. I will provide research results to concerned body for intervention.

Procedure: To assess status of infection prevention practice in the health institutions you are invited to take part in this project. If you are willing to participate in this project, you need to understand and say, "Yes" on the agreement form. Then after, you was interviewed by the data collector. All your responses and the results obtained was kept confidential by using coding system whereby no one will have access to your response.

Risk/ Discomfort: By participating in this research project, you may feel that it has some discomfort especially on spending time about 30 minutes. We hope you will participate in the study for the sake of the Benefit of the research result. I am sure there is no risk in participating

in this research project. You will not be provided any incentive or payment to take part in this project.

Confidentiality: The information collect from this research project was kept confidential and information about you that was collected by this study was stored in a file, without your name, but a code number assigned to it. In addition, it will not be revealed to anyone except the principal investigator and was kept locked with key. Right to refuse or withdraw: You have full right to refuse from participating in this research. You can choose not to respond to some or all questions if you do not want to give your response. You have also the full right to withdraw from this study at any time you wish, without losing any of your right. If you have any question, you can ask at any time.

If you have additional questions about the study please contact

Tesfalidet Markos - principal investigator

Tel +250942501101

Email:-lidetlidet2@gmail.com

Annex II: English Version Consent Form

I understand all conditions stated above. I have understood that Participation in this study is entirely voluntarily. I have been told that my answers to the questions will not be given to anyone else and no reports of this study ever identify me in any way. Therefore, I am Ready and willing to participate in this study. If, respondent does not agree to be interviewed thanks her and go to the next respondent. If, respondent say "Yes" continue.

Checked by:

Supervisor Name \_\_\_\_\_\_\_ signature\_\_\_\_\_

Date\_\_\_/\_\_\_E.C.

Time Interview Started: Hour: \_\_\_\_ Minute: \_\_\_\_

Questionnaire No\_\_\_\_\_

Time Interview Ended: Hour: \_\_\_\_ Minute: \_\_\_\_

Name of interviewer \_\_\_\_\_

Q/No	ITEM/QUESTION	RESPONSE OPTION	CODE	Remark
	Part or	ne:- General Information		
101	Sex	Male	1	
		Female	2	
102	Age	()years		
		Single	1	
		Married	2	
		Divorced	3	
		Widowed	4	
103	Marital status			
104	Profession	Doctor	1	
		Nurse	2	
		Laboratory	3	
		Midwife	4	
			5	
105	Year of service	() years		
106	Hours worked per week	Less than 40	1	
100	Tiours wormen per ween	40 hours	2	
		Above 40 hours	3	
		Other specify	99	
107	Educational level	12+1,12+2	1	
		12+4	2	
		12+6	3	
		Other specify	4	
			99	
	Part two	o:-Guideline, norms and practice	es	
201			1	If yes go
	Are you Vaccinated for	Yes	2	to 203
	hepatitis B virus	No		
202	Give reason if your	Not aware	1	
	response to Q 201 is no	Not available in the facility	2	
		High cost	3	
		Other specify	99	
203	Does the facility have	Yes	1	
	guideline for infection	No	2	
	prevention			

204	Are you familiar with the	Yes	1	
20 <del>4</del>	guide line covering	No	$\begin{bmatrix} 1 \\ 2 \end{bmatrix}$	
		NO	2	
205	infection prevention	V	1	
205	Have you ever participated	Yes	$\frac{1}{2}$	
	in any training program	No	2	
	about infection prevention			
	Parte three General knowledg			
301	Have you heard about	Yes	1	
	infection prevention	No	2	
	principles			
302	Gloves cannot provide	Yes	1	
	complete protection	No	2	
	against transmission of			
	infections			
303	Washing hands with soap or	Yes	1	
	use of an	No	2	
	alcohol based antiseptic			
	decreases the			
	risk of transmission of			
	healthcare acquired			
	infections			
304	Use of an alcohol based	Yes	1	
	antiseptic for	No	2	
	hand hygiene is as effective			
	as soap and			
	water if hands are not			
	visibly dirty			
305	Gloves should be worn if	Yes	1	
	blood or body	No	2	
	fluid exposure is anticipated	1.0		
306	Hand washing is necessary	Yes	1	
200	before procedures	No	2	
	are performed	110		
307	Tuberculosis (TB) is carried	Yes	1	
307	in airborne particles	No	$\frac{1}{2}$	
	that are generated from	140	2	
	patients with active			
	=			
308	pulmonary tuberculosis  There is no need to change	Yes	1	
500	gloves between	No	$\frac{1}{2}$	
	patients as long as there is	110		
	no visible			
	contamination			
200		Vac	1	
309	Do you know how to	Yes	$\begin{vmatrix} 1 \\ 2 \end{vmatrix}$	
	prepare 0.5% chlorine	No	2	
210	solution?	**	1	
310	Safety box should be	Yes	$\begin{vmatrix} 1 \\ 2 \end{vmatrix}$	
	closed/sealed when	No	2	
	three quarters filled	43		

	Part four:- hand hygiene		
401	According to standards precautions, hand washing is performed	-Before any direct contact with patients - Between patients' contact -Immediately after removing gloves -After touching body fluids -Before and after procedures - Other specify	1 2 3 4 5 99
402	Do you clean your hand at work	Yes No	1 2
403	Which method do you use to clean your hands at work	Soap and water Alcohol based hand rub Other specify	1 2 99
404	When do you use alcohol based hand rub to clean your hand?	Not visibly contaminated  Visibly contaminated  Other specify	1 2 99
405	When do you clean your hands?		
406	Before starting the procedure	Yes No	1 2
407	After completing the procedure and contact with body fluids	Yes No	1 2
408	After touching the patient	Yes No	1 2
409	Immediately after removing gloves	Yes No	1 2
410	After touching a patient's surrounding	Yes No	1 2
411	I clean my hands with soap and water/ alcohol based hand rub after any direct contact with patients.	Always Often Seldom Never	1 2 3 4
412	Give reasons if your response to Q 411 is 2, 3 or 4	-Water and soap alcohol based hand rub / not available -It is a waste of time and it	1 2

Increases patient waiting time   Not all patient contact is infectious   A   If no poto vou use personal protective equipments		1	T • . • • • • • • • • • • • • • • • • •		
- Not all patient contact is infectious — 1t is costly — other specify			increases patient waiting		
Part five :- personal protective equipments   1				3	
Part five :- personal protective equipments   Yes   1   If no goto 501			-		
Part five :- personal protective equipments  501 Do you use personal protective equipments  For a protective equipment  502 If Yes to Q501, which one?  If Yes to Q501, which one?  If Yes to Q501, which one?  Boots/ covered shoe Eye protectors / goggle Somask 66  Eye protectors / goggle Somask 66  Examination glove 77  Gown 88  Other specify 99  503 If your answer is No to Q 501, Why?  If your answer is No to Q 501, which one?  Soli, Why?  Soli, Why?  Soli, Why?  Soli, Why?  Soli, Why?  Soli, Why?  Soliding in the protective equipments  Soliding in the protective equipment No 2 2 goto 501  If your answer is No to Q 501, which one Q 501, which which Q 501, which which Q 501, which which Q 501, which which Q 501, which Q			infectious	4	
Part five :- personal protective equipments   Yes   Do you use personal protective equipment   No   2   goto 501			-It is costly	99	
Do you use personal protective equipment   Yes   No   2   2   2   2   2   2   2   2   2			-other specify		
Protective equipment   No   2   goto 501		Part five :- personal prote		•	
Protective equipment   No   2   goto 501	501			1	If no
Solution			No	2	goto 501
Utility glove/ double glove Head cover 3 Boots/ covered shoe 4 Eye protectors / goggle 5 Mask 6 Examination glove 7 Gown 8 Other specify 99 Sol, Why? Difficult to work with 1 Not always necessary 2 Uncomfortable 3 Out of stock/not available other specify 99 Strategy for reducing risk of transmission of organism.  505 When do you use gloves? For all people when needed for only HIV Suspected 2 Cases For only HIV Positive cases For only HIV Positive cases For procedures which needs gloves Other specify 1 Often 2 Seldom 3 Never 4 Seldom 3 Seld	502	1 1	Apron	+	
Head cover   3   Boots/ covered shoe   4   Eye protectors / goggle   5   Mask   6   Examination glove   7   Gown   8   Other specify   99					
Boots/ covered shoe Eye protectors / goggle Mask 6 Examination glove 7 Gown Other specify 99  501 If your answer is No to Q 501, Why?  502 Uncomfortable Care contacts is a useful strategy for reducing risk of transmission of organism.  505 When do you use gloves?  506 I wear gloves for contact with body fluids, non-intact skin and mucous membrane  507 Give reasons if your response to Q 506, is 2,3 or during procedures likely to generate splashes of blood  508 I wear glovedares likely to generate splashes of blood  509 I wear gown/plastic apron during procedures likely to generate splashes of blood  500 I was gover for contact with body fluids, non-intact skin and mucous membrane  500 I wear gloves for contact with use of during procedures likely to generate splashes of blood  501 I wear gown/plastic apron during procedures likely to generate splashes of blood  502 I wear gown/plastic apron during procedures likely to generate splashes of blood  503 I wear gown/plastic apron during procedures likely to generate splashes of blood  504 I wear gown/plastic apron during procedures likely to generate splashes of blood					
Eye protectors / goggle Mask 6 Examination glove 7 Gown Other specify 99  503 If your answer is No to Q 501, Why?  504 Glove use for all patient care contacts is a useful strategy for reducing risk of transmission of organism.  505 When do you use gloves?  506 I wear gloves for contact with body fluids, non-intact skin and mucous membrane  507 Give reasons if your response to Q 506, is 2,3 or 4  508 I wear gown/plastic apron during procedures likely to generate splashes of blood  508 I wear gown/plastic apron during procedures likely to generate splashes of blood  509 I wear gown/plastic apron during procedures likely to generate splashes of blood  509 Other specify 99  500 Difficult to work with 1 Not always necessary 2 Uncomfortable 0 Strongly agree A Govenomental Strongly agree A Strongly agree A Strongly disagree 5  507 Give reasons if your response to Q 506, is 2,3 or 4  508 I wear gown/plastic apron during procedures likely to generate splashes of blood					
Mask   Examination glove   Gown   8   Gown   99   Gown					
Examination glove Gown Other specify 99  503 If your answer is No to Q 501, Why?  Difficult to work with 1 Not always necessary 2 Uncomfortable 3 Out of stock/not available Other specify 99  Strongly agree 1 Agree 2 Strongly disagree 4 Strongly disagree 5  For all people when needed For only HIV Suspected cases 3 For only HIV Positive cases For procedures which needs gloves Other specify  1 Seldom 3 Never 4  Soldom 3 Never 4  I wear gloves for Contact with body fluids, non-intact skin and mucous membrane Soldom 1 wear gloves for Contact with body fluids, non-intact skin and mucous membrane Soldom 1 wear gloves for Contact with body fluids, non-intact skin and mucous membrane Soldom 1 wear gloves for Contact with body fluids, non-intact skin and mucous membrane Soldom 1 wear gloves for Contact with body fluids, non-intact skin and mucous membrane Soldom 1 wear gloves for Contact with body fluids, non-intact skin and mucous membrane Soldom 3 Never 4  Lack of supplies Discomfort with use of gloves 3 Might cause fear in patients Other (specify)  Always 1 Often 2 Seldom 3  I wear gown/plastic apron during procedures likely to generate splashes of blood Seldom 3 Seldom 3					
Gown Other specify 99  503 If your answer is No to Q 501, Why?  504 Olive use for all patient care contacts is a useful strategy for reducing risk of transmission of organism.  505 When do you use gloves?  506 I wear gloves for contact with body fluids, non-intact skin and mucous membrane shand mucous membrane response to Q 506, is 2,3 or 4  508 I wear gown/plastic apron during procedures likely to generate splashes of blood  509 Difficult to work with 1 Not always necessary 2 Uncomfortable 3 Out of stock/not available 4 Other specify 99  500 Strongly agree 1 Agree 2 Strongly agree 4 Strongly disagree 5 Strongly disagree 5 Strongly disagree 5 Strongly HIV Suspected 2 Cases 3 For only HIV Suspected 2 Cases 3 For only HIV Positive cases 4 For procedures which needs gloves Other specify 1 Discomfort with use of 2 Gloves 3 Might cause fear in patients Other ( specify) 1 Discomfort with use of 2 Gloves 3 Might cause fear in patients Othen 2 Seldom 1 Discomfort with use of 2 Gloves 3 Might cause fear in patients Othen 2 Seldom 1 Discomfort with use of 2 Gloves 3 Might cause fear in patients Othen 2 Seldom 2 Seldom 3					
Other specify 99   99   503   If your answer is No to Q 501, Why?   Difficult to work with Not always necessary 2   2   Uncomfortable 3   Out of stock/not available 4   Other specify 99   99   504   Glove use for all patient care contacts is a useful strategy for reducing risk of transmission of organism.   Strongly agree   1   Agree   2   Don't know 3   Disagree   4   Strongly disagree   5   505   When do you use gloves?   For all people when needed   For only HIV Suspected   2   Cases   For procedures which needs gloves   Other specify   Often   2   Seldom   3   Never   4   Seldom   3   Seldom   3   Never   4   Seldom   3   Seldom   Seldom   3   Seldom   3   Seldom   Seldom   3   Seldo				_	
Solity our answer is No to Q   Solity with					
Soli, Why?   Not always necessary Uncomfortable   3   Out of stock/not available   4   Other specify   99	502	IC : N O		+	
Uncomfortable 0ut of stock/not available 0ut of stock not of stock now 0ut of st	503	· · · · ·			
Out of stock/not available Other specify   99		501, Why?			
Other specify					
Solition   Strongly agree   1   Agree   2   Don't know   3   Disagree   4   Strongly disagree   5   Strongly disagree   1					
care contacts is a useful strategy for reducing risk of transmission of organism.  Disagree Strongly disagree 5  505 When do you use gloves? For all people when needed For only HIV Suspected cases For procedures which needs gloves Other specify  The procedures which needs gloves of the skin and mucous membrane Seldom Never 4  507 Give reasons if your response to Q 506, is 2,3 or 4 Sign of the skin and mucous membrane South of the specify of the skin people when needed for only HIV Positive cases for procedures which needs gloves Other specify 1  Always 1  Often 2  Seldom 3  Never 4  507 Give reasons if your response to Q 506, is 2,3 or 4  I wear gown/plastic apron during procedures likely to generate splashes of blood Seldom 3  I wear gown/plastic apron during procedures likely to generate splashes of blood Seldom 3			<del>-</del>		
strategy for reducing risk of transmission of organism.    Don't know Disagree	504				
transmission of organism.  Disagree Strongly disagree 5  When do you use gloves?  For all people when needed For only HIV Suspected cases For only HIV Positive cases For procedures which needs gloves Other specify  I wear gloves for contact with body fluids, non-intact skin and mucous membrane  Often Seldom Never  Lack of supplies Discomfort with use of gloves Might cause fear in patients Other (specify)  I wear gown/plastic apron during procedures likely to generate splashes of blood  Disagree Strongly disagree 5  For all people when needed 1 For only HIV Suspected 2 cases For only HIV Positive cases 4 For procedures which needs gloves Other specify  Lack of supplies Discomfort with use of gloves Always Other (specify) Often 2 Seldom 3 Might cause fear in patients Other Often 2 Seldom 3 Might cause fear in patients Other Seldom 3 Seldom 3  Always 1 Often 2 Seldom 3 Seldom 3  Seldom 3  Seldom 3			_		
Strongly disagree   5		strategy for reducing risk of		3	
So		transmission of organism.	Disagree	4	
For only HIV Suspected cases For only HIV Positive cases For procedures which needs gloves Other specify  506 I wear gloves for contact with body fluids, non-intact skin and mucous membrane  507 Give reasons if your response to Q 506, is 2,3 or 4  508 I wear gown/plastic apron during procedures likely to generate splashes of blood  For only HIV Suspected 2 3 Have Supplied Always Often 2 Seldom 3 Never  Lack of supplies Discomfort with use of 2 gloves Might cause fear in patients Other (specify)  Always Often 2 Seldom 3 Might cause fear in patients Other (specify)  508 Seldom 3  Seldom 3  Always 1 Often 2 Seldom 3  Might cause fear in patients Other (specify)  508 Seldom 3  Seldom 3			Strongly disagree	5	
For only HIV Suspected cases For only HIV Positive cases For procedures which needs gloves Other specify  506 I wear gloves for contact with body fluids, non-intact skin and mucous membrane  507 Give reasons if your response to Q 506, is 2,3 or 4  508 I wear gown/plastic apron during procedures likely to generate splashes of blood  For only HIV Suspected 2 3 Have Supplied Always Often 2 Seldom 3 Never  Lack of supplies Discomfort with use of 2 gloves Might cause fear in patients Other (specify)  Always Often 2 Seldom 3 Might cause fear in patients Other (specify)  508 Seldom 3  Seldom 3  Always 1 Often 2 Seldom 3  Might cause fear in patients Other (specify)  508 Seldom 3  Seldom 3	505	When do you use gloves?	For all people when needed	1	
cases For only HIV Positive cases For procedures which needs gloves Other specify  The war gloves for contact with body fluids, non-intact skin and mucous membrane  The specify  The speci			_ = =	2	
For only HIV Positive cases For procedures which needs gloves Other specify  506 I wear gloves for contact with body fluids, non-intact skin and mucous membrane Seldom Never  507 Give reasons if your response to Q 506, is 2,3 or 4 Bive reasons if your for procedures which needs gloves Often Seldom Never  Lack of supplies Discomfort with use of gloves Might cause fear in patients Other (specify)  508 I wear gown/plastic apron during procedures likely to generate splashes of blood  For only HIV Positive cases 4 99  1 0ften 2 2 3 Might cause fear in patients Other (specify)  Often 2 3 3 3 3 3 4 4 508 Seldom 3 508 Seldom 3			· ·	3	
For procedures which needs gloves Other specify  506 I wear gloves for contact with body fluids, non-intact skin and mucous membrane  507 Give reasons if your response to Q 506, is 2,3 or 4  508 I wear gown/plastic apron during procedures likely to generate splashes of blood  For procedures which needs gloves Always  1  Often 2  Seldom Never 4  Lack of supplies 1  Discomfort with use of 2  gloves Might cause fear in patients Other (specify)  2  Always 1  Always 1  Often 2  Seldom 3  Might cause fear in patients Other (specify)  508 I wear gown/plastic apron during procedures likely to generate splashes of blood  Seldom 3					
gloves Other specify  506 I wear gloves for contact with body fluids, non-intact skin and mucous membrane  507 Give reasons if your response to Q 506, is 2,3 or 4  508 I wear gown/plastic apron during procedures likely to generate splashes of blood  508 I wear gown/plastic apron during Seldom Seldom Seldom  1  1  1  2  508 Often 2  508 Seldom 3  Might cause fear in patients Other (specify)  508 Often 2  508 Seldom 3  Always 1  Often 2  Seldom 3  Might cause fear in patients Other (specify)  508 Seldom 3  Seldom 3			<b>,</b>		
Other specify			<u> -</u>		
506I wear gloves for contact with body fluids, non-intact skin and mucous membraneAlways Often1507Give reasons if your response to Q 506, is 2,3 or 4Lack of supplies Discomfort with use of gloves Might cause fear in patients Other (specify)1508I wear gown/plastic apron during procedures likely to generate splashes of bloodAlways Often Seldom1			1 -		
with body fluids, non-intact skin and mucous membrane  Seldom Never  4  507 Give reasons if your response to Q 506, is 2,3 or 4  Might cause fear in patients Often Often Seldom Never  Lack of supplies Discomfort with use of 2 gloves Might cause fear in patients Often Often Seldom 3  Never  Lack of supplies Discomfort with use of 2 gloves Always Ofter (specify)  Often Seldom 3  Never  Lack of supplies 1  Discomfort with use of 2 gloves Always Ofter (specify) Seldom 3  Might cause fear in patients Often Seldom 3  Might cause fear in patients Often Seldom 3  Seldom 3  Seldom 3  Seldom 3  Seldom 3	506	I wear gloves for contact		1	
skin and mucous membrane  Seldom Never  4  507 Give reasons if your response to Q 506, is 2,3 or 4  Discomfort with use of 2 gloves 3 Might cause fear in patients Other ( specify)  508 I wear gown/plastic apron during procedures likely to generate splashes of blood  Seldom  3  Never 4  Discomfort with use of 2 gloves 3  Might cause fear in patients Often 2  Seldom 3  Always 1  Often 2  Seldom 3		_	1		
Never  Sor Give reasons if your response to Q 506, is 2,3 or 4  Solution I wear gown/plastic apron during procedures likely to generate splashes of blood  Never  Lack of supplies  Discomfort with use of 2  gloves  Might cause fear in patients Other (specify)  Often  2  Seldom  Seldom  3		•			
507 Give reasons if your response to Q 506, is 2,3 or 4 Discomfort with use of 2 gloves 3 Might cause fear in patients Other ( specify)		skin and mucous memorane			
response to Q 506, is 2,3 or 4 Discomfort with use of 2 gloves 3 Might cause fear in patients Other (specify)  508 I wear gown/plastic apron during procedures likely to generate splashes of blood  Piscomfort with use of 2 Always Other (specify)  Often 2 Seldom 3	507	Cive reasons if your			
during procedures likely to generate splashes of blood  gloves  Might cause fear in patients Other (specify)  Always  Often  2  generate splashes of blood Seldom  3  Might cause fear in patients Other (specify)  2  3  4  Often  2  Seldom 3	307	1 ·			
Might cause fear in patients Other (specify)  508 I wear gown/plastic apron during procedures likely to generate splashes of blood  Might cause fear in patients Other (specify)  1 Often 2 Seldom 3					
Other ( specify)  508 I wear gown/plastic apron during procedures likely to generate splashes of blood Seldom 3		4			
508 I wear gown/plastic apron during procedures likely to generate splashes of blood Seldom 1  Often 2  Seldom 3				99	
during procedures likely to generate splashes of blood Seldom 2  Seldom 2			<u> </u>		
generate splashes of blood Seldom 3	508		1		
or body fluid Never 4		-		3	
		or body fluid	Never	4	

509	Give reasons if your response	Lack of supplies	1
307	to 508, is 2, 3 or 4	Discomfort with use of it	$\begin{bmatrix} 1 \\ 2 \end{bmatrix}$
	10 300, 18 2, 3 01 4	Might cause fear in patients	$\begin{bmatrix} 2 \\ 3 \end{bmatrix}$
<i>5</i> 10	T	Other ( specify)	99
510	I wear a mask and eye	Always	1
	protection for procedure	Often	$\begin{bmatrix} 2 \\ 2 \end{bmatrix}$
	likely to generate	Seldom	3
	droplets/splash of blood or	Never	4
	body fluid		
511	Give reasons if your response	Lack of supplies	1
	to 510 is 2, 3 or 4	Discomfort with use it	2
		Might cause fear in patients	3
		Other ( specify)	99
512	I cover all cuts and abrasions	Always	1
	with a water proof dressing	Often	2
		Seldom	2 3
		Never	4
513	Give reasons if your response	Lack of supplies	1
	to 512, is 2, 3 or 4	Discomfort with use it	2
		Might cause fear in patients	3
		Other (specify)	99
514	I wear Boots/ covered shoe in	Always	1
	my working environment	Often	2
		Seldom	3
		Never	4
515	Give reasons if your response	Lack of supplies	1
	to 514, is 2, 3 or 4	Discomfort with use it	2
	, ,	Might cause fear in patients	3
		Other ( specify)	99
516	In your health facility soiled	Using laundry machine	1
	linen is washed by	Using hand	$\begin{bmatrix} 1 \\ 2 \end{bmatrix}$
	inion is washed by	Other specify	99
517	Give reasons if your response	No laundry machine	1
317	to 514, is 2, 3	None functional of it	$\begin{bmatrix} 1 \\ 2 \end{bmatrix}$
	10 514, 18 4, 5	TYONE TUNCHONAL OF IT	<i>L</i>

	Part six safe waste management	į		
601	Where do you dispose sharp	-open pail	1	
	materials or used needles?	-in sharp and liquid proof container	2	
		without disassembling		
		-in sharp and liquid proof container	3	
		after disassembling		
		-Mixed with other wastes/rubbish	4	
		- Other specify	99	
602	Are there any sharp/needle	Yes	1	
	collection box?	No	2	
		Not available	3	
603	If yes type of sharp collection	Safety box/card box	1	
	material	Plastic pail with lid	2	

		Plastic pail without lid	3	
		Other specify	99	
604	What goes in to safety box?	-Disposable syringe with needles	1	
		-lancets	2	
		-Other contaminated sharps	3	
		-empty vial	4	
		-cotton pads	5	
		-dressing materials	6	
		-bags or extension tubes	7	
		-latex gloves	8	
		-other	99	

	Part seven safe injection		
701	What do you think the main reasons for reuse of syringe and needles?	no reuse of syringe & needle Shortage of supply Lack of knowledge Carelessness To reduce the cost of treatment Other specify	1 2 3 4 5 99
702	After giving injection or drawing blood from the patient	I do not recap used needles I remove needles from the disposal syringe I bend needles by hand to prevent injury to other health worker I recap used needles Other specify	1 2 3 4 99
703	When I discard used needles and sharps, I use	any available container a dust bin covered with plastic a closed dust bin a puncture proof container/safety box	1 2 3 4
704	Have you had needle stick or sharp injury in the last one year?	Yes No Don't Know	1 2 3
705	If yes how did you sustain the injury?	-During recapping -By sudden movement of the patient -During sharp collection -Other specify	1 2 3 99
706	Is there any prophylaxis to HIV after exposed to injury by needle/ sharp?	Yes No Don't Know	1 2 3
707	Do you take post exposure prophylaxis (PEP) after injury?	Yes No	1 2
708	Is there responsible person for conducting incidence activities in your facility?	Yes No don't k <del>1</del> 70w	1 2 3

s.No	Practice item		Yes	No	Remark
1	Do you apply antiseptic hand rub to clean	hands?			
2	Did you practice high-level disinfection	where sterilization			
	not applicable?				
3	Do you use all Personal Protective Equip	ment's (PPE) to			
	prevent the risk of acquiring and/or transi	mitting infection?			
4	Did you segregate healthcare wastes?				
5	Do you incinerate or bury used sharp mat	erials			
6	Do you incinerate or bury used sharp	Every 24 hours			
		Every 2 days			
	Materials	Immediately w			
		it is soiled			
		I don't know			
7	For how long do you soak reusable	10 Min			
	medical instruments in chlorine solution?	1 hour			
		24 hours			
		24 hour			
		5 min			
8	How often do you use glove (both hands)	Always			
		Sometimes			
		Never			
9	Do you wear the necessary perso	Always			
	protective equipment (PPE) such as glov	Sometimes			
	apron, goggles and mask, if splashes	Never			
	spills of any body fluids are likely?				
10	Where do you usually put sharp	In high traffic are			
	Di1h0	At corridor			
	Disposal boxes?	Any where			
		Hand reach area			

አመ	3 0 A A
ሰላምታ	
የመረጃ ገለፃ ቅፅ	
መ <sub>ጠ</sub> የቅ	

ይህ ዱራሜ ፣ ሺሽቾ ፣ ዶዮንና ፣ ሙዱላ፣ ሆስፒታሎች ላይ ስለ ብክለት መከላከል ስራ በህክምና ባለሙያዎች ላይ ለሚደረገው ጥናት መረጃ ለመስጠት ነው፡፡

የዚህ ጥናት አላማ ብክለት መከላከል ስራ በህክምና ባለሙያዎች ተያያዥ ጉዳዮች ላይ መረጃ ለመስጠት ነው፡፡ ይህ ጥናት የሚመለከተው አካል የአገልግሎት ጥራት ለማሻሻል ለሚያደርጉት ጥረት እንዲሁም ውሳኔ ሰጪዎች ጥቅም ይኖረዋል፡፡

ለዚህም በአሁኑ ጊዜ ያለው መረጃ በሆስፒታሉ ብክለት መከላከል ስራዎች ውስጥ በመሰራት ካሉት ባለሙያዎች መጠየቅ በማድረግ ይሰበሰባል፡፡ የሚጠየቁት ባለሙያዎች በከፊል ወይም ሙሉ በሙሉ ላለመሳተፍ መብት ያላቸውን ሲሆን የመረጃው ሚስጥራዊነት የሚጠበቅ ይሆናል፡፡ለዚህም ተጠያቂስም መፃፍ አያስፈልግም፡፡ በጥናቱ ላይ መሳተፍ ምንም ጉዳት ወይም ስጋት አያስከትልም፡፡

## የፍቃደኝነት መጠየቂያ ቅጽ

ስለዚህ በዚህ ጥናት ላይ እንዲሳተፉ በትህትና እጠይቃለሁ፡፡ ጥናቱን ጊዜ ወስደው መረዳት እና ለመሳተፍ ወይም ላለመሳተፍ መወሰን የራስዎ መብት ነው፡፡ አንዳንድ ጥያቄ መመለስ ካልፌለጉ የማይገደዱ ሲሆን መጠይቁን በፈለጉ ጊዜ ጣቆም ይችላሉ፡፡ሆኖም የእርስዎ ትብብርናት ክክለኛ መልስ ቢሰጡም ምስጋናዬ ከፍተኛ ይናል፡፡ መጠየቁ 30-40 ደቂቃ ሊወስድ ይችላል፡፡

ስለጥናቱ የበለጠ ለጣወቅ ከፌለጉ የጥናቱ ዋና ተጠሪ ተስፋልደት ጣርቆስ አደሩ በዚህ አድራሻ ጣግኘት ይቸላሉ፡፡ስልክ 0942-50-11-01 ኢሜይል lidetlidet2@gmail.com

የፍቃደኝነት ቅጽ
ጠያቂ፡- የፍቃደኝነት ቅጹን ለተጠያቂው እባክዎ ይስጡና ያብራሩ፡፡ከላይ የተ <i>ገ</i> ለጸውን <i>መረጃ በመረዳ</i> ት በተናቱ ላይ
ለመሳተፍ ፍቃደኛነዎት?
አዎ ከሆነ ይቀጥሉ
አይደለም ከሆነ ያቁሙ
የጠያቂው ስም
የሱፕርቫይዘር ስም

-10		1 -11	10-11-10
መለያ		<i>ሞ</i> ልስ	የመልስመለያ
101	ጾታ	ወንድ	1
		ሴት	2
102	ዕድሜ	ዓመት	
103	የኃብቻሁኔ	gan.	1
		ያሳንባ የተፋታ	2
		የሞተበት	3
101	የሙያአይነት		4
104	100-3 V2 61	ዶ/ር ነርስ	1
		ለብራቶሪ	2
		አዋላጅ	3
105	የስራልምድበዓመት	ዓመት	4
105	በሳምትየምትሰራበትሰዓት	40 በታች	1
106	1012 117 111041111171	40 HFT	1 2
		40 ከ40 በላይ	3
107	የትምህርትደረጃ	ዲፕሎማ	1
107	117 Valman	የመጀመሪያዲግሪ	2
		<i>ሁለተኛዲግሪ</i> ናከዚያበላይ	3
			3
108	የጉበትበሽታመከላከያክትባትወስደኃል/ሽ	አዎ	1
		አይደለም	2
109	ካልወሰዱለምን?	እውቀቱየለኝም እስ	1
		ክትባቱየለም	2
		ውድስለ <i>ሆነ</i> ሌላካለ	3
			4
110	ተቋሙየብክለትመከላከያጣጣቀሻማኗልአለው?	አ <i>ወ</i>	1
		አይደለም	2
111	ከማጣቀሻውማኗል <i>ጋ</i> ርተላምደሀል/ሽ	አዎ አይደለም	1
440			2
112	ስለብክለትመከላከያስልጠናወስደህክ/ሽታው ቃለህ/ሽ	አዎ አይደለም	1
heva	 ስትየጠቅላላእውቀትጥያቄዎች	tipoatti	2
301	ስለብክለትማከላከልሰምተህታው ቃለህ/ሽ?	አዎ	1
301	יווייונוניז אויינונגנוט איט ש אונטן וו:	አይደለም	$\begin{bmatrix} 1 \\ 2 \end{bmatrix}$
302	የእጅጓንትብክለትንሙሉበሙሉይከላከላል	አዎ	1
302	,	አይደለም	2
303	<u>እጅንበውሃናበሳሙናወይምለእጅጽዳትበተዘ</u> ጋጀውበአልኮልው <u></u> ህድማጽዳትበሽታ	አዎ	1
505	ንየማስተላለፍዕድልይቀንሳል	አይደለም	2
304	<u>እጅንበውሃናበሳሙናወይምለእጅጽዳትበተዘ</u> ጋጀውበአልኮልውህድማጽዳትእጅበ	አዎ	1
001	ሚታይቆሻሻካልቆሸሸበቀርያውነው	አይደለም	2
305	የእጅጓንትየሚያስፈልገውየደምንክኪሲኖርብቻነው	አዎ	1
		አይደለም	2
306	ስራከመስራትበፊትእጅንማጽዳትተገቢነው	አዎ	1
		አይደለም	2
307	የቲቢበሽታአምጭህዋሳትከቲቢበሽተኛከሚወጣውትንፋሽውስጥይገኛል	አዎ	1
		አይደለም	2
308	የሚታይቆሻሻከሌለበስተቀርበሁለትታካሚዎችመሀልየእጅጓንትመቀየርአያስፈልግ	አዎ	1
<u></u>	gr gr	አይደለም	2
309	ክሎሪን 0.5% ውህድእንዴትእንደሚዘ <i>ጋ</i> ጅታው <i>ቃ</i> ለህ/ሽ	አዎ	1

		አይደለያ	Ю	2	
			ታማሚዎቹምጠብቁት የሁሉምታማምዎችንት አይደለም ዉድነዉ ልሳ		3 4 99
ክፍልዖ	ምስት፡- እራስንመጠበቅያመሳርያ ስለመጠቀም				

310	ሴፍቴቦክስ <i>መዘጋ</i> ትአለበት ¾ ኛውሲሞላነው	አዎ አይደለም	1
boal	1 01 × 20 m . C	прант	2
	አራትየእጅንጽሀና		
401	በእስታንዳርድፐርኬሽንመሥረትእጅማጽዳትየሚያስፈልገው	-ታካሚንከመንካትበፊር	1
		-በ 2 <i>ታ</i> ካሚ <i>ዎችመሀ</i> ል	2
		-ጓንትካወለቁበኃላ	3
		-የሰ <i>ወነት</i> ፈሳሽከነኩበ <i>ኃ</i> ላ	4
		-ከስራበፊትናበኃላ	5
		-ሌላካለ	6
402	ስራላይእጅህን/ሽታጸዳለህ/ሽ?	አዎ	1
102	the springer of the transfer	አይደለም	2
403	እጅህን/ሽለማጽዳትየምት <sub>ጠ</sub> ቀመው/ሚምንድነው?	ውሃናሳሙና	1
		በአልኮልየተሰራየእጅማጽጃ	2
		ሌላካለ	3
404	በአልኮልየተሰራውንየእጅጣጽጃየምትጠቀመው/ሚመቼነው?	እጅበሚታይቆሻሻሲበ <mark>ከ</mark> ል	1
		በሚታይቆሻሻሲበከል	2
		ሌሳካለ	3
405	<u>እ</u> ጅህን/ሽንመቼመቼታጸዳለህ/ለሽ?		
406	ስራከመጀመሪበፊት	አዎ Lagar	1
		አይደለም	2
407	ስራከጨረሽኩበኃላናየሰውነትፈሳሽሲነካካኝ	አዎ አልያ	1
		አይደለም	2
408	ታካሚከነካውበኃላ	አዎ አይደለም	1
	007 h 00 1 h 0 d 1	አዎ	2
409	<u></u>	ለዎ አይደለም	1
440	የታካሚአከባቢከነካውበኃላ	አዎ	2
410	₹₹**(PZA(()(),(),(),(),(),(),(),(),(),(),(),(),(	አይደለም	1 2
411	አጅህን/ሽንበውሃናሳ <del>መ</del> ናወይምአልኮልባለበትየእጅማጽጃምታጻዳው/ <u>ጂ</u> ው	ሁልጊዜ	1
		አልፎአልፎ	2
		አንዳንኤ	3
		በጭራሽ	4
412	<i>መ</i> ልስህ 2፣3፣4 ከሆነለምን?	ውሃናሳሙናወይምበአልኮልየተዘ	1
		<i>ጋ</i> ጀየእጅጣጽጃስለጣይኖር	2
		የሰዓትብክነትስለሆነ የታካሚንሰዓትመግዳልስለሆነ	3
		12 45 FWILLIAM IMMUL	4
	<u> </u>		

<b>5</b> 01	3 / A3amhAh OanACOO JahanA.	አዎ	
501	<i>እ</i> ራስንመከላኬያመሳርያይተቀማሉ		1
		አይደለም	2
502	ለጥያቄ.ቁ 501 አዎከሆነምለሽዎየትኛዉነነዉሚ <sub>ጠ</sub> ከሙት	አፐሮን	1
302	1113 8. k 201 W 110 W 111 W 1 I I I I I I I I I I I I I I I	ጉአንት	
		ሽፍ <i>ንጫጣ</i>	2
			3
		የአይንመከላከያ	
		ማስክ	4
			5
		 <i>ጋ</i> ዎን	6
			_
		ሌሎችን	7
			8
			99
<b>500</b>	1 m 0 t 1 m 0 m 1 m 1 m 1 m 1 m 1 m 1 m 1 m 1 m	ከስራ-ጋርይከብዳል	
503	ለጥያቄ.ቁ 501 አዎከሆነምለሽዎ፡- ለምን		1
		ሁሌአስፈላጊአይደለም	2
		አይመችም	3
		አይ <i>ገኝ</i> ም	
		በሌላ	4
		1116-1	99
504	ህክሚናበምሰጥበትጊዜ <i>ጉ</i> አንትማድሬግጥቃቅንትዋሳትእ <i>ን</i> ዳይተላል <i>ፉመ</i> ከላከ <i>ያመንገ</i> ድነዉ	በጣምእስማማለዉ	1
304	on the title dollar bearing the title problem title there.	እስማማለዉ -	
			2
		<i>እኔእንጃ</i>	3
		አልስ <i>ጣጣ</i> ም	
		በጭራሽአልስማማመ	4
			5
505	<i>መቼ</i> ነዉ <i>ጉ</i> አንትምትጠቀመዉ	ለሁሉምሰዎቸእንደአስፈላግነቱ	1
505	a. PlantMill Hilla.m		
		HIV	2
		በደማቸዉዉሰጥይኖርባቸዋለተብሎለ	
		ምንምቱሰዎችብቻ	2
		HIV	3
		በደማቸዉዉስጥላልባቸዉስዎችብቻ	4
			99
		<i>ጉ</i> አንትእንድትጠቀምለም <b>ፈ</b> ል <i>ጉ</i>	
		ሌላያልተተቀሰ	
506	ከሰዉነትለሚፆጡፈሳሾችንኪክ፣	<i>ሁ</i> ሌ	1
	ቀለልላለቆዳንክኪእናለዉስጥሰዉንትንክኪጉንትምተቀመዉ	ብዙጊዜ	
		አንዳንዴ	2
		በጭራሽአሊጠቀምም	3
		11 6 CHAIGHT 7 7	4
F07	ለመሐሐመር <u>የባር መ</u> ለጃወ <u>ገናጋ መ</u> በመ ለ ካኒያኒመለመሙ <u></u> ኒ በ ኒመን በ አ	<i>አቅ</i> ምስለሌለን	
507	ለጥቄቁጥር 506 ሚሳሽዎ 2፣3 ወይም 4 ከሆነምሳዎምክኒያተዎንይስጡ		1
		ለስራስለማዩመች	2
		ታጣምዎቹእንድፈሩልደርጋቸዉስለምች	3
		ል	
		በሌላምክንት	99
F00	በመመበመበለመ እንደ ለማል ነው በመጀል በሃው መልኦ ማልኝ ዓመን /መኔኦ ነ ኤኒ መልን መኔ ላ አ	<i>ሁ</i> ሌ	1
508	ደምወይምየሰዉነትፈሳሽልረጭበምችልባቸዉፕሮሲጀሮችጋዎን/ፕላስቲክአፕሮንምለብሰዉ		1
		ብዙ ጊዜ	2
		አንዳነዴ	3
		በጭራሽ	_
			4

50 9	ለተያቄቁተር 508 ምሽዎ 2፣3 ወይም 4 ክሆነምክኒያትዎንይስጡ	በአቅርቦትእጥረት ተለብሶለስራሰለጣይመች ታጣምዎቹእንድፈሩልደር <i>ጋ</i> ቸዉስለ ምችል በሌላምክንት	1 2 3 9	
51	ደምወይምየሰዉነትፈሳሽልንጠባጠብበምችልባቸዉፐሮሲዉጀሮችለይያአፍ <i>መ</i> ሸፈ ኛ(ማስክ) እናየአይንምጠበቅያማደርንዉ	ሁሌ ብዙ ጊዜ አንዳኒዴ በጭራሽ	1 2 3 4	
51 1	ለተያቄቁጥር 510 ምሽዎ 2፣3 ወይም 4 ክሆነምክኒያትዎንይስጡ	በአቅርቦትእተረት ተሰብሶለስራስለማይመች ታማምዎቹእንድፈሩልደር <i>ጋ</i> ቸዉስለ ምቸል በሌላምክንት	1 2 3 9 9	
51 2	የትኛዉንየሰዉነትመቆረጥናመጩሜርዉሃበማያስገባቁስልማሽግያማሽገዉ	ሁሌ ብዙ ጊዜ አንዳነዴ በጭራሽ	1 2 3 4	
51 3	ለተያቄቁተር 512 ምሽዎ 2፣3 ወይም 4 ክሆነምክኒያትዎንይስጡ	በአቅርቦትእጥረት ተለብሶለስራሰለማይመች ታማምዎቹእንድፈሩልደር <i>ጋ</i> ቸዉስለ ምቸል በሌላምክንት	1 2 3 9	
51 4	በስራቦታዬሽፍንጫማማደርገዉ	ሁሌ ብዙ ጊዜ አንዳነዴ በጭራሽ	1 2 3 4	
51 5	ለተያቄቁጥር 514 ምሽዎ 2፣3 ወይም 4 ክሆነምክኒያትዎንይስጡ	በአቅርቦትእጥረት ተለብሶለስራሰለጣይመች ታጣምዎቹእንድፈሩልደር <i>ጋ</i> ቸዉስለ ምቸል በሌላምክንት	1 2 3 9	
51 6		ማጠብያማሺንበመተቀም በሰዉእጅ	1 2	

		ሌላ	9	
			9	
51	ለጥያቄቁጥር 514 ምለዎ 2 ወይም 3 ከሆነምክኒያትዎምንድነዉ	<i>ማ</i> ጠብ <i>ያማሽን</i> የለም	1	
7		የንንዘብአቅምየለንም	2	

601	ድስት፡- ተግቢየቆሻሻአዎ <i>ጋ</i> ንድ ስለታ <i>መ</i> እቃወችንወይምመርፌወችንየትነዉምዋሉት	በክፍተባልዲ	1
-			2
			3
		ከሌላቆሻሻአንድለይ	4
		ሌላ	99
602	የስለታምእቃዎቸወይምመርፌመጣያ/ጣጠራቀምያአለ	አ <b>ለ</b>	1
		የለም	2
			3
603	አለከ <i>ሆነሞ</i> ልስዎምንዓይነት		1
		የላስቲክባለዲከሊድ <i>ጋ</i> ር	2
		የሳስቲክባልዲያለሊድ	3
		ሌላ	99
604	ምንድነዉወደሴፍቲቦክስሚጣለዉ	ስርመጅሕናመርፌ	1
		ላንሴት	2
		ሌሎቸየተበከሉስለታም <i>መ</i> ሳርዎች ባዶብልቃጦች	3
		ተለግጨታ፣ ግ	4
		የቁስልማሸባያመሳርያዎች	5
			6
		<i>ጉ</i> አነቶች	7
		ሌላ	8
			99

ክፍልሰባ	lት፡-		
701	መርፌናስርንጅድ <i>ጋ</i> ም /በአንዱከአንድበላይጊዜምጠቀሙበትምክንትለምንይመስል ዎታለ	ከአንድበላይጊዜጥቅምላይአይዉሉመ የአቅርቦትቸግርስላለ የእዉቀትማነስስላለ በግድየለሽነት የህክምናዉንዎጪለመከነስ ሌላ	1 2 3 4 5 99
702	በመርፌመድሃኒትከዎጉበኻላወይምደምከበሽተኛዉከቀዱበኻ ላ	መርፌዉንመልሼአልከድነዉም መርዉንክስሪንጁእለየዋለዉ ሴሎችሰዎችንእንዳይንዳየመርፌዉንሜፍበእጂአፕፌ ዋለዉ የተጠቀምኩአቸዉንምርፌዎችመልሼእከድናለዉ ሌላ	1 2 3
	01 - tab 07 n 2 - ma 1 0 7 n C & Lan and a 0 7 n		99
703	የተጠቀምኩባቸዉን <i>መርፌዎችን</i> ና ስለታም መሳርዎችን ስፕል	በማንኛዉም በተ <i>ገ</i> ኛዉ ማጠራቀምያ  	1 2 3 4
704	በባለፈዉኣንድአመትመርፌ <i></i> ዎግቶህወይምስለታምነገርቆርጦዎ ትያዉቃል	አዎ አይደለም	1

		<b>እ</b> ኔእንጃ	2
			3
705	<i>አ</i> ዎከሆነምላሽዎምንስደ <i>ርጉነ</i> ዉ	<i>ማ</i> ልሰዉስከድኑ	1
		<i>ታጣሚዉዎ</i> ድዉተንቀሳቅስ	2
		ስለ <i>ታምነገሮች</i> ንስሰበስቡ	3
		ሌላ	99
706	በስለታምእቃወይምበ <i>መረ</i> ፌከተወጉበኻላየHIV	አዎ	1
	<i>መ</i> ከላከ <i>ያ</i> ወስደዋል	አይደለም	2
		<b>እኔ</b> እንጃ	3
707	PEP ወስደዋል	አዎ	1
		አይደለም	2
708		አዎ	1
		አይደለም	2
		እኔእን 	3

ተ.	ድርባቶች		አ	አይደለ	ምርመ
ф			P	go	G
1					
2					
3	ተላላፊ በሽታዎችን ለመከላከል እራስን መከላኬያ መሳርያ ይተቀሳ	<b>ማ</b> ሉ			
4	ከጤናንተቐጡቆሻሻዎቸን ለይተዉ ያስቀምጡ ነበረ				
5	አገልግሎትለይየዋሉስለታምነገሮችንቀብራሉወይምያቃጥላሉ				
6	አገልግሎትለይየዋሉስለታምነገሮችንቀብራሉወይምያቃጥላሉ	በየ 24 ሰዓት			
		በየ 2 ቀን			
		ወድያዉኑ			
	ድጋሚምንለግሉእቃዎችንለምንህልጊዜበክሎራይድዉህድዉስጥዘ	አሳዉ <del>ቅ</del> ም			
7	ድ <i>ጋ</i> ሚምንለባሉእቃዎችንለምንህልጊዜበክሎራይድዉህድዉስጥዘ	ለ 10ደቂቃ			
	ፍዝፈዉያቆሉ	ለ 1ሰዓት			
		ለ 24 ሰዓታት			
		5 ደቂቃ			
8		ሁሌ			
		አን <del>ዳ</del> ነይ			
		በጭራሽ			
9	ጠ <i>ቃሚየሆኑ</i> እራስንመከላኬ <i>ያመ</i> ሳር <i>ያዎች</i>	ሁሴ			
	(አፕሮንጉአንትየአይንመከላከያማስከ/የአፍመሸፈኛ) ይጠቀማሉ	አን <del>ዳ</del> ንኤ			
		በጪራሽ			
10	የስለታምእቃዎችቆሻሻመጣያሳፕንየትቦታያስቀምጣሉ	ሰዉበምበዛበት			
		ኮሪደርለይ			
		የትምቦታ			
		በቅርብበምደርሱበ			
		ትቦታ			

## **Focus Group Discussion Guideline**

Thank you for agreeing to participate. We are very interested to hear your valuable opinion on how the Hospital operates IPC.

The purpose of this study is to assess how health professionals compliant towards infection prevention practices. We hope to learn things that the hospital can use to improve working conditions and other factors that would improve health worker practice towards infection prevention. The information you give us is completely confidential, and we will not associate your name with anything you say in the focus group. We would like to tape the focus groups so that we can make sure to capture the thoughts, opinions, and ideas we hear from the group. No names was attached to the focus groups and the tapes was destroyed as soon as they are transcribed. You may refuse to answer any question or withdraw from the study at any time. We understand how important it is that this information is kept private and confidential. If you have any questions now or after you

have completed the questionnaire, you can always contact a study team member like me, or you can call names and phone numbers are on this form. Please check the boxes on page 2 and sign to show you agree to participate in this focus group.

#### Introduction:

#### 1. Welcome

3 f	and my friend name is ( note taker)	
Maname 10	and my triend name is I note taker)	

Ask the group if anyone has participated in a focus group before. Explain that focus groups are being used more and more often in health and human services research.

- We learn from you (positive and negative)
- Not trying to achieve consensus, we're gathering information
- No virtue in long lists: we're looking for priorities
- In this study, we are doing both questionnaires and focus group discussions. The reason for using both of these tools is that we can get more in-depth information from a smaller group of people in focus groups. This allows us to understand the context behind the answers given in the written survey and helps us explore topics in more detail than we can do in a written survey.

## Logistics

- Focus group will last about average of 1-2 hour
- Feel free to move around
- Where is the bathroom? Exit?
- Help yourself to refreshments

#### 2 Ground Rules

Ask the group to suggest some ground rules. After they brainstorm some, make sure the following are on the list.

- Everyone should participate.
- Information provided in the focus group must be kept confidential
- Stay with the group and please don't have side conversations
- Turn off cell phones if possible

- Have fun
- 2. Turn on Tape Recorder(smart phone)
- 3. Ask the group if there are any questions before we get started, and address those questions.
- 4. Introductions
  - Go around table: job here, where you were born
  - Discussion begins, make sure to give people time to think before answering the questions and don't move too quickly. Use the probes to make sure that all issues are addressed, but move on when you feel you are starting to hear repetitive information.

### Questions:

1 Let's start the discussion by talking what are common standard precaution practices to prevent infection?

- Probes
- Hand hygiene
- PPE
- Safe injection
- Waste disposal
- Instrument processing
- - 2 How are IPC activities in this Hospital regarding each of activities mentioned above? (strategies, polices, rules, generally the system of Hospital in IPC)
- Good about IPC?
- Not good about IPC?
  - 3 What are those contributing factors for both good and not good IPC practices?
  - 4 What is your suggestion/comment to overcome those short comes in IPC practices in the hospital?

That concludes our focus group. Thank you so much for coming and sharing your thoughts and opinions with us.

Materials and supplies for focus groups

- Sign-in sheet
- Consent forms (one copy for participants, one copy for the team)
- Pads & Pencils for each participant
- Focus Group Discussion Guide for Facilitator

- 1 recording device
- Batteries for recording device
- Notebook for note-taking
- Refreshments

#### **Observation checklist**

Instruction: The observation check list has 8 pages and it contains 40 questions. At the first page of the module will find the form for informed consent. You are expected to check that all the pages & questions are present, and wear your gown or uniform. Take the informed consent form each interviewee before you precede the observation and the interview. The observation checklist should be filled before commencing interview it may take in average40 minutes. You are expected to circle the answers against the code numbers or write on the space provided. At the end check and/or crosscheck for completeness, consistency and reliable responses.

Complete the time and approve with your usual signature.

INFORMED CONSENT	
1. Name of Hospital	department
2. Date	
3. Time started	

Hallo! Good morning?	Hallo!	Good	morning	?
----------------------	--------	------	---------	---

My name is Sr./Ato ----- and my friend is Sr./ Ato-----.

We are a research team member of Jimma University, Department of Health Policy and Management, Faculty of Public Health. Today we are here to collect data on the assessment of health professionals compliant towards infection prevention practice and its associated factors. The objective of this questionnaire is to assess Infection prevention practices and associated factors among health professionals in Governmental Hospitals, KT Zone, SNNPregionalState. We would like to assure you that the study is confidential. We will not keep a record of your name and address. You have a right to stop the interview at any time, or to skip any question that you do not want to answer. Your correct answer to the questions can make the study achieve the goals. Therefore, you are kindly requested to respond genuinely and voluntary with patience. The interview may take about 40 minutes. Do you have any question? Are you willing to participate in the interview?

		Yes, Go to the next page
		No, Thank them and interrupt the interview
	•	Signature of the consenting interviewer
		Data collector's Name: 1 Signature
2		Signature

Supervisor's name------ Signature ------

Facility Observation Checklist:-Circle your chose from Q801-Q808 and enter your chose code number in each department from Q801-end

		OPTION		skip TO	1	2	3	4	5	6	7
801	Is there a responsible person for conducting infection control activities in your facility?	yes no	1 2								
802	Is there a formal Infection Control Committee in the facility?	Yes No	1 2								
803	Does the committee include at least one physician, one nurse, and one other person	yes no	1 2								

	with training in infection control?						
804	How many times did the committee meet during the past 12 months? (Mark one answer)	Twelve Six Four Three Two Other	1 2 3 4 5 99				
805	Which of these general topics are discussed at these meetings? (Mark all that apply)	- Infection rates (surveillance results) -Specific hospital infection cases	1 2				
		-Outbreaks of hospital infections -Sterilization/ disinfection procedures - Education and training programs in infection control	3 4 5 99				

		- other					
806	Is there an orientation program with information on infection control for health care workers facility?	Yes No	1 2				
807	Does the facility have a guideline for infection prevention and control?	Yes No	1 2				
808	Is there water source in the health facility?	Yes No	1 2				
809	What is the source of the water?	-Tap water -	1				

817	How was the condition of the S	-Over filled -Torn and	1					
		Protected spring water - Protected well water - Stream - Other specify _	2 3 4 99					
810	During your afety part of the standard of the	Yes needles seen through the hole -Empty or few	1 2 2 3					
811	Is there soap available at the station?	Syringed and needles	$\frac{1}{42}$					
812	Are paper towels available to dry hands?	-Sharps rised with No other waste	<sup>2</sup> 1 2					
813 818	Is there alcohol Is here a written swab in the room? material or picture for risk	-Other( ) Yes Yes -No -Not available	1723					
814	communication in Is there alcohol- the department/ based hand rub in working room?	-Yes -No -Not available	1 2 3					
819	How are syringes and needles and sharps disposed in the health facility?	- Not available - open incineration -Protected incineration - Open dumping - Burial in the pit - Dumping - Other	1 2 3 4 5 99			1	1	
821	What goes in to the safety box?	-Disposable syringe with needles	1					

		-lancets	2					
		-contaminated						
		sharps	3					
		-Empty vials	4					
		-Cotton pad	5					
		-Dressing	6					
		material	7					
		- Latex glove	8					
		-other plastic						
		materials or	99					
		waste						
000	****	products	4					
822	Where do you	-Open pail	1					
	dispose sharp	-In sharp and						
	materials or used needles?	liquid proof container						
	needles?	without	2					
		disassembling	2					
		-In sharp and						
		liquid proof						
		container after	3					
		disassembling						
		-Mixed with	4					
		other wastes/						
		rubbish						
		-Other specify	99					
823	The facility	Yes	1					
	maintains a log of	No	2					
	needle sticks,							
	sharps injuries, and other							
	and other employee							
	employee exposure events							
	caposure events							
1				I				

Key
1 stands for Emergency room
2 stand for Outpatient
3 stand for Laboratory

4 stands for Ward 5 stand for Delivery 6 stands for MCH

Part nine:-Observation of Hand	hygiene practices in	n	_ unit.	Facility	code:
category of health	worker observed	day_	1	month	_ year

	hygien Hand e practice	Please answ not observed	er "Yes," "No, d) in	" or "NA" (Not	applicable /
	observe d	the designat cleaning in	ed column. The	e goal is to obse	erve four hand
	Observ e HH in these	each service observed in		luded in the stu	dy. All
	momen ts	same unit m moment.	ay be the same	participant in c	lifferent
		Participant 1	Participant 2	Participant 3	Participant 4
	Did the provider clean his/her hands with soap and				
	water or an alcohol- based				
	hand sanitizer?				
	Befo an direct re y contact				
901	with patients				
902	Before starting the procedure				
903	After completin g the				
	procedu conta re and ct with				
	bodily fluids				
904	After touching a patient				
905	After g a patient's				
	surroundi ngs				

Part ten:-Observation of injection admir	nistration in		unit facility	code: _	
category of health worke	er observed	_ day	_ month	year	

		Please answer "Yes," "No," or "NA" (Not				
	Injection practice observed	applicable / not				
	J	observed) in the designated column. The goal is				
		to observe				
		four injections in each service unit that is				
		included in the				
		survey. All four injections may be of the same				
		type.				
		Injection				
		1	Injection 2	Injection 3	Injection 4	
	Instructions: Please label each					
1000	injection	Type:	Type:	Type:	Type:	
	observed as "V" (vaccination),					
	"C"					
	(curative), "D" (diagnostic) or					
	"FP" (family					
	planning / contraceptive).					
	Was the injection preparation done					
	on a					
	clean, dedicated working table					
	or tray					
	where the contamination of the					
	equipment					
	with blood, dirty swabs or other					
	biological					
	waste is unlikely?					
	Did the injection provider wash					
1001	his/her					
	hands with soap and water					

	before		
	beginning the injection or where		
	there was		
	a risk of contact with soil, blood,		
	or body		
	fluids?		
	Did the injection provider clean		
1002	his/her		
	hands with an alcohol-based hand		
	sanitizer		
	before beginning the injection or		
	where		
	there was a risk of contact with		
	soil, blood,		
	or body fluids?		
	Did the injection provider wear		
1003	appropriate		
	PPE?		
	For each injection given, was the		
1004	needle		
	and syringe taken from a sterile		
	pack?		
	For cases where the needle and		
1005	syringe		
	we're NOT taken from a sterile		
	pack: Was		
	there evidence that a used needle		
	and/or		
	syringe was being reused on this		
	patient?		
	Was the needle removed from the		
1006	rubber		
	cap of each multi-dose vial		

	after		
	Withdrawing each dose for		
	administration?		
	For each reconstitution, was a		
1008	sterile		
	syringe and needle taken from a		
	sealed		
	pack?		
	Was the patient's skin cleaned		
1009	with a clean		
	swab or disinfectant before the		
	injection		
	Was given?		
	After the completion of the		
1010	injection, was		
	The used syringe recapped?		
	After each injection observed,		
1011	did the		
	provider immediately dispose of		
	the used needles and syringes in		
	an		
	appropriate sharps container or use		
	a needle remover?		