Reasons for hospitalization, treatment outcome and predictors in adult diabetic patients at Jimma University Specialized Hospital, Southwest Ethiopia: A prospective observational study



By: Adane Teshome (B.Pharm.)

A Thesis Submitted to Department of Pharmacy, College of Health Sciences, Jimma University; in Partial Fulfillment for the Requirement for the Degree of Masters of Science(MSc.) in Clinical Pharmacy

October, 2015

Jimma, Ethiopia

Reasons for hospitalization, treatment outcome and predictors in adult diabetic patients at Jimma University Specialized Hospital, Southwest Ethiopia: A prospective observational study

By: Adane Teshome (B.Pharm.)

Advisors: 1. Tesfahun Chanie (B.Pharm, M.Sc., Assistant Professor of Clinical Pharmacy)

2. Esayas Kebede (MD, DTMH)

October, 2015

Jimma, Ethiopia

Abstract

Back ground: Diabetes Mellitus is a global public health problem, with the major increases in prevalence expected to occur in developing countries. It has been reported that diabetic patients had frequent hospitalization compared with non-diabetics and associated with increased morbidity, mortality and health care expenditure. Despite this, there is scarcity of data on hospitalization pattern and treatment outcome among diabetic patients in Ethiopia, particularly at Jimma University Specialized Hospital.

Objective: The objective of this study was to assess reasons for hospitalization, treatment outcome and their predictors in adult diabetic patients at Jimma University Specialized Hospital

Method: A hospital based prospective observational study was conducted at medical and surgical wards of Jimma University Specialized Hospital from February 21 to June 30, 2015. The study outcome variables were reason for hospitalization, treatment outcome and predictors. All adult patients with the diagnosis of diabetes who meet the inclusion criteria were included in the study. Data was collected using pretested abstracting format. Logistic regression was used to determine predictors of diabetes related hospitalization and treatment outcome by taking statistical significance of p < 0.05.

Result: A total of 89 patients admitted to medical (84.27%) and surgical (15.73%) wards were enrolled in the study, of which 59.55% were male, with the mean age 46.86±15.52 years. Type 2 diabetic patients accounted for 74.16%. One third (33.71%) of patients were hospitalized with diabetic ketoacidosis. Other common reasons for hospitalization were infections (19.10%) and cardiovascular diseases (17.98%). Duration of hospital stay ranged from 1 to 88 days, with median duration of 9 days. Seventy six percent of patients were discharged with improvement and in hospital mortality rate was 11.24% which was higher in patients admitted due to infections. Type 1 diabetes was found to be an independent predictor of diabetes related admissions (AOR=5.23, 95%CI: 1.36-20.11) while knowledge of complications (AOR=3.33, 95% CI: 1.22-9.09), insulin (AOR=4.55, 95%CI: 1.29-16.03) and enalapril (AOR= 5.78, 95%CI: 1.69-19.75) therapy before admission were inversely related with diabetes related admission. Diabetic related admission was an independent predictor of good treatment outcome (AOR=5.69, 95%CI: 1.42-22.90).

Conclusion: In general, patients were commonly hospitalized due to diabetic complications primarily due to diabetic ketoacidosis. The other two common reasons for hospitalizations were infections and cardiovascular diseases. In hospital mortality was high in patients admitted with infections. Diabetic related admission independently predict outcome.

Keywords: reasons, hospitalization, diabetic patients, Ethiopia

Acknowledgment

First of all, I would like to thanks my God for all his support throughout my life and on this work. I thanks Jimma university for providing this chance and financing this thesis. My deep gratitude goes to my advisors, Mr. Tesfahun Chanie and Dr. Esayas Kebede for their indispensible support and comments during the development of this paper. This work could not be realized without their constructive comments since from the beginning. I also thank my data collectors for their commitment and courage. My grateful thank goes to my colleague Tessema Tsehay for his genuine support during data entry. I would like to acknowledge my friends, Mohammed Yusuf and Mohammed Yimam for their encouragement and moral support during the whole process. Patients who participated in this research would also be acknowledged. Finally, I acknowledge my families for their support throughout all these years.

Abstra	act		I
Ackno	wledg	gment	II
Abbre	viatio	ns and Acronyms	V
List of	f tables	S	. VI
List of	f figur	es	VII
1. Ir	ntroduc	ction	1
1.1.	Bao	ckground	1
1.2.	Sta	tement of the problem	3
2. R	eview	of literatures	5
2.1.	Rea	asons for hospitalization	5
2.2.	Fac	ctors associated with hospitalization	6
2.3.	Tre	atment outcome	7
2.4.	Sig	nificance of the study	9
2.5.	Co	nceptual framework	. 10
3. O	bjectiv	ves	. 11
3.1.	Ger	neral objective	. 11
3.2.	Spe	ecific objectives	. 11
4. N	lethod	s and participants	. 12
4.1.	Stu	dy area and period	. 12
4.2.	Stu	dy design	. 12
4.3.	Stu	dy participants	. 12
4.	.3.1.	Source population	. 12
4.	.3.2.	Study population	. 12
4.4.	Sar	npling technique	. 13
4.5.	Inc	lusion and exclusion criteria	. 13
4.	.5.1.	Inclusion criteria	. 13
4.	.5.2.	Exclusion criteria	. 13
4.6.	Stu	dy variables	. 13
4.	.6.1.	Independent variables	. 13
4.	.6.2.	Dependent variable	. 14

Table of Contents

	4.7.	Data	a collection and procedures	14
	4.7.	1.	Data collection tool and collectors	14
	4.7.2	2.	Data analysis and interpretation	14
	4.7.3	3.	Data quality assurance	15
	4.8.	Ethi	cal consideration	15
	4.9.	Diss	emination plan	15
	4.10.	Oper	rational definitions and definitions of terms	16
5.	Resu	ults		17
	5.1.	Soci	odemographic characteristics of participants	17
	5.2.	Kno	wledge about diabetes complications	18
	5.3.	Clin	ical characteristics	20
	5.3.	1.	Disease related factors	20
	5.3.2	2.	Medication related factors	23
	5.4.	Reas	sons for hospitalization	24
	5.5.	Trea	itment outcome	26
	5.6.	Pred	lictors of diabetes related hospitalization and treatment outcome	28
	5.6.	1.	Predictors of diabetes related hospitalization	28
	5.6.2	2.	Predictors of treatment outcome	32
6.	Disc	cussio	on	35
7.	Con	clusi	on	41
8.	Reco	omm	endations	41
9.	Refe	erenc	es	42
A	nnexes	•••••		47
	I.	Dat	ta collection tool	47
	II.	Pat	ient information sheet	51
	III.	Pat	tient informed consent	52
	IV.	Dat	ta collection tool Afan oromo version	53
	V.	Pat	ient information sheet Afan Oromo version	55
	VI.	Info	ormed consent Afan Oromo Version	56
	VII.	Pat	tient information sheet Amharic version	57
	VIII	. Pat	tient informed consent Amharic version	58

Abbreviations and Acronyms

- **ACEIs:** Angiotensin Converting Enzyme Inhibitors
- ADA: American Diabetes Association
- **AOR**: Adjusted Odd Ratio
- **BG:** Blood Glucose
- **CHF**: Congestive Heart Failure
- CI: Confidence Interval
- COR: Crude Odd Ratio
- **CVDs**: Cardiovascular Diseases
- **DKA**: Diabetes Ketoacidosis
- **DM**: Diabetes Mellitus
- JUSH: Jimma University Specialized Hospital
- **IDF**: International Diabetes Federation
- **IHD**: Ischemic Heart Disease
- HHS: Hyperglycemic Hyperosmolar State
- HONK: Hyper osmolar non ketotic coma
- MMAPS: Morisky Medication Adherence Predictor Scale
- **RBS**: Random Blood Sugar
- SPSS: Statistical Package for Social Sciences
- STTIs: Skin and Soft Tissue Infections
- **T1DM**: Type 1 Diabetes Mellitus
- T2DM: Type 2 Diabetes Mellitus
- WHO: World health organization

List of tables

Table 1:	Socio-demographic characteristic of diabetic patients admitted at JUSH medical and
	surgical wards, February 21-June 30, 201517
Table 2	: knowledge about diabetic complications of diabetic patients admitted at JUSH medical and surgical wards, February 21-June 30, 2015
	medical and surgical wards, February 21-June 50, 2015
Table 3:	Prevalence of comorbidities among diabetic patients admitted to JUSH medical and surgical wards, February 21-June 30, 2015
Table 4:	Prevalence of long term diabetic complications among diabetic patients admitted to JUSH medical and surgical wards, February 21-June 30, 2015
Table 5:	Patterns of medication use among diabetic patients admitted to JUSH medical and surgical wards, February 21-June 30, 2015
Table 6:	Reasons for hospitalization of adult diabetic patients admitted to JUSH medical and surgical wards, February 21-June 30, 2015
Table 7:	Admission blood glucose level of diabetic patients admitted to JUSH medical and surgical wards, February 21-June 30, 2015
Table 8:	Treatment outcome of adult diabetic patients admitted to JUSH medical and surgical wards, February 21-June 30, 2015
Table 9:	Predictors of diabetic related admission of diabetic patients admitted to JUSH hospital medical and surgical wards, February 21-June 30, 2015
Table 10	Predictors of treatment outcome of diabetic patients admitted JUSH medical and surgical wards, February 21-June 30, 2015

List of figures

Figure 1: Flow chart of enrollment of diabetic patients admitted to JUSH medica	l and
surgical wards, February 21-June 30, 2015	19
Figure 2: Duration of diabetes among patients admitted to JUSH medical and sur	gical
ward, February 21-June 30, 2015	20
Figure 3: Number of comorbidities among adult diabetic patients admitted to JU	JSH
medical and surgical wards, February 21-June 30, 2015	.22
Figure 4: Kaplan-Meir survival curve of adult diabetic patients admitted at	JUSH
hospital, February 21-June 30, 2015	27
Figure 5: Discharge blood glucose of adult diabetic patients admitted to J	USH,
February 21-June 30, 2015	.28

1. Introduction

1.1. Background

Diabetes mellitus (DM) is a group of metabolic diseases characterized by hyperglycemia with disturbance of carbohydrate, fat and protein metabolism resulting from defects in insulin secretion, insulin action, or both (1). Diabetes mellitus is a complex, chronic illness requiring continuous medical care with multifactorial risk reduction strategies beyond glycemic control. Ongoing patient self-management education and support are critical to prevent acute complications and to reduce the risk of long-term complications (2).

Diabetes mellitus is a growing public health problem that adversely affects the lives of millions of individuals around the world. It causes significant physical and psychological morbidity, disability and premature mortality among those affected patients and imposes a heavy financial burden on health services (3). People with diabetes require at least two to three times the health-care resources compared to people who do not have diabetes, and diabetes care may account for up to 15% of national health care budgets globally (4).

According to the International Diabetes Federation (IDF), 387 million people were estimated to live with diabetes worldwide in 2014, with world prevalence of 8.3%, out of which about 22 million were from Africa with estimated prevalence of 5.1%. The number is expected to be raised to 592 million worldwide and 41.5 million in Africa by the year 2035. Although Africa has the lowest prevalence of DM, it contributes the highest percentage of deaths as compare with the other regions. Ethiopia, which is one of the developing nations, is at a risk of increased diabetes incidence; 4.84% (1.9 million) of the population is estimated to live with diabetes in 2014 (5).

Diabetes mellitus leads to the development of a number of complications. The etiology of each diabetic complication is multifactorial (6). Complications of DM have become a major public health problem globally (3). Diabetes can affect many different organ systems in the body and, over time, can lead to serious complications. Complications from diabetes can be classified as microvascular or macrovascular. Microvascular complications include neuropathy, nephropathy and retinopathy. Macrovascular complications include cardiovascular disease, stroke, and

peripheral vascular disease. Peripheral vascular disease may lead to bruises or injuries that do not heal, gangrene, and, ultimately, amputation. Diabetes-related complications are a significant cause of increased morbidity and mortality among people with diabetes (7). Diabetes is one of the leading causes of visual impairment and blindness in developed countries (8).

People with diabetes are 2 to 4 times more likely to develop stroke than people without diabetes. More than 70% of people with diabetes have high blood pressure or are being treated with medications for hypertension(7,9). Acute infections are more prevalent in diabetic than non-diabetics, since there is impaired immune system of diabetic patients and dysregulated inflammatory response (10–12). In addition, the risk of tuberculosis is three times higher among people with diabetes, specifically T2DM was found to be independent risk factor for TB according to nationwide studies conducted in Taiwan (13).

WHO report on leading cause of death indicates that DM is 8th leading cause of death in 2012 worldwide while it was 10th leading cause by the year 2000 which shows increase in burden of diabetes mortality over years. Although diabetes related mortality is relatively low in developing countries like Ethiopia, there is significant increment in death from year 2000 to 2012 (14). According to IDF the number of deaths attributed to diabetes in Ethiopia reached 34,262 in 2014 (5). Cardiovascular diseases causes up to 65% of all deaths in people with diabetes. Ischemic heart disease and stroke account for the greatest proportion of morbidity associated with diabetes. In addition, mortality rates due to heart disease are 2 to 4 times higher among people with diabetes compared with those without diabetes (7,9).

Hospitalization is more common for people with diabetes than for those without diabetes. In addition, patients with diabetes are more likely to be hospitalized for a longer period of time than those without diabetes (15,16). Diabetes is considered an ambulatory care-sensitive condition, and many hospitalizations are potentially preventable. The pattern of hospital admissions can be used to determine the effectiveness of outpatient care of DM (15).

1.2. Statement of the problem

Prevalence of diabetes mellitus is increasing worldwide, with the major increases expected to occur in developing countries (15). Patients with diabetes are admitted twice as often as the general population and stay longer (17).

Diabetic related complications contribute to number of hospital admissions. Several factors are identified for diabetic related admissions which might be due to acute complications of the disease, treatment or comorbid conditions. In USA, study reported that ischemic heart diseases, infections, stroke, hyperglycemia and hypoglycemia were found to be the common reasons for hospital admissions of diabetic patients (18). The study conducted in Spain revealed that individuals with diabetes have a high risk of hospital admission compared with individuals without diabetes (9). UK prospective diabetes study reports on the impact of diabetes related complications also revealed that patients with a history of complications appeared to have a higher probability of hospitalization compared with those who did not experience any complication(19). Another multicenter study conducted in Australia showed that 24.7% of hospitalized patients had diabetes (20).

Management of admitted diabetes incurs substantial cost and diabetes patients occupy hospital beds for prolonged period of time. This is supported by systemic review. According to this review, the per capita hospitalization cost for people with diabetes was significantly higher than for people without the disease (US\$ 1,628 vs. US\$ 833 in 2004). The total annual direct cost per capita of hospitalized patients was higher than that of non-hospitalized ones(US\$ 2,908 \pm 262 vs. 473 \pm 10) which is statistically significant (21).

Having high risk of hospitalization, prolonged hospital stay and accompanied high cost of management of diabetes patients, knowing reasons for hospital admission can provide valuable data so that effort will be made to minimize hospitalization. Hospitalization pattern may also be the reflection of services given at ambulatory clinic. Strengthening ambulatory care and improving medication adherence (22) are helpful to decrease hospitalization and hence the subsequent morbidity, mortality and cost. Limited data are available regarding hospitalization of diabetic patients in Ethiopia, specifically in Jimma. To our knowledge there is study conducted to examine hospitalization patterns of diabetes patients in JUSH. The investigators, therefore,

aimed to assess hospitalization patterns and treatment outcome and to identify contributing factors for diabetic patients at JUSH.

2. Review of literatures

2.1. Reasons for hospitalization

Retrospective study of urban Africa Americans showed that the most common diagnosis of hospitalized diabetic patients were disease of circulatory system (29%), endocrine and metabolic disorders (17.1%) and infections (16%). With respect to specified diagnosis the commonest were congestive heart failure, ketoacidosis or uncontrolled diabetes, coronary atherosclerosis and pneumonia. According to this study, the most common infections attributed for hospitalization were pneumonia, urinary tract infections (UTIs), prosthetic device associated infections; cellulitis and abscess of leg and postoperative infections (23).

Cross-sectional study of medical hospital admission in Kuwait revealed that Diabetes was the primary or secondary diagnosis in 40.6% of hospitalizations. Unrecognized diabetes or new hyperglycemia was found in 12.9% of the patients. The most common reasons for hospitalizations in patients with diabetes were diseases of the cardiovascular system (53.6%) and diseases of the respiratory system (22.8%). The five most frequent specific causes for hospitalizations in patients with medical history of diabetes as a secondary diagnosis were acute coronary syndrome (27.2%), pneumonia (14.3%), heart failure (11.2%), cerebrovascular accident (10.3%), and chronic obstructive airway disease (3.6%) (24).

A prospective study of admitted diabetic patients in Nepal showed that infections were the commonest causes of hospital admissions followed by cardiovascular system diseases and uncontrolled blood glucose. The commonest infections were UTIs (20%), septicemia (14%), typhoid fever (14%), acute gastroenteritis (11%) and TB (8%). Coronary artery disease and heart failure were common cardiac diseases which together contributed to 20% of total hospital admission of diabetic patients. Uncontrolled blood glucose contributed to 14% of total diabetic admissions (25).

Retrospective analysis of 5 years medical records in Nigeria indicated that of the total 2,696 medical admissions, 118 (4.4%) were diabetes related. Majority (37.29%) of the patients were admitted for diabetic foot ulcer. Other major reasons for admission were severe hypertension (13.56%), uncontrolled hyperglycemia (13.56%), hyperglycemic emergencies (11.86%) and stroke (10.17%) (15). Another retrospective review of 4 years medical records in the same

country showed that uncontrolled DM was the commonest indication for admission accounting for 62.1% of the total admissions. Hyperglycemic emergencies accounted for 18.7% of the total admissions (26).

The study conducted in Ethiopia, retrospective review of medical records from January 2005-December 2009 at Tikur Anbessa and St. Paul's Specialized University teaching hospitals, found a total of 720 admissions of diabetic patients, of which 375 patients were Type 1 diabetes, while the remaining 345 were Type 2 diabetes. Commonest cause for admission was DKA (71.1%), followed by who had infections (36.3%). Among those with infection, pneumonia occurred in 67 (9.9%), UTI occurred in 55 (8.1%), diabetic foot ulcer in 70 (9.7%), tuberculosis in 42 (5.5%) other infections in 10 (1.4%) of patients. Cardiovascular diseases occurred in 18.4% and hypertension was found in 34%, hypoglycemia in 1.2% of diabetic patients. Diabetic nephropathy, retinopathy, and neuropathy accounted 32%, 15.5% and 12.4% respectively. In each year of the studied period, DKA persisted to be the leading cause for admission followed by infections (27).

2.2. Factors associated with hospitalization

Of the studies done to examine the possible contributing factors for hospitalization of diabetes patients, hospital discharge record review from 1993-2006 in United States showed that age and sex were significantly associated with hospitalization. Overall, women had higher rates of hospitalizations associated with diabetes compared with men, but there was evidence of an age by sex interaction, with higher rates of hospitalizations among women in the younger age groups and among men in the older age groups (28). With respect to gender, similar result was found from retrospective cohort conducted in Canada which revealed females with diabetes have a greater risk of mortality and CVD hospitalization than males with diabetes (29).

Review of administrative claims data from managed care organization in US among type 2 diabetic patient who were on oral hypoglycemic agents showed that non adherence to oral hypoglycemic agents was significantly associated with increased risk of hospitalization (22).

Review of medical records in New Zealand diabetic patients showed that patients admitted with diabetes complications had significantly higher triglyceride levels and duration of diabetes than patients not admitted. In Type 2 patients; age, obesity, HDL levels and treatment with insulin or

oral medication were all associated with increased odds of admission (30). Another retrospective cohort of type 2 diabetic patients in UK indicated that the risk of all-cause hospitalization increased with hospitalization in the previous year, insulin use and the presence of major comorbidities. The risk of a diabetes-related hospitalization increased with age, female gender, chronic renal insufficiency, hypoglycemia and diabetes related hospitalization in the previous year (31).

On the other hand, the study conducted in Canada showed that physical inactivity and former or current smoking were significantly associated with an increased likelihood of hospitalization for those with type 2 diabetes (32). Another study conducted in Japan revealed that risk of hospitalization was associated with irregular physician visit. The irregular visit group had a significantly higher risk of hospitalization for acute myocardial infarction (AMI), ischemic heart diseases (IHDs) except AMI, all IHDs, all strokes and diabetic macrovascular complications than did the regular visit group (33).

2.3. Treatment outcome

Analysis of hospital episode statistics in England that compares treatment outcome of diabetes and non-diabetes identified that diabetes independently exerts negative impact on hospital stay. Inpatients with recorded diabetes stay in hospital for 100% longer on average; are 50% less likely to be treated as day cases and are almost 100% more likely to be readmitted as an emergency (34). On the other hand research done in Nigeria revealed variable duration of hospital stay ranging from 1 to 107 days with a mean duration of 17.5 ± 9.2 days. Mean duration of hospital stay was the longest (25.3 ± 23.9 days) for those admitted for diabetic foot ulcer (15).

The retrospective study of 196 Iranian patients admitted due to diabetic foot infection showed that 79.59% of patients were discharged with recovery after medical therapy and surgical intervention. Amputation was performed for 89 patients (45.40%). Treatment failure, which encompasses lack of response to medical and/or surgical intervention and discharge against medical advice, was 14.79%. The mortality rate was found to be 5.61% (35).

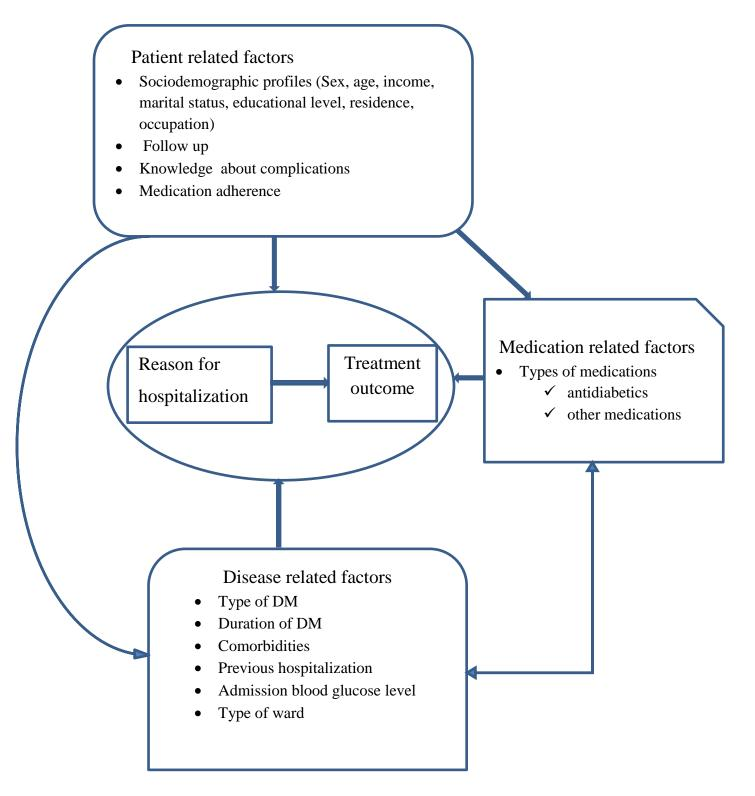
The study conducted in Nigeria on 407 admitted diabetic patients identified 33 total number of death giving overall mortality rate of 8.1%. The gender difference in diabetic deaths (21 males versus 12 females) is statistically significant. The commonest cause of death was hyperosmolar

non ketotic coma (HONK) accounting for 24.2% of all deaths. It was also the commonest cause of death amongst the male gender (28.5%), while DKA was the most common cause in females (33.3%) The mortality for DKA in the study was 10.3% (16.6% for females and 4% for males), while the mortality for HONK was 30.3% (15.3% for females and 45.4% for males). The mortality for DM foot ulcer was 17.6%(26). Another study that reviewed a 5 year records of medical admission, of which 118 were diabetic, 88(74.55%) of admitted patients were treated and discharged. There were 26 (22.05%) patients who left against medical advice, and they did so after they had been hospitalized for a period between 2 and 40 days (mean, 12 days); majority (53.8%) of these patients were admitted for diabetic foot ulcer. There were 4 deaths, accounting for a mortality rate of 3.4%. These deaths occurred within 6 days of admission in males older than 70 years. Mortality rate in patients admitted for stroke and hyperglycemic emergencies was 1.7% for each (15).

2.4. Significance of the study

This study was aimed to assess reasons for hospitalization among diabetic patients and treatment outcome at discharge so that it can provide valuable data on common reasons of admission. Knowing the reasons helps to minimize hospitalization by strengthening follow up at chronic care and promoting good glycemic control to minimize complications that might contribute to hospitalization. The result of the study will provide data that can support decision of hospital management and the health care system in general in such a way that strategies will be devised and implemented to strengthening diabetes care, educating the patient on avoidable risk factors that may increase hospitalization. The study also provided information on predictors of hospitalization and treatment outcome, knowing this in turn helps to decrease modifiable determinants. The study, finally, has laid backgrounds for future studies on related topics.

2.5. Conceptual framework



3. Objectives

3.1. General objective

To assess reasons for hospitalization, treatment outcome and their predictors in adult diabetic patients at Jimma University Specialized Hospital

3.2. Specific objectives

- To identify reasons for hospitalization among diabetic patients
- To assess treatment outcome of hospitalized adult diabetic patients
- To determine predictors of diabetes related hospitalization and good treatment outcome

4. Methods and participants

4.1. Study area and period

The study was conducted at Jimma university specialized hospital (JUSH), Oromia region, Southwest Ethiopia from February 21 to June 30, 2015. JUSH was established in 1937 as military rehabilitation center during Italian occupation. The hospital is located in Jimma town 350 km Southwest of Addis Ababa. Currently, JUSH is the only teaching and referral hospital in the southwestern part of the Ethiopia. It provides specialized health services through its 9 medical and other clinical and diagnostic departments for approximately 9,000 inpatient and 80,000 outpatient attendances a year. It has the catchment population of over 15 million, bed capacity of over 500 and a total staff of about 1000. It serves as a referral hospital mainly for 3 regional states including: Oromia, Southern nations, nationalities and peoples and Gambella (36). The research was conducted at medical and surgical ward of JUSH. The internal medicine department of the hospital has over 80 beds for inpatients and provides services with 14 internists and 25 residents, whereas the surgical department has over 125 beds and runs by 6 general surgeons and 31 residents.

4.2. Study design

A hospital based prospective observational study was conducted.

4.3. Study participants

4.3.1. Source population

All adult patients admitted to JUSH with new or previously diagnosed diabetes mellitus.

4.3.2. Study population

Patients admitted to JUSH medical and surgical ward during study period and who fulfill the eligibility criteria were included in the study.

4.4. Sampling technique

All diabetic patients admitted at medical and surgical ward during data collection period who meet the inclusion criteria was consecutively recruited in the study and followed till discharge or referral to facilities outside JUSH or death.

4.5. Inclusion and exclusion criteria

4.5.1. Inclusion criteria

- Age 14 years or older
- Patients who were admitted for ≥ 24 hrs

4.5.2. Exclusion criteria

- Patients with symptomatic psychiatric comorbidity
- Patients who were not giving full consent
- Gestational diabetes mellitus

4.6. Study variables

4.6.1. Independent variables

- Age
- Sex
- Marital status
- Educational status
- Occupation
- Monthly income
- Residence
- Regular follow up
- Knowledge about DM complications

- Medication adherence
 - Type of DM
 - Duration of DM since diagnosis
 - Admission blood
 glucose level
- Comorbidities
- Previous history of admission

- Antidiabetics
- Other medications (for comorbidities, primary or secondary prevention of Coronary artery disease)

• Type of ward

4.6.2. Dependent variable

- Reasons for hospitalization
- Treatment outcome

4.7. Data collection and procedures

4.7.1. Data collection tool and collectors

Data abstraction checklist was developed to collect relevant information from patient chart about current diagnosis, comorbidities, diabetic complications, blood glucose, medication given, laboratory results and other investigation results. Structured questionnaire was used to obtain patient demographics, disease duration, and adherence. Morisky Medication Adherence Predictor Scale (MMAPS) was utilized to collect information necessary to assess medication adherence. MMAPS is part of the WHO case management adherence guideline assessment tools and it is a validated scale mostly used to classify patients on medication as either high or low on motivation and knowledge domain, thus a commonly used self-report method to assess patients' adherence to existing therapy. MMAPS is an 8-item question with dichotomous responses (Yes/No) for the first seven questions and multiple choices for the last question, which enable to assess unintentional and intentional non-adherence behaviors. Numerical value of 1 was given for 'Yes' and 0 was given for 'No'. If the patient answered 'never' or 'almost never' for the last question it was scored as 0 and 1 otherwise. Adherence level was classified by taking the sum of 8 questions response and grouped as high, medium or low, if the total score was 0, 1 to 2 and greater than or equal to 3 respectively.

Two pharmacists and 2 BSc nurses were recruited for data collection and one first year clinical pharmacy post graduate student supervised the data collection process.

4.7.2. Data analysis and interpretation

Epi Info version 7.0 was used to enter, encode and clear data. Then the data was exported to SPSS for analysis. The Statistical Package for Social Science (SPSS) programs version 21.0 for Windows was employed to analyze the collected data. Descriptive statistics, such as frequency, percentage, mean and standard deviation was used to summarize patients' baseline

characteristics. Univariate logistic regression was used to identify independent variables that were candidate for multivariable logistic regression. Multivariable logistic regression model was fitted to determine independent predictors of diabetic related hospital admissions or treatment outcome when the p-value is less than or equal to 0.1 on univariate analysis. Statistical significance was considered at p-value of less than 0.05.

4.7.3. Data quality assurance

To ensure good quality of data, a half day training of data collectors and the supervisor was carried out before proceeding to collection. The training was given to them regarding the appropriate use of the data collection tool focusing on uniform interpretation of questions, strict use of study criterion, explanation of study objectives & getting written consents from study patients, and confidentiality of collected data. Data abstraction format and questionnaire were pretested on 4 DM patients to standardized and check suitability before actual data collection. During data collection process, principal investigator closely supervised and checked for completeness and consistency of collected data.

4.8. Ethical consideration

This study was conducted after securing ethical clearance and approval from Institutional Review Board (IRB) of Jimma University. Official permission was obtained from the hospital clinical director before data collection began. Written informed consent was secured from all participants. Data collection was done anonymously by coding data collection formats using non-identifiable codes and was remain anonymous.

4.9. Dissemination plan

The study will be submitted to Jimma University hospital management, department of pharmacy, and school of graduate study. The summary of the research finding will be submitted to department of internal medicine and surgery. The result will be presented to the university community and further effort will also be made to present the result of this study on scientific conferences and publish on reputable local or international journal.

4.10. Operational definitions and definitions of terms

- Adequate knowledge about DM complications: The knowledge regarding the complications of diabetes was considered adequate when a patient could mention $\geq 3/5$ complications as mentioned in the data collection tool (37).
- **Comorbidity**: any medical condition that may coexist in diabetic patient and not considered as immediate cause of admission.
- **Diabetes related admission:** admission attributed to short term (hyperglycemia, hypoglycemia) or long term complications of diabetes.
- **Good treatment outcome**: admitted patient discharged with improvement which is decided by health care team.
- **High Adherence to medication:** A patient who scored 0 for the MMAPS was considered as highly adherent to antidiabetic medications.
- Low adherence to antidiabetic medications: A patient who scored ≥ 3 for the MMAPS was considered low adherence level to antidiabetic medications.
- **Moderate adherence to antidiabetic medication:** A patient who scored 1-2 for the MMAPS was considered moderate adherence level to antidiabetic medications.
- **No knowledge about DM complications:** The knowledge regarding the complications of diabetes was considered no when a patient could not mention at least one of the five major DM complications mentioned in the data collection tool (37).
- **Poor treatment outcome:** in hospital death, self-discharge and referral was considered as poor outcome.
- **Reason for hospitalization:** any factor that is considered as immediate cause of hospital admission of diabetic patient.
- **Referral**: patients referred to other health facility for better management of primary reason for hospitalization.

Self-discharge: patients discharge themselves against medical advice.

- **Some knowledge about DM complications:** The knowledge regarding the complications of diabetes was considered some when a patient could mention 1-2/5 complications as mentioned in the data collection tool (37).
- **Treatment outcome:** is the condition of the patient at the end of hospital stay.

5. Results

5.1. Sociodemographic characteristics of participants

A total of 1721 patients were admitted to medical and surgical ward during the study period, of which 93 (5.40%) were diabetics. Among those, 89 were included in the analysis (**figure 1**). Fifty three (59.55%) of them were males. The mean age of the participants was 46.86 ± 15.52 years with range of 15 to 87 years; half of them were older than 50 years (50.56%). Over one third of them (34.83%) were farmers and 36(40.45%) were illiterate (**Table 1**).

Variables	Frequency, N=89 (%)	
Sex		
Male	53(59.55)	
Female	36(40.45)	
Age (years)		
14-29	14(15.73)	
30-39	15(16.85)	
40-49	15(16.85)	
50-59	24(26.97)	
>=60	21(23.60)	
Marital status		
Single	8(8.99)	
Married	75(84.27)	
Widowed	6(6.74)	
Educational level		
Illiterate	36(40.45)	
Primary	29(32.58)	
Secondary	9(10.12)	
College and above	15(16.85)	
Occupation		
Farmer	31(34.84)	
Housewife	19(21.35)	
Merchant	13(14.61)	
Government employee	12(13.49)	
Unemployed	4(4.49)	
Retired	4(4.49)	
Others [*]	6(6.74)	

Table 1: Socio-demographic characteristic of diabetic patients admitted to Jimma University

 Specialized hospital medical and surgical wards, February 21-June 30, 2015

Table 1 cont'd...

Monthly income in Birr		
≤500	23(25.84)	
501-1500	39(43.81)	
1501-2500	10(11.24)	
2501-3500	9(10.12)	
≥3501	8(8.99)	
Adherence level to antidiabetics ^{**}		
Medium	14(25.45)	
Low	41(74.55)	

*mechanic, daily laborer, student; ** valid N=55

5.2. Knowledge about diabetes complications

Thirty five patients (39.33%) knew at least one diabetic complication. Of this, knowledge about foot ulcer accounted the highest rank by which 28 patients reported as they knew it. Twenty nine (32.58%) and 6 (6.74%) patients had found to have some and adequate knowledge about diabetic complications respectively (**Table 2**).

Table 2: Knowledge about diabetic complications of diabetic patients admitted to JimmaUniversity Specialized hospital medical and surgical wards, February 21-June 30, 2015

Variables	Frequency (%)
Know at least one diabetic complication	
Yes	35(39.33)*
No	54(60.67)
Knowledge about specific DM complication(N=35)	
Foot ulcer	28(80.00)
CVD	12(34.28)
Kidney complications	9(25.71)
Neuropathy	8(22.86)
Retinopathy	7(20.00)
Other**	1(2.86)

*29 had some knowledge, 6 had adequate knowledge, **hypoglycemia

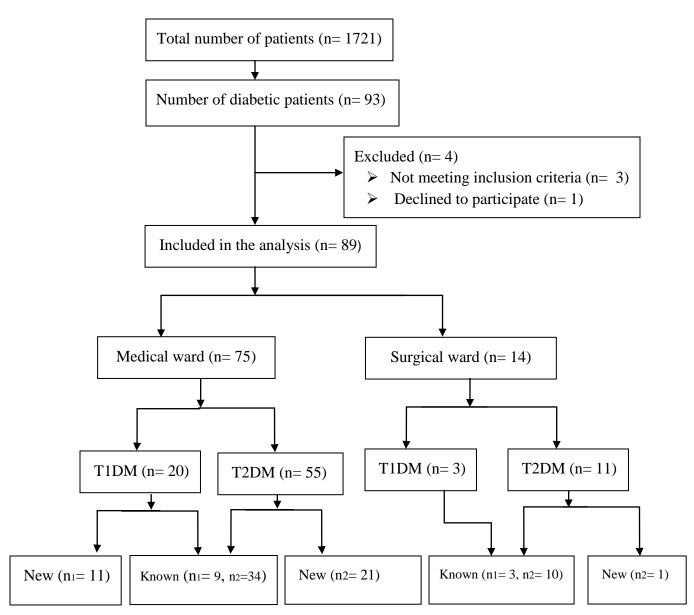


Figure 1: Flow chart of enrollment of diabetic patients admitted to Jimma University Specialized hospital medical and surgical wards, February 21-June 30, 2015 (n= number of T1DM, n2= number of T2DM)

5.3. Clinical characteristics

5.3.1. Disease related factors

Out of 89 patients, 66 (74.16%) were type 2 diabetic patients. Fifty six patients (62.92%) were known diabetics, while 33 (37.08%) were newly diagnosed (**figure 1**). The mean duration of diabetes for known diabetics was 7.53 ± 6.26 years; most of them were diagnosed in the last 5 years (**Figure 2**). Forty eight patients out of 56 known diabetics had regular follow up, but 8 patients had no regular follow up. Fifteen patients had attended follow up every month, 23 patients every 2 months, 9 patients every 3 months and 1 patient every 6 months. Forty four (49.44%) had at least one prior history of hospital admission. Among these, 16, 18 and 10 had 1, 2, 3 history of prior admission respectively.

Overall, 59 (66.29%) patients had at least one acute or chronic comorbidity, hypertension being the commonest type of comorbidity, 31(34.83%) followed by infections, 22(24.72%). Twenty five patients had one comorbidity only, while 34 patients had 2 or more comorbidities (**figure 3**).

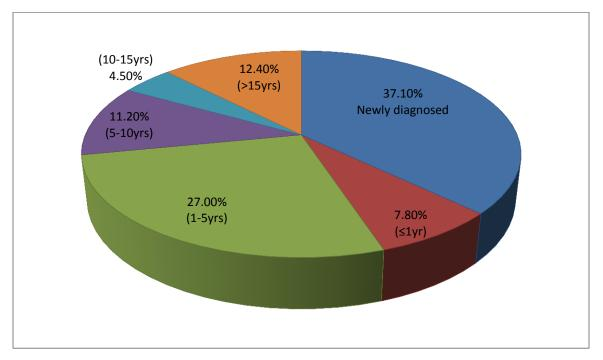


Figure 2: Duration of diabetes among patients admitted to Jimma University Specialized Hospital medical and surgical wards, February 21-June 30, 2015.

No30(33.71)Yes59(66.29)Specific type of comorbidities(N=59)Cardiovascular diseasesCardiovascular diseases31(52.54)Ischemic heart diseases12(20.34)Hypertensive heart disease5(8.47)Hyperlipidemia5(8.47)Stroke4(6.78)Deep venous thrombosis2(3.40)Other CVDs*5(8.47)Metabolic syndrome8(13.56)Anemia4(6.78)	Variables	Frequency, N=89(%)	
Yes59(66.29)Specific type of comorbidities(N=59)Cardiovascular diseasesHypertension31(52.54)Ischemic heart diseases12(20.34)Hypertensive heart disease5(8.47)Hyperlipidemia5(8.47)Stroke4(6.78)Deep venous thrombosis2(3.40)Other CVDs*5(8.47)Metabolic syndrome8(13.56)Anemia4(6.78)Infections5(8.47)STI8(13.56)Urinary tract infection7(11.86)Pneumonia5(8.47)Tuberculosis4(6.78)Others*6(10.17)Kidney diseases*7(11.86)Gastrointestinal diseases*6(10.17)	Presence of comorbidities		
Specific type of comorbidities(N=59)Cardiovascular diseasesHypertensionIschemic heart diseasesHypertensive heart diseases12(20.34)Hypertensive heart disease5(8.47)Hyperlipidemia5(8.47)Stroke4(6.78)Deep venous thrombosis2(3.40)Other CVDs*5(8.47)Metabolic syndrome8(13.56)AnemiaInfectionsSSTISSTISSTIPneumonia5(8.47)Tuberculosis4(6.78)Others [†] 6(10.17)Kidney diseases [‡] 7(11.86)Gastrointestinal diseases [‡] 6(10.17)	No	30(33.71)	
Cardiovascular diseasesHypertension $31(52.54)$ Ischemic heart diseases $12(20.34)$ Hypertensive heart disease $5(8.47)$ Hyperlipidemia $5(8.47)$ Stroke $4(6.78)$ Deep venous thrombosis $2(3.40)$ Other CVDs* $5(8.47)$ Metabolic syndrome $8(13.56)$ Anemia $4(6.78)$ Infections $5(8.47)$ STI $8(13.56)$ Urinary tract infection $7(11.86)$ Pneumonia $5(8.47)$ Tuberculosis $4(6.78)$ Others [†] $6(10.17)$ Kidney diseases [‡] $7(11.86)$ Gastrointestinal diseases [#] $6(10.17)$	Yes	59(66.29)	
Hypertension $31(52.54)$ Ischemic heart diseases $12(20.34)$ Hypertensive heart disease $5(8.47)$ Hyperlipidemia $5(8.47)$ Stroke $4(6.78)$ Deep venous thrombosis $2(3.40)$ Other CVDs* $5(8.47)$ Metabolic syndrome $8(13.56)$ Anemia $4(6.78)$ Infections $8(13.56)$ Urinary tract infection $7(11.86)$ Pneumonia $5(8.47)$ Tuberculosis $4(6.78)$ Others [†] $6(10.17)$ Kidney diseases [‡] $7(11.86)$ Gastrointestinal diseases [‡] $6(10.17)$	Specific type of comorbidities(N=59)		
Ischemic heart diseases $12(20.34)$ Hypertensive heart disease $5(8.47)$ Hyperlipidemia $5(8.47)$ Stroke $4(6.78)$ Deep venous thrombosis $2(3.40)$ Other CVDs* $5(8.47)$ Metabolic syndrome $8(13.56)$ Anemia $4(6.78)$ Infections $8(13.56)$ Virinary tract infection $7(11.86)$ Pneumonia $5(8.47)$ Tuberculosis $4(6.78)$ Others [†] $6(10.17)$ Kidney diseases [‡] $7(11.86)$ Gastrointestinal diseases [‡] $6(10.17)$	Cardiovascular diseases		
Hypertensive heart disease $5(8.47)$ Hyperlipidemia $5(8.47)$ Stroke $4(6.78)$ Deep venous thrombosis $2(3.40)$ Other CVDs* $5(8.47)$ Metabolic syndrome $8(13.56)$ Anemia $4(6.78)$ Infections $4(6.78)$ SSTI $8(13.56)$ Urinary tract infection $7(11.86)$ Pneumonia $5(8.47)$ Tuberculosis $4(6.78)$ Others [†] $6(10.17)$ Kidney diseases [‡] $7(11.86)$ Gastrointestinal diseases [‡] $6(10.17)$	Hypertension	31(52.54)	
Hyperlipidemia $5(8.47)$ Stroke $4(6.78)$ Deep venous thrombosis $2(3.40)$ Other CVDs* $5(8.47)$ Metabolic syndrome $8(13.56)$ Anemia $4(6.78)$ Infections $8(13.56)$ Urinary tract infection $7(11.86)$ Pneumonia $5(8.47)$ Tuberculosis $4(6.78)$ Others [†] $6(10.17)$ Kidney diseases [‡] $7(11.86)$ Gastrointestinal diseases [‡] $6(10.17)$	Ischemic heart diseases	12(20.34)	
Stroke 4(6.78) Deep venous thrombosis 2(3.40) Other CVDs* 5(8.47) Metabolic syndrome 8(13.56) Anemia 4(6.78) Infections 8(13.56) Urinary tract infection 7(11.86) Pneumonia 5(8.47) Tuberculosis 4(6.78) Others [†] 6(10.17) Kidney diseases [‡] 7(11.86) Gastrointestinal diseases ^{††} 6(10.17)	Hypertensive heart disease	5(8.47)	
Deep venous thrombosis 2(3.40) Other CVDs* 5(8.47) Metabolic syndrome 8(13.56) Anemia 4(6.78) Infections 1 SSTI 8(13.56) Urinary tract infection 7(11.86) Pneumonia 5(8.47) Tuberculosis 4(6.78) Others [†] 6(10.17) Kidney diseases [‡] 7(11.86) Gastrointestinal diseases [‡] 6(10.17)	Hyperlipidemia	5(8.47)	
Other CVDs* $5(8.47)$ Metabolic syndrome $8(13.56)$ Anemia $4(6.78)$ Infections $8(13.56)$ Virinary tract infection $7(11.86)$ Pneumonia $5(8.47)$ Tuberculosis $4(6.78)$ Others [†] $6(10.17)$ Kidney diseases [‡] $7(11.86)$ Gastrointestinal diseases [‡] $6(10.17)$	Stroke	4(6.78)	
Metabolic syndrome $8(13.56)$ Anemia $4(6.78)$ Infections $8(13.56)$ Infections $8(13.56)$ Urinary tract infection $7(11.86)$ Pneumonia $5(8.47)$ Tuberculosis $4(6.78)$ Others [†] $6(10.17)$ Kidney diseases [‡] $7(11.86)$ Gastrointestinal diseases [‡] $6(10.17)$	Deep venous thrombosis	2(3.40)	
Anemia $4(6.78)$ Infections $8(13.56)$ SSTI $8(13.56)$ Urinary tract infection $7(11.86)$ Pneumonia $5(8.47)$ Tuberculosis $4(6.78)$ Others [†] $6(10.17)$ Kidney diseases [‡] $7(11.86)$ Gastrointestinal diseases [‡] $6(10.17)$	Other CVDs*	5(8.47)	
InfectionsInfectionsSSTI $8(13.56)$ Urinary tract infection $7(11.86)$ Pneumonia $5(8.47)$ Tuberculosis $4(6.78)$ Others [†] $6(10.17)$ Kidney diseases [‡] $7(11.86)$ Gastrointestinal diseases [‡] $6(10.17)$	Metabolic syndrome	8(13.56)	
SSTI 8(13.56) Urinary tract infection 7(11.86) Pneumonia 5(8.47) Tuberculosis 4(6.78) Others [†] 6(10.17) Kidney diseases [‡] 7(11.86) Gastrointestinal diseases [‡] 6(10.17)	Anemia	4(6.78)	
Urinary tract infection $7(11.86)$ Pneumonia $5(8.47)$ Tuberculosis $4(6.78)$ Others [†] $6(10.17)$ Kidney diseases [‡] $7(11.86)$ Gastrointestinal diseases [‡] $6(10.17)$	Infections		
Pneumonia $5(8.47)$ Tuberculosis $4(6.78)$ Others [†] $6(10.17)$ Kidney diseases [‡] $7(11.86)$ Gastrointestinal diseases [‡] $6(10.17)$	SSTI	8(13.56)	
Tuberculosis 4(6.78) Others [†] 6(10.17) Kidney diseases [‡] 7(11.86) Gastrointestinal diseases [#] 6(10.17)	Urinary tract infection	7(11.86)	
Others [†] 6(10.17)Kidney diseases [‡] 7(11.86)Gastrointestinal diseases [‡] 6(10.17)	Pneumonia	5(8.47)	
Kidney diseases [‡] 7(11.86)Gastrointestinal diseases [‡] 6(10.17)	Tuberculosis	4(6.78)	
Gastrointestinal diseases [#] 6(10.17)	$Others^{\dagger}$	6(10.17)	
	Kidney diseases [‡]	7(11.86)	
Other comorbidities [†] 9(15.25)	Gastrointestinal diseases [#]	6(10.17)	
	Other comorbidities [†]	9(15.25)	

Table 3: Prevalence of comorbidities among diabetic patients admitted to Jimma University

 specialized hospital medical and surgical wards, February 21-June 30, 2015

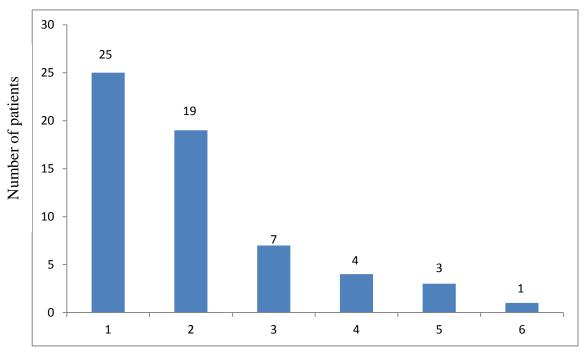
*bradyarrhythmia, CHF, hypovolemic shock, Peripheral artery disease

[†]Spontaneous bacterial peritonitis, acute gastroenteritis, pyogenic liver abscess, retroviral infection, perianal abscess

‡ Acute kidney injury, nephrolithiasis, chronic kidney disease,

#chronic cholecystitis, colonic cancer, chronic liver disease, dyspepsia, hepatic cyst, peptic ulcer disease

‡asthma, bed sore, cervical cancer, flexor tendon injury, hypertensive retinopathy, hyperkalemia, hyponatremia



Number of comorbidities

Figure 3: Number of comorbidities among adult diabetic patients admitted to Jimma University Specialized hospital medical and surgical wards, February 21-June 30, 2015

On the other hand screening of admitted patients revealed that 22 patients (24.72%) had at least one long term diabetic complication (**table 4**).

Table 4: Prevalence of long term diabetic complications among diabetic patients admitted to Jimma University Specialized hospital medical and surgical wards, February 21-June 30, 2015

Variables	Frequency, N=89(%)
Presence of long term diabetes complications	
No	67(75.28)
Yes	22(24.72)
Specific types of complications(N=22)	
Diabetic foot ulcer	10(45.45)
Neuropathy	7(31.82)
Nephropathy	4(18.18)
Retinopathy	3(13.64)

5.3.2. Medication related factors

Excluding 33 patients who were newly diagnosed, 29 patients were on insulin, 17 patients on metformin, 4 on glibenclamide and 7 patients were on combination of two antidiabetic agents (4 on metformin and insulin, 3 metformin and glibenclamide). With regard to non antidiabetic medication before admission, 21 patients were on aspirin, 25 patients on enalapril, 9 patients were taking statins, 4 patients on furosemide, 3 patients on hydrochlorothiazide and 1 patient each on methyldopa, atenolol and spironolactone. Five patients had discontinued their antidiabetic medication (3 of them insulin, 1 metformin and 1 glibenclamide) and 1 patient discontinued furosemide before admission.

Insulin was used to manage hyperglycemia after admission in 88 patients while metformin alone used only in one patient. In addition, metformin and glibenclamide were initiated in 12 and 3 patients as home medication at discharge respectively.

Besides antidiabetics, a number of medications were used in the management of hospitalized diabetic patients. Among those, anti-infectives were the commonest which prescribed in 59.55% of patients followed by cardiovascular drugs used in 42.70% of patients (**table 5**).

Table 5: Patterns of medication use among diabetic patients admitted to Jimma UniversitySpecialized hospital medical and surgical wards, February 21-June 30, 2015

Types of medications*	Frequency, N=89(%) 53(59.55)	
Anti-infectives		
Cephalosphorins	46(51.69)	
Pencillins	23(25.84)	
Metronidazole	23(25.84)	
Chloramphenicol	11(12.36)	
Floroquinolones	8(8.99)	
Vancomycin	6(6.74)	
Clindamycin	4(4.45)	
Antituberculars	4(4.45)	
Antivirals	2(2.25)	
Other anti-infectives ^{\dagger}	4(4.45)	

Table 5 cont'd...

Cardiovascular drugs	38(42.70)
Beta blockers	25(28.09)
ACEIs	22(24.72)
Antilipedimic agents	19(21.35)
Diuretics	18(20.22)
Drugs affecting blood	34(38.20)
Antiplatelets	24(26.97)
Anticoagulants	12(13.48)
Antianemics	4(4.45)
Analgesics	25(28.09)
Drugs affecting GIT	9(10.12)
Antiulcer	7(7.86)
Antiemetics	3(3.37)
Cathartics and laxatives	3(3.37)
Antacids	1(1.12)
Vitamins	6(6.74)
Bronchodilators	4(4.45)
Others [‡]	5(5.62)

*drug grouped based on list of medicines for Ethiopia

† Doxycycline, azithromycin, cotrimoxazole, itraconazole

‡beclamethasone, cetirizine, dexamethasone, hydrocortisone, propyl thiouracil

5.4. Reasons for hospitalization

Diabetic ketoacidosis (DKA) was the commonest reason for hospitalization which attributed for admission of 30(33.71%) patients followed by infections, 17(19.10%), and diseases of circulatory system, 16(17.98%). The most common infections responsible for admission were skin and soft tissue infections (SSTIs) followed by meningitis whereas the commonest cardiovascular disease attributed for admission was congestive heart failure (CHF). Forty three (48.31%) patients were admitted due to direct diabetes related conditions (**table 6**).

Reason for hospitalization	Frequency(N=89)	Percent
Metabolic diseases	43	48.31
Diabetic ketoacidosis	30	33.71
Diabetic foot ulcer	7	7.86
Hyperglycemic hyperosmolar state	3	3.37
Hypoglycemia	2	2.25
Hyperglycemia	1	1.12
Infections	17	19.10
Skin and soft tissue infections	7	7.86
Meningitis	4	4.45
Acute pyelonephritis	3	3.37
Severe community acquired pneumonia	1	1.12
Aspergilloma	1	1.12
Appendiceal abscesss	1	1.12
Diseases of circulatory system	16	17.98
Congestive heart failure	8	8.99
Ischemic heart disease	4	4.45
Stroke	3	3.37
Deep venous thrombosis	1	1.12
Diseases of digestive system	5	5.62
Cholecystitis	2	2.25
Acute appendicitis	1	1.12
Variceal bleeding	1	1.12
Intussusception	1	1.12
Diseases of blood	2	2.25
Severe anemia	1	1.12
Pancytopenia	1	1.12
Diseases of genitourinary system	3	3.4
Acute kidney injury	2	2.2
Urinary incontinence 2 ^{ndry} to BPH	1	1.1
Diseases of respiratory system	2	2.25
Acute exacerbation of asthma	1	1.12
Pulmonary edema	1	1.12
Diseases of central nervous system	1	1.12
Paraparesis 2 ^{ndry} to spinal artery syndrome	1	1.12

Table 6: Reasons for hospitalization of adult diabetic patients admitted to Jimma UniversitySpecialized hospital medical and surgical wards, February 21-June 30, 2015

The mean admission blood glucose was 347.83±158.77mg/dl which ranges from 31 to 600mg/dl. Three patients had hypoglycemia (RBS<70mg/dl) whereas 75 patients had hyperglycemia (RBS>180mg/dl) at the time of hospital admission (**table 7**).

Newly diagnosed	Known diabetic
0	3
1	10
1	9
12	14
7	7
6	9
6	4
	1 1 12 7 6

Table 7: Admission blood glucose level of diabetic patients admitted to Jimma UniversitySpecialized hospital medical and surgical wards, February 21-June 30, 2015

5.5. Treatment outcome

Out of 89 patients participated in this study, 68 were discharged from the hospital with improvement, 10 died (6 male, 4 female) with in hospital mortality rate of 11.24% and 5 patients referred to other institutions while 6 patients self-discharged. Of 10 patients died, 4 were admitted due to infections (3 due to meningitis, 1 aspergilloma), 2 CHF and 1 each for DKA, HHS, hemorrhagic stroke and uremic pulmonary edema. Seven patients died with 5 days of admission while the remaining 3 after 10 days of hospitalization (**table 8**). The mean time to death after hospitalization was 10.20 ± 13.21 days since from date of admission (**figure 3**).

The median length of hospital stay was 9 days (interquartile range of 14 days) which ranged 1 to 88 days. Forty (44.94%) patients stayed more than 10 days in the hospital. The mean duration of hospital stay was longer for those who were admitted to surgical ward (24.93 ± 27.90 days) than medical ward (13.21 ± 13.56 days) which was statistically significant (p=0.017, 95%CI: [2.16-21.27). The mean duration of hospital stay was longest for those who had diabetic foot ulcer

 $(24.8 \pm 26.02 \text{ days})$ but not statistically significant as compared with patients without ulcer (p=0.053).

Table 8: Treatment outcome of adult diabetic patients admitted to Jimma UniversitySpecialized hospital medical and surgical wards, February 21-June 30, 2015

		Length of hospital stay in day		
		<5	5-10	>10
Treatment outcome	Improved	9	24	35
	Self-discharged	3	1	2
	Referred	5	0	0
	Died	7	0	3

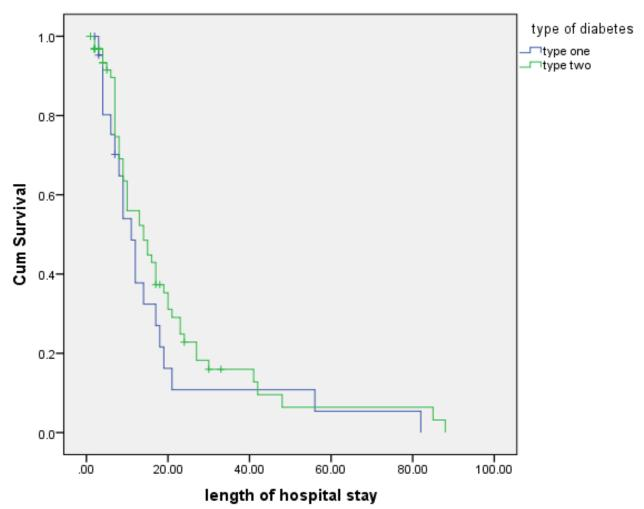
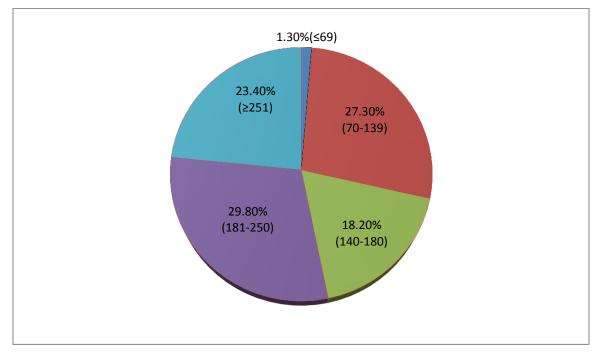
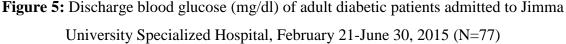


Figure 4: Kaplan-Meir survival curve of adult diabetic patients admitted at Jimma University Specialized hospital, February 21-June 30, 2015

The mean time to be urine ketone free for patients admitted with DKA was 31.27 ± 38 hours. The mean discharge blood glucose was 192.58 ± 70.20 mg/dl; 53.20% had discharge blood glucose above 180 mg/dl (**figure 5**). In general, 21(23.60%) patients had poor treatment outcome at discharge.





5.6. Predictors of diabetes related hospitalization and treatment outcome

5.6.1. Predictors of diabetes related hospitalization

The result of univariate binary logistic regression analysis of sociodemographic factors and diabetes related admission showed that rural residence and age group (14-29 years) were significantly associated with diabetes related admission (COR=2.42, 95%CI: 1.01-5.82, COR= 7.33, 95%CI: 1.53-35.11 respectively). On the other hand, house wife (COR=0.25, 95%CI: 0.08-0.85), income level between 2501-3500 ETB (COR=0.08, 95%CI: 0.01-0.76) and patients who knew at least one DM complication (COR=0.20, 95%CI: 0.08-0.52) were associated with less rate of diabetes related admission.

Among disease related factors, T1DM (COR=4.36, 95%CI: 1.52-12.50) and being newly diagnosed patients (COR=5.19, 95%CI: 2.02-13.36) were associated with diabetes related

hospitalization. However, patients with prior history of admission were found to have less tendency of hospitalization with diabetes related causes (COR=0.26, 95%CI: 0.11-0.62).

During univariate analysis, it was revealed that an inverse association existed between hospitalizations and being on insulin (COR=0.24, 95%CI: 0.1-0.62), metformin (COR=0.34, 95%CI: 0.12-0.97), enalapril (COR=0.12, 95%CI: 0.04-0.40) and aspirin (COR=0.18, 95%CI: 0.05-0.58) therapy before admission.

Although number of variables were associated with diabetes related hospitalization, only knowledge of complication, diabetes type, insulin and enalapril therapy were remained as independent predictors of hospitalization on multivariable analysis. Accordingly, patients who did not know at least one DM complications are 3.33 times more likely to be hospitalized than their counter parts (AOR=3.33, 95% CI: 1.22-9.09). Likewise, patients who were not on insulin or enalapril are 4.55 (AOR=4.55, 95%CI: 1.29-16.03) and 5.78 times (AOR= 5.78, 95%CI: 1.69-19.75) more chance of hospitalization with diabetic related causes, respectively. In addition, T1DM patients had more than five times more likely of hospitalization with diabetes related admission than T2DM patients (AOR=5.23, 95%CI: 1.36-20.11) (table 9).

	Diab	oetes	Univa	riate analysis	Multivariable analysis	
Variables		related admission		<i>P</i> COR(95%CI)		AOR(95%CI)
	Yes	No				
Sex			_			
Male	29	24	1.00	1.00		
Female	14	22	0.14	0.53(0.22-1.25)		
Age in years						
14-29	11	3	0.01	7.33(1.53-35.11)	0.53	2.15(0.19-24.11)
30-39	10	5	0.05	4.00(0.98-16.31)	0.67	1.57(0.20-12.39)
40-49	6	9	0.68	1.33(0.34-5.27)	0.72	0.68(0.08-5.84)
50-59	9	15	0.77	1.20(0.35-4.09)	0.95	0.94(0.16-5.72)
≥60	7	14	1.00	1.00	1.00	1.00
Residence						
Rural	21	13	0.04	2.42(1.01-5.82)	0.71	0.65(0.07-6.12)
Urban	22	33	1.00	1.00	1.00	1.00

Table 9: Predictors of diabetic related admission of diabetic patients admitted to Jimma

University Specialized hospital medical and surgical wards, February 21-June 30, 2015

Table 9 cont'd...

Marital status						
Single	7	1	0.15	7.00(0.50-97.75)		
Married	33	42	0.78	0.77(0.15-4.15)		
Widowed	3	3	1.00	1.00		
Educational status						
Illiterate	19	17	0.41	1.68(0.49-5.69)		
Primary	12	17	0.93	1.06(0.30-3.77)		
Secondary	6	3	0.21	3.00(0.53-16.90)		
College and above	6	9	1.00	1.00		
Occupation						
Farmer	20	11	1.00	1.00	1.00	1.00
Government employee	5	7	0.18	0.39(0.10-1.54)	1.00	0.00
Merchant	6	7	0.26	0.47(0.13-1.76)	0.99	0.00
Housewife	6	13	0.027	0.25(0.08-0.86)	0.98	0.00
Retired	2	2	0.58	0.55(0.07-4.46)	1.00	0.00
Unemployed	1	3	0.16	0.18(0.02-1.98)	0.98	0.00
Other	3	3	0.51	0.55(0.09-3.20)	0.99	0.00
Monthly income						
≤500	14	9	1.00	1.00	1.00	1.00
501-1500	20	19	0.46	0.68(0.24-1.93)	0.12	4.02(0.69-23.32)
1501-2500	4	6	0.27	0.43(0.09-1.95)	0.62	1.85(0.16-20.71)
25001-3500	1	8	0.027	0.08(0.01-0.76)	0.82	1.45(0.06-35.42)
≥3501	4	4	0.59	0.64(0.13-3.43)	0.421	2.70(0.24-30.20)
Knowledge of DM						
complications						
Yes	9	26	1.00	1.00	1.00	1.00
No	34	20	0.001	4.91(1.92-12.55)	0.019	3.33(1.22-9.09)
Adherence level						
Medium	6	8	0.35	1.82(0.517-6.35)		
Low	12	29	1.00	1.00		
Type of diabetes						
T1DM	17	6	0.006	4.36(1.52-12.50)	0.016	5.23(1.36-20.11)
T2DM	26	40	1.00	1.00	1.00	1.00
Diabetes status						
Newly diagnosed	24	9	0.001	5.19(2.02-13.36)	0.78	1.40(0.13-15.40)
Known diabetic	19	37	1.00	1.00	1.00	1.00

Table 9 cont'd...

Duration of diabetes						
≤1	27	12	0.019	6.00(1.35-26.65)	0.74	0.63(0.04-10.39)
1-5	7	17	0.91	1.10(0.22-5.40)	0.18	0.13(0.01-2.54)
5-10	5	5	0.29	2.67(0.43-16.39)	0.45	0.28(0.01-7.56)
10-15	1	4	0.76	0.67(0.05-8.64)	0.29	0.09(0.001-7.67)
≥15	3	8	1.00	1.00	1.00	1.00
Regular follow up						
Yes	14	34	1.00	1.00	1.00	1.00
No	5	3	0.08	4.05(0.85-19.28)	0.47	2.01(0.31-13.03)
History of admission						
Yes	14	30	1.00	1.00	1.00	1.00
No	29	16	0.003	3.88(1.61-9.37)	0.66	0.70(0.14-3.38)
Insulin before admission						
Yes	9	24	1.00	1.00	1.00	1.00
No	34	22	0.003	4.12(1.62-10.50)	0.018	4.55(1.29-16.03)
Metformin before admission						
Yes	6	15	1.00	1.00	1.00	1.00
No	37	31	0.04	2.98(1.03-8.62)	0.55	1.60(0.34-7.41)
Glibenclamide before						
admission						
Yes	2	5	1.00	1.00		
No	41	41	0.29	2.50(0.46-13.63)		
Enalapril before admission						
Yes	2	5	1.00	1.00	1.00	1.00
No	41	41	0.00	8.19(2.51-26.69)	0.005	5.78(1.69-19.75)
Aspirin before admission						
Yes	4	17	1.00	1.00	1.00	1.00
No	39	29	0.004	5.72(1.74-18.80)	0.67	0.54(0.03-9.45)
Statins before admission						
Yes	3	6	1.00	1.00		
No	40	40	0.35	2.00(0.47-8.56)		
Comorbidity						
Present	25	34	1.00	1.00		
Absent	18	12	0.12	2.04(0.83-4.99)		

5.6.2. Predictors of treatment outcome

Among sociodemographic factors only income level was found to have statistically significant association with good treatment outcome on univariate regression, by which income of \geq 3500 ETB was associated with good treatment outcome as compared with those with income level of below 500ETB (COR=6.67, 95%CI:1.06-42.06).

Patients admitted with DKA as primary reason for admission had good treatment outcome (COR=3.95, 95%CI: 1.06-14.72) which was similar with the result when other diabetic related admission were taken into account (COR=4.05, 95%CI: 1.33-12.33). Of the infectious causes of admission, patients who were admitted with meningitis were significantly associated with poor treatment outcome than patients with other causes of admission (COR=0.90, 95%CI: 0.009-0.91).

However, on multivariable analysis only diabetes related admission remained independent predictors of treatment outcome. Accordingly, patients hospitalized due to diabetic related causes had 5.69 times more likely to be discharged from hospital with improvement than patients admitted due to any other causes (AOR=5.69, 95%CI: 1.42-22.90) (table 10).

Variables	Treat	Treatment		ariate analysis	Multivariable analysis		
Variables	outco	ome	P-value	COR(95%CI)	P-value	AOR(95%CI)	
	Good	Poor					
Sex			-				
Male	38	15	1.00	1.00			
Female	30	6	0.21	1.97(0.68-5.70)			
Age in years							
14-29	11	3	0.64	1.47(0.30-7.19)			
30-39	12	3	0.56	1.60(0.33-7.77)			
40-49	12	3	0.56	1.60(0.33-7.77)			
50-59	18	6	0.79	1.20(0.32-4.50)			
≥ 60	15	6	1.00	1.00			
Residence							
Rural	26	8	1.00	1.00			
Urban	42	13	0.99	0.99(0.36-2.72)			

Table 10: Predictors of treatment outcome of diabetic patients admitted to Jimma UniversitySpecialized hospital medical and surgical wards, February 21-June 30, 2015

Table 10 cont'd...

Marital status						
Single	6	2	0.999	0.00		
Married	56	19	0.999	0.00		
Widowed	6	0	1.00	1.00		
Educational status						
Illiterate	26	10	0.94	0.94(0.24-3.67)		
Primary	24	5	0.47	1.74(0.39-7.79)		
Secondary	7	2	0.81	1.27(0.18-8.89)		
College and above	11	4	1.00	1.00		
Occupation						
Farmer	23	8	1.00	1.00		
Government	8	4	0.62	0.70(0.16-2.95)		
Merchant	8	5	0.40	0.56(0.14-2.20)		
Housewife	16	3	0.41	1.86(0.43-8.09)		
Retired	4	0	1.00	0.00		
Unemployed	3	1	0.97	1.04(0.09-11.52)		
Other	6	0	1.00	0.000		
Monthly income						
≤500	20	3	1.00	1.00	1.00	1.00
501-1500	29	10	0.25	0.44(0.11-1.78)	0.97	0.92(0.09-9.84)
1501-2500	7	3	0.26	0.35(0.06-2.15)	0.77	1.74(0.04-69.78)
25001-3500	8	1	0.88	1.20(0.11-13.32)	0.22	19.89(0.16-2441.1)
≥3501	4	4	0.04	0.15(0.02-0.95)	0.68	0.53(0.02-11.38)
Site of admission						
Medical ward	55	20	0.15	0.21(0.03-1.72)		
Surgical ward	13	1	1.00	1.00		
Type of diabetes						
T1DM	19	4	0.42	1.64(0.49-5.33)	0.49	1.97(0.29-13.27)
T2DM	49	17	1.00	1.00	1.00	1.00
Diabetes status						
Newly diagnosed	29	4	0.06	3.16(0.96-10.39)	0.25	2.87(0.47-17.63)
Known diabetic	39	17	1.00	1.00	1.00	1.00
Duration of diabetes						
≤1	33	6	0.14	3.14(0.70-14.16)		
1-5	18	6	0.49	1.71(0.37-7.97)		
5-10	7	3	0.76	1.33(0.21-8.29)		
10-15	3	2	0.89	0.86(0.10-7.51)		
≥15	7	4	1.00	1.00		

Table 10 cont'd...

Admission BG(mg/dl)						
≤ 70	2	1	0.35	0.22(0.01-5.26)	0.74	0.53(0.01-23.58)
71-180	4	7	0.02	0.06(0.01-0.70)	0.38	0.18(0.004-7.99)
181-250	9	1	1.00	1.00(0.05-18.57)	0.32	8.12(0.14-483.73)
251-350	23	3	0.90	0.85(0.08-9.30)	0.34	5.26(0.18-155.56)
351-450	12	2	0.76	0.67(0.05-8.55)	0.81	1.4560.07-30.03)
450-599	9	6	0.13	0.17(0.02-1.68)	0.58	0.44(0.02-8.26)
≥600	9	1	1.00	1.00	1.00	1.00
Reason for admission						
DKA						
Yes	27	3	0.04	3.95(1.06-14.72)	0.30	6.56(0.19-231.18)
No	41	18	1.00	1.00	1.00	1.00
Hypoglycemia						
Yes	1	1	0.40	0.30(0.02-4.99)		
No	67	20	1.00	1.00		
Foot ulcer						
Yes	7	0	1.00	1.00		
No	61	21	0.999	0.000		
HHS						
Yes	2	1	1.00	1.00		
No	66	20	0.70	1.62(0.14-18.87)		
Infections						
Yes	12	5	1.00	1.00		
No	56	16	0.53	1.46(0.45-4-76)		
Meningitis						
Yes	1	3	0.042	0.09(0.01-0.91)	0.32	0.17(0.005-5.77)
No	67	18	1.00	1.00	1.00	1.00
CVDs						
Yes	8	4	1.00	1.00		
No	60	17	0.40	1.76(0.47-6.58)		
Diabetic related						
admission						
Yes	38	5	0.014	4.05(1.33-12.33)	0.014	5.69(1.42-22.90)
No	30	16	1.00	1.00	1.00	1.00
Comorbidity						
Present	43	16	1.00	1.00		
Absent	25	5	0.28	1.86(0.61-5.69)		
DM complication						
Present	16	6	1.00	1.00		
Absent	52	15	0.18	2.12(0.71-6.29)		

6. Discussion

In the present study, uncontrolled diabetes which includes DKA, HHS and hyperglycemia was responsible for majority of admission of diabetic patients. It accounts for 38.20% of the total admissions, of which DKA takes the lion share. This is higher than result obtained in Kingdom of Saudi Arabia by Akbar and Al-Gamdi where high blood glucose accounts for 21% of total admissions (38). This finding is also higher than the result of the research done in Nigeria by Ajayi by which uncontrolled hyperglycemia and hyperglycemic emergencies caused admissions of 25.42% of hospitalized diabetics (15). This discrepancy might be attributed to that majority of patients admitted due to hyperglycemic conditions were newly diagnosed, which comprises 67.65% of patients admitted due to uncontrolled hyperglycemia. The overall diabetic related admission was 48.31%, which is comparable with 50.8% of diabetes related admission in England (31), but higher when compared with the result reported in Barbados which was 33.6%. In JUSH most of diabetes related admissions were due to DKA while diabetic foot disease was the principal diagnosis in Barbados (39). On other hand, our result is lower than the research done in Nigeria where 62.71% of admissions were due to diabetic related causes, by which diabetic foot ulcer contributed for 37.29% of total admissions (15), but only 7.86% in this result. One possible reason for this might be the difference in duration of diabetes, which determines the occurrence of long term diabetic complication like foot ulcer.

Infections were the second leading causes of admissions of diabetic patients in JUSH. It was found that 19.10% of admissions were attributed for infections. In addition to this, 33.71% of episodes of infections were identified as comorbidities where there was more than one infection per patient. These comorbid infections were implicated as precipitant for many hyperglycemic states. Among those, SSTIs were the prevalent one, which consist of 41.18% of infectious admissions and 13.56% of overall comorbidity. Meningitis and acute pyelonephritis were the second and the third leading causes of infections that accounts for 23.53% and 17.65% of infectious admission respectively. Overall prevalence of infections in our study was higher than the prevalence of infections reported in Addis Ababa, 36.3% (27), but lower as compared with reports from Nepal where infections were seen in 84.1% of patients, of which urinary tract infections, typhoid fever, septicemia and pneumonia was the most common infections reported accounting 20, 14, 14 and 14% each respectively (25). These differences can be partly explained

by the fact that most of patients in Nepal were females (56.5%) where UTIs are prevalent as compared with our study, where male were majorities. In addition, infections that might be treated in outpatient were also reported in Nepal like typhoid fever and pneumonia. This finding was comparable with research done in America where infections caused 16% of admissions (23).

Cardiovascular diseases take third position as the cause of admission of diabetic patients, which accounted for 17.98% of the total admissions. In addition to this, hypertension was the most common comorbidity diagnosed in 34.84% of patients. This result is much lower than the result of Kuwait study, by which disease of circulatory system accounted for 53.6% of admissions (24). Our result is in line with the finding of Adem, et al in Addis Ababa, where CVDs reported in 18% of patients and hypertension in 34% of patients (27).

Two patients were admitted due to hypoglycemia, with blood glucose level of 31 and 34 mg/dl. Their blood glucose levels were within range of severe hypoglycemia which is defined as blood glucose level of <40mg/d (40). One of the patient was on insulin while the other on metformin before admission. Both patients were elderly, 60 and 66 years, where patients in the older age-groups are especially vulnerable to hypoglycemia. Age-related declines in renal function and hepatic enzyme activity may interfere with the metabolism of sulfonylureas and insulin, thereby potentiating their hypoglycemic effects. The vulnerability of the elderly to severe hypoglycemia may be partially related to a progressive age-related decrease in β -adrenergic receptor function (41). The prevalence of hypoglycemic admission in JUSH was 2.25% which is higher than reported from Japan where it was 4.1 per 1000 patients (42) ,but it was in line with the finding in United kingdom where 2.3% of patients admitted with severe hypoglycemia (43). In addition to hypoglycemia at the time of admission, eight (8.99%) patients develop inpatient hypoglycemia.

Of 89 patients admitted to the hospital, 76.40% were discharged to home with improvement, 11.24% died, 5.62% referred to other institutions and 6.74% left against medical advices. Among patients who were died, 90% were T2DM and 70% were above age of 50 years. T2DM patients and elderly patients were usually present with complications and multiple comorbidities which might contribute to increased death in these groups. Eighty percent of died patients were known diabetics. Patients who were referred to other institution were admitted primarily due to non-diabetic reasons which include stroke, pancytopenia, severe anemia secondary to chronic kidney disease, variceal bleeding and ST-segment elevation myocardial infarction. Out of patient who

self-discharged; half of them were below age of 40 and the remaining was above 50, especially the lower and upper age groups had high self-discharge rate.

The discharge rate with improvement was comparable with the research done in Nigeria which was 74.6% but the rate of self-discharge was much lower as compare with the result of the same research which was 22.05%(15). In hospital mortality was comparable with 10.60% reported from Addis Ababa (27), but higher as compared with results from Nigeria by which mortality rate was 3.4% (15). Another report from Nigeria revealed that mortality was 8.1% which was slightly lower than this result but discharge improvement was higher, 89.4%, with corresponding low self-discharge rate, 2.4%, (44) as compared with our finding. These variations may be attributed to institutional difference in care of hospitalized diabetic patients, severity of the disease and even reason for admission. In our hospital the major causes of death were infections which contributed to 40% of total death, while the Nigerian reported that 39.3% of deaths caused by hyperglycemic emergencies and infections accounted for 18% of deaths (44). Meningitis was the primary infections identified as cause of fatality where 3 out of 4 patients admitted with meningitis were died. Twenty percent of death was caused by hyperglycemic emergencies and 20% by CHF. The remaining deaths were contributed by hemorrhagic stroke and pulmonary edema.

Hyperglycemia control in hospitalized patients is vital since it affects outcome and length of hospital stay. According to American Association of Clinical Endocrinologist and American Diabetes Association consensus, inpatient pre-meal blood glucose target for non-critically ill patients is 70-140 mg/dl and blood glucose target for critically ill patients is 140-180 mg/d. In order to achieve glycemic target insulin therapy is preferred over other agents both in T1DM and T2DM. Noninsulin agents are inappropriate in most hospitalized patients. Continued use of such agents may be appropriate in selected stable patients who are expected to consume meals at regular intervals (40). In this study 98.88% of patients received insulin while the rest remained on oral antidiabetic. In addition there was poor glycemic control in hospitalized patients where 53.20% of patients had blood glucose level of >180mg/dl at discharge and the mean discharge blood glucose was above the recommended level. On the other hand, in patients admitted with DKA literatures showed that the average time to be ketone free is 12hrs (45) but it was over 31hrs in our study. This difference may be due to the variability in DKA management protocol

and measurement of ketone level. In other set up, serum ketonimia was measured, whereas urine ketone level in this hospital which might be cleared lately than ketonimia.

Duration of hospital stay ranged from 1 to 88 days, with a mean duration of 15.06 ± 16.97 days. The duration of hospital stay was lower than reported from Nigeria (15). The cause of this discrepancy may be due to the difference in prevalence of foot ulcer between studies where foot ulcer is more common in Nigerian study than this study. Most of death, referral and self-discharge occurred with the first 5 days of admission; 70% of deaths occurred with the first 5 days of admission. This might implies the difference in severity and delayed presentation of patients from the outset.

Although a number of sociodemographic and disease related factors were statistically association with diabetes related admission in univariate regression, only knowledge about diabetic complication, type of diabetes and treatment with insulin and enalapril were independent predictors on multivariable logistic regression. Accordingly, there was inverse relationship between knowledge of diabetic complications and treatment with insulin and enalapril before admission with hospitalization. When patients had knowledge about complications that rise from poor glycemic control, they attempt to adhere to their antidiabetic medication and also use other non-pharmacologic approaches like exercise and diet to control blood glucose. Similarly, they might actively involve in self-care which helps them to detect complication early and seek medical attention so that it can be managed in the outpatient that subsequently decrease hospitalization.

On the other hand, T1DM patients had more than five times increased admission than T2DM patients. This difference may be due to the variation in rate of admission in acute diabetic complications, by which large proportion of T1DM patients were admitted due to DKA than T2DM patients (p=0.00, COR=6.38, 95%CI: 2.27-17.92). In addition T2DM patients were older who tends to be adherent to antidiabetic medication (46) and had multiple disease conditions implicated for hospitalization.

Insulin therapy was inversely related with diabetic related admission. As per the result of this study, those patients who were not on insulin had 4.5 times more chance of hospitalization. This finding was against the result reported in England and New Zealand (30,31). This may probable

due to the difference in study population, by which both reported hospitalization of known diabetic patients only while our study included both group of patients. In this study 55.81% of patients admitted due to diabetic related causes were newly diagnosed. However, enalapril therapy was associated with decreased in odds of hospitalization, which was found that patients without enalapril had six times increased probability of hospital admission. Hypertension is a common diabetes comorbidity that affects the majority of patients; a major risk factor for both CVD and microvascular complications which may leads to subsequent hospitalization. In type 1 diabetes, hypertension is often the result of underlying nephropathy, while in type 2 diabetes it usually coexists with other cardiometabolic risk factors (2). In people with diabetes, inhibitors of the renin-angiotensin system may have unique advantages for initial or early treatment of hypertension. Meta-analysis of randomized control trial supports benefits of ACEIs in patients with diabetes. ACEIs reduced all-cause mortality, cardiovascular mortality and cardiovascular events in patients with DM (47,48).

Diabetes is cardiovascular risk equivalent that associated with increased risk of coronary artery diseases. Lipid-lowering therapy significantly reduces cardiovascular risk in patients with diabetes and is the recommended primary prevention strategy against macrovascular complications for patients with diabetes and other cardiovascular risk factors. ADA and blood cholesterol guidelines recommend the use of statins in patients with diabetes who are 40 years and above irrespective of cholesterol level (2,49). Although the use of statin has a number of benefits, there was underutilization in this studied population. Among patients who were candidates for statin, only 22.5% were on statin therapy.

In this study it was found that income level, use of insulin, admission blood glucose, admission due to DKA, meningitis, and diabetic related admission with treatment outcome on univariate logistic regression. Accordingly, there was positive relationship between income level, knowledge of complication and diabetic related admission including DKA with treatment outcome. But, insulin therapy before admission, admission due to meningitis and admission blood glucose was inversely associated with good treatment outcome.

On multivariable logistic regression only diabetes related admission remained independent predictor of treatment outcome with P-value of 0.014. Patients admitted due to diabetic related

causes were more likely to go well to home and less mortality and referral to other institutions. This was not in line reported from Nigerian study where DKA and HONK were attributed for most deaths (26). Particularly, HONK was associated with high mortality rate (24.5%) but, it was not diagnosed in our study population.

The prospective nature of the study provides better data quality and comprehensive information. This study, however, has the following notable limitations. First, self-reported method was used to assess adherence, it might underestimate patients' non adherence status when compared to other conventional objective methods such as pill counts or biological assays. Second, the study looked at only a single facility so extrapolation should be done in caution. Third, the study sample size was small.

7. Conclusion

The study revealed that the three common reasons for hospitalization of diabetic patients were diabetic related reasons, infections and CVDs. DKA was the most common specific cause of admission. Infectious diseases were common among diabetics hospitalized at JUSH as primary reason for admission as well as comorbidity. Over two third of patients were discharged with improvement while one tenth of admitted patients died. Knowledge about diabetic complications, T1DM and treatment with enalapril and insulin therapy before admission were independent predictors of diabetic related hospitalization. Diabetic related admission was independent determinants of good treatment outcome.

8. Recommendations

Based on our finding we would like to note the following recommendations:-

- ✓ Federal ministry of health should consider devising strategies for screening of asymptomatic patients before complications and causing admission.
- ✓ The JUSH should strengthen patient education on glycemic control, consequences of hyperglycemia and different modalities of maintaining normoglycemia.
- ✓ The JUSH chronic care clinic should promote enalapril therapy in patients with hypertension and other cardiac comorbidities.
- ✓ The JUSH health professionals should give due attention to hospitalized diabetic patients during first five days of admission so that worse outcome can be minimized.
- ✓ Finally, nationwide study should be conducted to identify the overall hospital admission patterns of diabetic patients.

9. References

- World Health Organization. Definition, Diagnosis and Classification of Diabetes Mellitus and its Complications Report of a WHO Consultation Part 1: Diagnosis and Classification of Diabetes Mellitus. 1999.
- American Diabetes Association. Standards of Medical care in Diabetes. Diabetes Care. 2015;38(Supplement 1).
- EUDIP group. Establishment of indicators monitoring diabetes mellitus and its morbidity. 2002;39.
- Zhang P, Zhang X, Brown J, Vistisen D, Sicree R, Shaw J, et al. Global healthcare expenditure on diabetes for 2010 and 2030. Diabetes Research and Clinical Practice. 2010;7:293–301.
- International Diabetes Federation. IDF Diabetes Atlas 6th Edition [Internet]. IDF; 2014. Available from: http://www.idf.org/sites/default/files/EN_6E_-Atlas_Full_0.pdf accessed on November 18, 2014
- 6. Center for disease control and prevention. Diabetes successes and opportunities for population-based prevention and control. 2011.
- Deshpande AD, Harris-Hayes M, Schootman M. Epidemiology of diabetes and diabetesrelated complications. Phys Ther. 2008;88(11):1254–64.
- Resnikoff S, Pascolini D, Etya'ale D, Kocur I, Pararajasegaram R, Pokharel GP, et al. Global data on visual impairment in the year 2002. Bull World Health Organ. 2004;82(11):844–51.
- Olveira-Fuster G, Olvera-M'Arquez P, Carral-sanlaureano F, Gonzalez-romero S, Aguilar-diosdado M, Soriguer-escofet F. Excess Hospitalizations, Hospital Days, and Inpatient Costs Among People With Diabetes in Andalusia, Spain. Diabetes Care. 2004;27(8):1904–9.
- Hamilton EJ, Martin N, Makepeace A, Sillars BA, Davis WA, Davis TME. Incidence and predictors of hospitalization for bacterial infection in community-based patients with type 2 diabetes: The Fremantle Diabetes Study. PLoS One. 2013;8(3):e60502.
- Graves DT, Kayal RA. Diabetic complications and dysregulated innate immunity. Front Biosci. 2011;13:1227–39.

- 12. Burekovic A, Dizdarevic-Bostandzic A, Godinjak A. Poorly regulated blood glucose in diabetic patients--predictor of acute infections. Med Arh. 2014;68(3):163–6.
- Kuo M, Lin S, Lin C, Mao I, Chang S, Hsieh M. Type 2 diabetes: an independent risk factor for tuberculosis:: A nationwide population-based study. PLoS One. 2013 ;8(11):e78924.
- World Health Organization. Global Health Estimates 2014 summary tables: Deaths by cause, age and sex, by World bank income category, 2000-2012 [Internet]. WHO Geneve Switzerland; 2014. Available from: http://www.who.int/healthinfo/global burden disease/en/ accessed on November 11, 2014.
- 15. Ajayi EA, Ajayi AO. Pattern and outcome of diabetic admissions at a federal medical center : A 5-year review. Ann Afr Med. 2009;8(4):271–5.
- Hirsch IB, Paauw DS, Brunzell B. Inpatient Management of Adults with Diabetes. Diabetes Care. 1995;18(6):870–8.
- Al-Maatouq MA. Hospitalization patterns of diabetic patients: a six year experience at king khalid university hospital. Ann Saudi Med. 1994;14(6):486–90.
- Menzin J, Korn JR, Cohen J, Lobo F, Zhang B, Friedman M, et al. Relationship Between Glycemic Control and Diabetes-Related Hospital Costs in Patients with Type 1 or Type 2 Diabetes Mellitus. J Manag Care Pharm. 2010;16(4):264–75.
- Alva ML, Gray A, Mihaylova B, Leal J, Holman RR. Impact of diabetes-related complications on healthcare costs: new results from the UK Prospective Diabetes Study. 2014.
- Bach LA, Ekincl EI, Engler D, Gilfillan C, Hamblin PS, Maclsaac RJ, et al. The high burden of inpatient diabetes mellitus: the Melbourne Public Hospitals Diabetes Inpatient Audit. MJA. 2014;201(6):334–8.
- Caporale JE, Elgart JF, Gagliardino JJ. Diabetes in Argentina: cost and management of diabetes and its complications and challenges for health policy. Global Health. 2013;9(54).
- Lau DT, Nau DP. Oral Antihyperglycemic Medication Nonadherence and Subsequent Hospitalization Among Individuals With Type 2 Diabetes. Diabetes Care. 2004;27(9):2149–53.

- 23. Cook CB, Tsui C, Ziemer DC, Naylor DB, Miller WJ, Hentz JG. Common reasons for hospitalization in urban diabetes patients. Ethnicity & disease. 2006;16(2):391–7.
- 24. Al-Adsani AMS, Abdulla KA. Reasons for hospitalizations in adults with diabetes in Kuwait. Int J Diab Mellitus. 2011; doi:10.1016/j.ijdm.2011.01.008
- Adhikari P, Pathak UN, Subedi N. Common reasons for hospitalization among adult patients with diabetes in a private medical college in Kathmandu. Nepal Med Coll J. 2012;14(4):316–9.
- Unadike BC, Essien I, Akpan NA, Peters EJ, Essien OE. Profile and outcome of diabetic admissions at the University of Uyo Teaching Hospital, Uyo. Int J Med Med Sci. 2013;5(6):286–9.
- Adem A, Demis T, Feleke Y. Trend of diabetic admissions in Tikur Anbessa and St. Paul's University Teaching Hospitals from January 2005-December 2009, Addis Ababa, Ethiopia. Ethiop Med J. 2011;49(3):231–8.
- 28. Lee JM, Davis MM, Gebremariam A, Kim C. Age and Sex Differences in Hospitalizations Associated with Diabetes. J Women's Heal. 2010;19(11):2033-42.
- Roche MM, Wang PP. Sex Differences in All-Cause and Cardiovascular Mortality, Hospitalization for IndividualsWith and Without Diabetes, and Patients With Diabetes Diagnosed Early and Late. Diabetes Care. 2013;36:2582–90.
- Tomlin AM, Dovey SM, Tilyard MW. Risk factors for hospitalization due to diabetes complications. Diabetes Res Clin Pract. 2008;80:244–52.
- 31. Khalid JM, Raluy-Callado M, Curtis BH, Boye KS, Maguire A, Reaney M. Rates and risk of hospitalisation among patients with type 2 diabetes: retrospective cohort study using the UK General Practice Research Database linked to English Hospital Episode Statistics. Int J Clin Pr. 2014;68(1):40–8.
- Edward Ng, Mcgrail KM, Johnson JA. Hospitalization risk in a type 2 diabetes cohort. Heal Reports. 2010;21(3).
- Nishi T, Babazono A, Maeda T. Risk of hospitalization for diabetic macrovascular complications and in-hospital mortality with irregular physician visits using propensity score matching. J Diabetes Invest. 2014;5(4):428–34.

- Whitston M, Chung S, Henderson J, Young B. What can be learned about the impact of diabetes on hospital admissions from routinely recorded data? Diabet Med. 2012;19:1199–205.
- Hadadi A, Ghiasi HO, Hajiabdolbaghi M, Zandekarimi M, Hamidian R. Diabetic Foot: Infections and Outcomes in Iranian Admitted Patients. Jundishapur J Microbiol. 2014;7(7):e11680.
- www.ju.edu.et/q=jimma-university-specialized-hospital-jush accessed on January 10, 2015.
- 37. Tsehay T. Assessment of Antidiabetic Medication Adherence and Glycemic Control in Ambulatory Patients with Type 2 Diabetes at Tikur Anbessa Specialized Hospital, Addis Ababa, Ethiopia, Msc thesis, Addis Ababa University. 2014.
- Akbar D, A-gamdi A. common causes of admission in diabeics. Saudi Medical Journal. 2000;21(6):539–42.
- Taylor CG, Krimholtz M, Belgrave KC, Hambleton I, George CN, Rayman G. The extensive inpatient burden of diabetes and diabetes- related foot disease in Barbados. Clin Med. 2014;14(4):367–70.
- 40. Moghissi ES, Korytkowski MT. Dinardo M, Einhorn D, Hellman R, Hirch IB, et al. American Association of Clinical Endocrinologists and American Diabetes association Consensus Statement on Inpatient Glycemic Control. Diabetes Care. 2009;32(6):1119–31.
- Seaquist ER, Anderson J, Childs B, Cyrer P, Dagogo-Jack S, Fish L, Heller SR, et al. Hypoglycemia and Diabetes: A Report of a Workgroup of the American Diabetes Association and The Endocrine Society. Diabetes Care. 2013;36:1384–95.
- 42. Sako A, Yasunaga H, Matsui H, Fushimi K, Hamasaki H, Katsuyama H, et al. Hospitalization for Hypoglycemia in Japanese Diabetic Patients: A Retrospective Study Using a National Inpatient Database, 2008-2012. Medicine.2015;94(25):e1029
- 43. Nirantharakumar K, Marshall T, Kennedy A, Narendran P, Hemming K, Coleman JJ. Hypoglycaemia is associated with increased length of stay and mortality in people with diabetes who are hospitalized. Diabet Med. 2012;29(12):e445–8.
- 44. Unadike BC, Essien I, Essien O, Akpan NA, Peters EJ, Ekott EJ. Indications for and outcoem of diabetic admissions at the university of Uyo teaching hospital, Uyo. Ibom Med J. 2013;6(1):16–22.

- 45. Kitabchi AE, Umpierrez GE, Miles JM, Fisher JN. Hyperglycemic Crises in Adult Patients With Diabetes. Diabetes Care. 2009;32(7):1335–43.
- Ahmad NS, Ramli A, Islahudin F, Paraidathathu T. Medication adherence in patients with type 2 diabetes mellitus treated at primary health clinics in Malaysia. Patient Prefer Adherence. 2013;7:525–30.
- 47. Cheng J, Zhang W, Zhang X. Han F, Li X, He X, et al. Effect of Angiotensin-Converting Enzyme Inhibitors and Angiotensin II Receptor Blockers on All-Cause Mortality, Cardiovascular Deaths, and Cardiovascular Events in Patients With Diabetes Mellitus: A Meta-analysis. JAMA Intern Med. 2014;174(5):773–85.
- 48. Hao G, Wang Z, Guo R, Chen Z, Wang X, Zhang L, et al. Effects of ACEI / ARB in hypertensive patients with type 2 diabetes mellitus: a meta-analysis of randomized controlled studies. BMC Cardiovasc Dis. 2014;14(148).
- 49. Stone NJ, Robinson JG, Lichtenstein AH, Merz CNB, Conrad B, Eckel RH, et al. 2013 ACC/AHA Guideline on the Treatment of Blood Cholesterol to Reduce Atherosclerotic Cardiovascular Risk in Adults A Report of the American College of Cardiology/American Heart Association Task Force on Practice Guidelines. Circulation. 2014;129(S1-S45).

Annexes

I. Data collection tool

	Section 1: Sociodemographic characteristics of patient							
1.	Sex	Male	Female					
2.	Age (years)	!						
3.	Residence	Rural	Urban					
4.	Marital status	Single	Married	Divor				
5.	Educational background	Illiterate Read and write	Primary	Second		oove		
6.	Occupation	only Farmer Government	Merchant Daily laborer	House wife				
			Student	Other(s	specify)			
7.	Monthly Income (birr)		·					
		Section 2: Patier	nt knowledge and prac	tice				
8.	Do you know ab complications?		Yes	No	NA			
9.	9. If your answer for Q8 is 'Yes' which complication do know? (More than one option is possible) Kidney disease CV disease Other Stroke Tingling/numbness Retinopathy Foot ulcer							
	Medication adherence (for previously known diabetic patients): MMAPS							
	Yes No							
10	. Do you sometim	es forget to take your dial	betes medication (s)?					

	eks, was there any da	y when you did not take your d	iabetes					
medication? 12. Have you ever stopped taking your medications or decreased the dose without								
-		felt worse when you took them?						
		you sometimes forget to take y						
medications?	,	, , , , , , , , , , , , , , , , , , , ,						
14. Did you take your	diabetes medication	yesterday?						
5 5	ur diabetes is control	led, do you sometimes stop taki	ing your					
medications?								
		y following your diabetes treatment						
	•	member taking all your diabetes	S					
medications? Nev	ver/ Almost never / So	ometimes/ Frequently/ Always						
Section 3: hospital	admission and trea	atment outcome						
			1					
18. Admission date		Card No:	Ward:					
19. Types of	Type1	Type 2						
diabetes								
20. Duration of DM in years	Newly diagnos	ed Known diabetes (wr	the the duration)					
21. Regular follow	Yes	No	NA					
up at diabetic								
clinic?								
22. If yes for Q 21 ho		Every 2 months	6 Other					
frequent you atter	nd							
follow up?	<u> </u>	Every three mo	onths					
23. Blood glucose at	admission							
24. Prior history of ac	Imission Ye	s No						
25. If 'Yes' for Q24 h	now many times?							
26. Diagnosis/assessm	nent of current							
admission								
27. Reason for	DKA	Foot ulcer	Infection					
admission								
(current admission)	Hypogycemia	HHS	CVD					
	Nephropathy	PAD	Other					
28. Antidiabetic			- 0 uitri					
28. Antidiabetic medication	No medication	n Metformin	Other					
before admission	insulin	Glibenclamide						

29. Non Antidia	abetic [No n	nedication		torvastatin		HCTZ	
medication before admi	ission	Lova	istatin		spirin		–] Amloo	dipine
	ŀ				-			
			vastatin		alapril		Other_	
30. Did the pati medication		7es]No				
31. If the answer for Q 30 is 'Yes' which medications and since when?								
32. Comorbidities None (more than one			C	AD		Obesit	у	
option possible)		hypertension			perlipidemia] PAD	
possiere)		CKD			roke		Other_	
33. Presence of diabetic		None			ephropathy		Neuro	pathy
complicatio	ns	Retino	opathy	Fo	ot ulcer		Other_	
34. Discharge d	late			Length of h	ospital stay	·		
35. Treatment			arge with	Referr	al		Self di	scharge
outcome		improv	ement		Death			
36. Discharge b	olood gl	ucose				•		
37. If died, dat	e of dea	ath						
		Section 4	4: Medicati	ion prescribe	d after admis	sion		
38. Medication	Dos	age regime	en		Start or regim			tinuation
					modification	date	date (if	any)
Section 5: Laboratory data and vital signs								
39. Peritent labDate	oratory	results						

Blood glucose						
	Temp					
Vital	BP					
signs	RR					
	PR					
	WBC					
	WBC differential					
	RBC					
	Hgb					
CBC	MCV					
CDC	МСН					
	MCHC					
	PLT					
	C					
RFT	Scr					
	BUN AST					
	ALT					
LFT	Bilirubin					
U/A						
	ТС					
Linid	TG					
Lipid panel	LDL					
r	HDL					
Other diagnostic procedure			1	1	1	1

II. Patient information sheet

Name of investigators: Adane Teshome, Tesfahun Chanie, Dr. Esayas Kebede

Name of study area: JUSH

Research budget covered by: Jimma University

Research objective: To assess reasons for hospitalization of adult diabetic patients and their treatment outcome at medical and surgical wards of JUSH.

Study procedure: The data collectors will interview patients using questionnaire after obtaining consent from the patient. Other relevant data will be extracted from patient's chart.

Risks: this study will not impose any risk on participants except the time you will spend for interview.

Participant's right: The patient has a full right to stop the interview at any time and not to allow review of his/her chart, or to skip any question that he/she does not want to answer.

Benefits: The study is beneficial for patient's quality service delivery for future encounters and on spot intervention during data collection.

Incentives: Patient will not be provided any specific incentive for taking part in the research other than acknowledgment.

Confidentiality: The study result will not include patient's name, address and any personal details that may leads to identification of patient.

Agreement: Patients are expected to be fully voluntary to participate in the study.

Contact: if you want any detail information and encounter inconveniences about the study you can contact with:

Adane Teshome. Cell Phone: +251921465244 or email address: adanet2011@gmail.com

III. Patient informed consent

My name is Adane Teshome. I am doing my thesis for partial fulfillment of master degree for Clinical pharmacy on "Reasons for hospitalization, treatment outcome and predictors in adult diabetic patients JUSH." This study is aimed to identify common causes of hospital admission of diabetic patients and treatment outcomes and predictors of hospitalization and treatment. The study will provide data that will strength treatment and improve quality of diabetic patient so that hospitalization will be minimize in the future. The result of the study will helps individual patients as well as the health care providers to identify avoidable risk factors for hospitalization and factors that might influence treatment outcome which in turn helps to minimize hospitalization of other diabetic patients and future readmission of the same patient.

To achieve all these research objectives your cooperation and involvement is crucial. The information you provide will not affect the service you get from the institution; the confidentiality of your information will be kept securely and only used for this research purpose. Your name, address and personal detail that leads to personal identification will not be included in the data collection process. You have the right not to participate in this study, not to allow review of your medical record, to skip any question you are not interested to answer and withdraw from the research at any time.

Knowing the objective of the study and the data collection process, I am happy and acknowledge your voluntariness to be part of this research.

I understand and agreed to participate in the study

Name_____ Signature_____

Thank you for your cooperation!

	Kutaa 2: Haala hawwasuuma							
1.	Saala		Dh	niira			Dhalaa	
2.	Umurii (wagg	gaa dhaan)						
3.	Bakka jireeny	yaa	Baadi	ууаа			Magaalaa	1
4.	Haala gaa'elaa	Kan hinfudh hinherumin		Kanfud	he/heerum	tee		an gargar bahan Kan irra duee
5.	Haala barnootaa [Kan hin bara dubbisu fi bar kan dandeessu	Sa Sa	Sadarka 1faa			adarkaa 2faa llejii fii isaanol	
6.	Haala hojii	Kotee bulaa	daldalaa dafqan bulaa				laadha manaa n biro	
7.	Galii baatii	Hojii dhuunfaa			rataa			
			kutaa 2: ha	aala dhu	ıkkubicha	a		
8.	Sababa dhukkubsicha rakkina dhufu beektuu?				lakki			
	Yo deebiin ga 8'eyyen' tahe rakkinota kana kessa kam bel (tokko ol filac ni dandehama	a dhibe ctuu? dhibbaa dh chun dhufu) dhibe 	cuba kalee ee sammuu iigaatin kan e ijaan wal	qa	Dhibee niibbaa dhi Hadoocl namotaa (r nrkaa)	huu] Madauu millaa] Kan biroo
10		ra dhiiga kessanii h baba akka tahan be			eyyen] lakki

IV. Data collection tool Afan oromo version

Haala fudhana qoricha: MMAPS							
11. Qoricha dhibee sukkaara keessan fudhachuu irranfattanii beektuu?	Eyyen	Lakki					
12. Torban laman darbanitti guyyaa itti qoricha kee fudhachuu dhiiste jiraa?	Eyyen	Lakki					
13. Qoricha kee fudhachuu dhiistee beektaa yookaan hanga fudhachuu qabdu gadi fudhattee beektaa osoo ogeessi fayyaa yeroo jalqabaaf sitti hin himin, yeroo haalli fayyummaa keetii gad bu'aa deemu ?	Eyyen	Lakki					
14. Yeroo karaa deemtu ykn manaa baaatu, Al tokko tokko qoricha kee fudhachuu ni dhiistaa?	Eyyen	Lakki					
15. Kaleessa qoricha dhukkuba sukkaaraa fudhattee jirtaa?	Eyyen	Lakki					
16. Yeroo dhukkubni sukkkaara kee sitti foyya'u, al tokko tokko qoricha kee fudhachuu ni dhiistaa?	Eyyen	Lakki					
17. Yeroo haala sirriin qoricha kee fudhattu, sitti toluu dhiisee beekaa?	Eyyen	Lakki					
18. Qoricha kee fudhachuu yaadachuu irratti rakkinni yeroo akkamin si mudateee beeka? Hin beeku/ haalan hin beeku/ altokko tokko/ darbee darbee/ yeroo hundaa?	Eyyen	Lakki					

V. Patient information sheet Afan Oromo version

Odeeffannoo hirmaataa

Maqaa qorattootaa: Adaana Tashooma, Tasfahun Caanee fi Isaayaas kabada

Bakka qorannoo: Hospitaala Ispeshalayizdii yuniverssitii Jimmaa

Baasii qorannoo kan haguugu: Yuniversiitii Jimmaa

Kaayyoo qorannoo: haalota dhukubsattoni dhibee sukkara hospitala speshalizii yuniversittii jimmaa ittin galaniti buna' tajaijijja fayya issani qorachudha.

Fayyidaa qorannoo: Qorannoon kun haalota, baayyinaa fi murteessitoota rakkina itti fayyadamiinsa qoricha, dogoggora fayyadamiinsa qorichaa fi akkasumas ta'iiwwan qorichaa hin barbaadamneen wal qabatanii fi dhukkubsattoota ciisanii yaalaman irratti mul'atan qorachuun fulduratti faarmaasistoonni rakkinoota heeraman kunneen adda baasuun furmaata itti kennuuni fi ittisuun gahee tajaajila kilinikaal faarmaasii haara ta'e akka deeggaran gargaara.

Haala adeemsa qorannoo: Odeeffannoon tokkon tokkoon dhukkubsataraa gaaffiilee qorannoo fi guccawwan qophaa'aniin saassabbameen booda fedhiin dhukkubsataan qorichaarra qabu akka eegame baruuf gargaara. Kana jechuunis qorichi hundi sirrin akka ajajame, qorichi hundarra hojjetuu fi ta'ii hin barbaadamne xiqqaa akkasumas dhukkubsatichi fudhachuu barbaaduu fi fudhachuu danda'u fa'a. rakkinni fi dogoggorri itti fayyadamiinsa qorichaa adda bahanis furmaanni itti kennama.

Rakkoo dhukkubsataarra gahu: Qorannicharratti rakkoon dhukkubsataa kamirrayyuu hin gahu.

Mirga hirmaataa: Mirgi hirmaachuu yookin dhiisuu fi yeroo barbaadan addaan kutuu hirmaatichaa eegamaadha.

Fayyidaa: Qorannichi fulduratti: Tajaajila qulqullina qabu dhukkubsataaf kennuuf gargaara.

Kanfaltii: Dhukkubsatichi galataan ala hirmaachuudhaaf kanfaltii addaa hin argatu

Icciitii: Maqaa fi teessoon dhukkubsatichaa hin caqafamu.

Waliigaltee: Dhukkubsatichi walii galtee guutuu godha jedhamee yaadama.

Gaaffii fi yaadaaf: Waan isinitti hin tolle yookin gaafattan kamiifuu namni dubbisuu qabdan:

Adaana Tashooma , Lakk. Mob: 0921465244 yookiin Imeelii adanet2011@gmail.com

VI. Informed consent Afan Oromo Version

Guca walii galtee himataa

Maqaan koo Adaanee Tashooma jedhama. Ani yeroo ammaa barumsa di grii lammaffaa gosa barnoota kiliinicaal faarmaasiitiin hospitaala spishaallii tiin yunveristii jimmaa kessatti barachaa kanan jiru yemmuun ta'uu barumsa koo kana xumuruudhaaf waraqaa qorannoo mata dure qorannoo haala dhukkubsatootni dhibee shukkaaraa hospitaala ittiin galanii fi bu'aa tajaajila fayyaa irraa agatan ilaalchisee qorannoo geggeessee jira.

Kaayyoon qorannoo kanaas sababoota beekamoo dhibee shukkaaraaf saaxilanii fi dhukkubsattootni hospitaala ittiin galan akkasumas tajaajila fayyaa irraa bu'aa argamu fooyyessuuf yaadottan gargaaran sassaabuu fidha. Gama birootiin ammo fuulduratti tajaajila kennamu cimsuuf dabalataanis jirenya dhukkubsattootaa dhibee kanaa foyyessudhaan hospitaala ittiin galan hir'isuuf gargaara.

Kaayyoon qorannoo kanaas sababoota beekamoo dhibee sukkaaraaf saaxilaniifi dhukkubsattootni hospitaala ittiin galaan akkasumas tajaajila fayyaa irraa bu'aa arguu fooyyessuuf yaadoftan gargaaran sassaabuufidha

Kaayyoon qorannoo kanaa galmaan ga'uudhaaf deeggarsiifi hirmaannaan dhibamtoota murteesaa ta'uu isaa hubattanii yaada keessan soda tokko malee bilisaan akka ibsitan gafachaa soda tokko malee bilisaan akka ibsitan gaafachaa yaadni dhukkubsatooni kennan kam iyyule ieitii dhaan kan qabammu fi qorannoo kanaaf qofa kan oolu ta'uu isaa hubachiisaa dhukkubsatotni jajaajila hospitaala irraa argacha jiran kan hin hanbisne ta'u qorannoo nkana irratti hirmaachuufiis ta'ee dhiisuf mirga guutuu qabadan.

Qoranno kana irraatti hirmachuu akkan barbaadu mallatto kiyyan mirkaneesseera

Maqaa hirmataa ______ Mallattoo _____

VII. Patient information sheet Amharic version

<u>ስተሳፊዎች መረጃ ቅፅ</u>

ተመራጣሪዎች፡ አዳነ ተሾመ ፣ተስፋሁን ጫኔ ፣ዶክተር ኢሳያስ ከበደ

የጥናቱ ቦታ፡ ጅማ ዩንቨርሲቲ ስፔሻሳይድ ሆስፒታል

የጥናቱን ወጪ የሚሸፍነው ድርጅት፡ ጅማ ዩንቨርሲቲ

የጥናቱ አሳማ፡ የስካር ህሙማን ሆስፒታል የሚገቡበትን ምክንያት እና የህክምና ውጤታቸውን ለማጥናት

የጥናቱ ሂደት፡ ከታካሚዎች ሙሉ ፍቃደኝነት ከተገኘ በኃላ መረأ ሰብሳቢው ተሳታፊዎችንቃለ መጠይቅ ይደረግላቸዋል ፡፡ እንዲሁም ሴሎች ጠቃሚ መረጃዎች ከታካሚዉ ¾መረĺ ቅን Ãስበሰባል ፡፡

ን ተሳታፊ መብት፡ ን ተሳታፊው በጥናቱ ያስመሳተፍ ና በፈለንው ሰዓት ከጥናቱ የመውጣት መብት የተጠበቀ ነው ፡፡

ዓቅጣ ዓቅም፡ ተሳታፊው በዚህ ጥናት በመሳተፉ የሚያገኘው ምንም ዓይነት ጥቅጣ ጥቅም ³ለም

የጥናቱ ጥቅም፡ የዚህ ጥናት ውጤት በተመሳሳይ ሁኔታ ሆስú ታል ለሚገቡ ህሙማን ጥራት ያለው የህክምና አገልግሎት ለመስጠት ይጠቅማል

ሚስጥራዊነት፡ ¾ርሶዎን ማንነት የሚገልፅ ማንኛውም መረጃ የጥናቱ ውጤት ላይ አይካተትም ፡፡

ስምምነት፡ በዚህ ጥናት ላይ የሚሳተፉት ታካሚዎች ሙሉ ፍቃደኛ መሆን አለባቸው

በጥናቱ ዙሪያ የበሰጠ መረጃ ቢያስፈልንዎ፡ በጥናቱ ዙሪያ የበሰጠ መረጃ ክፌስን የሚከተለውን ማስሰብ ማካ*ጋ*ገር ይችሳሉ ፡፡

አዳነ ተሾመ ስልክ ፡- 0921465244 ወይም የኢሜል አድራሻ adanet2011@gmail.com

VII. Patient informed consent Amharic version

<u>የስምምነት ሰነድ</u>

ሙት ¾ስ መÖ¾ ተሳታፊዎች፦

ስሜ አዳነ ተሾመ ይበላል ። የሁለተኛ ድግሪ የመመረቂያ ጥናቴን በጅማ ዩንቨርሲቲ ስክ ሻላÃ ਂ ት ሆስú ታል የስካር ህሙማን ሆስፒታል የሚገቡበትን ምክንያት እና የሕክምና ዉÖ₃ታቸውን በማጥናት ላይ እÑኛስሁ ። የዚህ ጥናት ውጤት የሕክም አንልግሎትን በማጠናከር የስካር ህሙማንን የኮሮ ሁኔታ በማሻሻል ሆስú ታል መግባትን ይቀንሳል ። በተጨማሪም የጥናቱ ውጤት ለእያንዳንዱ የስካር ህሙማን እና የጤና አንልግሎት ለሚሰጡ ተቋማት ሲወንዱ ስለሚችሉ ሆስፒታል የመግባት አጋላጭ ሁኔታዎች ላይ ጠቃሚ መረጃ Ãሥx ል ።

በመሆኑም ከላይ የተጠቀሱትን አላማዎች ለማሳካት የእርሰዎ ትብብር እና ተሳትፎ በ× ም አስፈላጊ ነው። እርሶዎ የሚሠጡት መረጃ ከተቋሙ የሚያገኙት የህክምና አንልግሎት ላይ ተፅዕኖ አያሳድርም የሚሠጡት መረጃ ሚስጥራዊነትም የተጠበቀ ነወ ። እንዲሁም የእርሶዎን ማንነት የሚገልፅ ማንኛውም መረጃ የጥናቱ ሒደት አካል አይደለም። ከዚህም ባሻገር ተሳታፊው በጥናቱ ያለመሳተፍ እና በፈለገው ሠአት ከጥናቱ ራሳቸው የማግለል መብት የተጠበቀ ነው ።

ይህን የጥናት ዓላማ ተረድተዉ ተሳታፊ ለመሆን ፍቃደኛ ስለሆኑ በቅድሚያ ምስ*ጋ*ናየን እÑአንስሁ ።

በጥናቱ ላይ ለመሳተፍ መስማማቴን በፊርማዬ አረጋግጣስሁ ።

ስም----- ሻርማ-----

ስስትብብሬዎ በድ*ጋሚ አ*መስግናስሁ

DECLARATION

This is to certify that the paper prepared by Adane Teshome, entitled: "Reasons for hospitalizations, treatment outcome and predictors in adult diabetic patients at Jimma University Specialized Hospital, Southwest Ethiopia" in partial fulfillment of the requirements for the degree of Master of Science in Clinical Pharmacy. I declare that this paper is original work and all sources of material used for this thesis and peoples involved are fully acknowledged.

Name: Adane Teshome

Signature	Date	
Approved by:		
1 st advisor's Name: Tesfahun Chanie		
Signature	Date	
2 nd advisor's Name: Dr. Esayas Kebede		
Signature	Date	